CSCUY 1976 PARTS CATALOG FOR FLIPPER-TYPE GAMES

Bally Manufacturing Corporation 2640 Belmont Avenue • Chicago, Illinois, 60618, U.S.A. TELEPHONE: (312) 267-6060/CABLE ADDRESS: BALFAN


Loose - Leaf - Punched - Supplement and Hand Inserter



In all Plastico-Bound books, pages may be added as needed by means of the exclusive Plastico hand inserter illustrated here. To remove page pull sheet upward at the upper left corner as illustrated.



Demonstrating that pages can be added from time to time as needed, in all Plastico-Bound books — after they have been distributed to the users.



This additional feature lends loose-leaf flexibility to permanent bindings and furnishes a further reason for Plastico preference.

IMPORTANT

Note that the 1976 Catalog is sub-divided into 10 sections with the first page of each section printed on heavy colored paper, tabbed for ready reference. A few moments spent in becoming familiar with the general contents of each section will greatly facilitate location of desired parts. The 10 sections, together with first page of each section, are listed below.

Coin Handling Components	4	Playfield Charts	. 124
Circuit Control Components	22	Playfield Components	156
Counters	110	Electronic Parts, Lamps, etc.	202
Anti-Tilt Components	116	Front Cabinet	206
Sound Components	120	Back Cabinet	214

TABLE OF CONTENTS

1, 2	List of Games	156-157	Playfield Parts
3	Lubrication Guide	158	Playfield Parts Index
4-6	Coin Handling Index	159, 160	Ball Ejector Assys.
7-14	Coin Switch & Rejector Mounting Assys.	161, 162	Ball Grabber Assy.
15-18	Alternator Units	163	Ball Return Kicker
19-21	International Coin Mechanism Data	164	Ball Shooter, Automatic
22-24	Circuit Control Index	165, 166	Ball Trough Assy.
25, 26	Switches	167-169	Bumper Assys., Thumper
27, 28	Switch Actuators	170	Bumper Assy., Mushroom
29, 30	Score Motor Assys.		Bumper Assy., Standard
31-42	Score Motor Cams and Switches		Target Assys.
43-48	Trip Relays	171, 172	Drop Target Assys.
49-92	"G" Type Relays	173, 174	Flasher Target Assy.
93-96	Match (00-90) Units	175-180	Flipper Units, related parts
97, 98	Continuous Stepping Units	181, 182	Flip Unit Assys.
99-102	Full Step Reset Stepping Units	183	Kickback Assys.
103-106	Single Step Reset Stepping Units	184-186	Post Assys., Disappearing
107,108	Flasher Unit	187-190	Rebound Switch Assys.
109	Spinner Unit, Race Unit		Slingshot Kicker & Coil Assys.
110	Counting Index	191, 192	Rollovers
111, 112	Score Counter Units, Car-Race Laps Counters		Rollover Button
113-115	Replay Counter Units	193, 194	Spinner Assys.
116-117	Anti-Tilt Components		ALSO SEE PAGE 109
118	Ball Tilt Assys., Plumb Bob, etc.	195, 196	Swivel Type Free Ball Gates
	Slam Switch Assy.		ALSO SEE PLAYFIELD CHARTS,
119	Tilt Switch Assys.		PAGE 124
120, 121	Sound Components	197, 198	3-Step Ball Escape Assy.
122	Chime Assy.	199-201	Miscellaneous Playfield Parts
123	Gong Assy., Horn Assy.,	202-205	Electronic Parts;
	Knocker Assy., Sounder Assy.		Fuses, Lamps, Lamp Sockets
124-155	Playfield Charts	206-213	Front Cabinet
		214-217	Back Cabinet

CAUTION!

Protect your investment.
Use only Genuine Bally Parts
to service Ballygames.



BALLY FLIPPER TYPE PINBALL GAMES

DATE

NUMBER IN PARENTHESIS INDICATES NUMBER OF PLAYERS (A) INDICATES ADD-A-BALL MODEL OF PRECEDING GAME

Listed Chronologically

NAME

NO.

Listed Alphabetically

NAME

NO. IN LIST AT LEFT

1	MOON-SHOT (1) February, 19 6 3	ACES HIGH (4)
2	CROSS COUNTRY (1) March, 1963	AIR ACES (4) 89
3	CUE-TEASE (2)July, 1963	ALLIGATOR: See GATOR
4	3-IN-LINE (4)July, 1963	AMIGO (4)83
5	HOOTENANNY (1)	BALLYHOO (4)
6	STAR-JET (2) December, 1963	BAND WAGON (4)
7	MONTE CARLO (1) February, 1964	BAZAAR (1)
8	BONGO (2) March, 1964 SKY DIVERS (1) April, 1964	BIG DAY (4)
9 10	MAD WORLD (2)	BIG SHOW (2)
11	GRAND TOUR (1)	BIG VALLEY (4) 57
12	HAPPY TOUR (1) (A)June, 1964	BLUE RIBBON (4)
13	2 IN 1 (2) July, 1964	BONGO (2) 8
14	BIG DAY (4) August, 1964	BON VOYAGE (1)
15	HARVEST (1) October, 1964	BOOMERANG (4)
16	HAYRIDE (1) (A)	BOW AND ARROW (4)
17	BUS STOP (2) December, 1964	BOWL-O (1)
18	BULLFIGHT (1) January, 1965	BULLFIGHT (1)
19	SHEBA (2) February, 1965 BAND WAGON (4)	BUS STOP (2)
20	MAGIC CIRCLE (1) June, 1965	CAMPUS QUEEN (4)
21	50/50 (2)July, 1965	CAPERSVILLE (4)
22 23	ACES HIGH (4)	CAPT. FANTASTIC (4)
24	DISCOTEK (2) September, 1965	CHAMP (4)
25	TRIO (1)	CIRCUS (2)
26	TRIO (1) (A)	COSMINT: See COSMOS
27	BLUE RIBBON (4) December, 1965	COSMOS (4)
28	WILD WHEELS (2) February, 1966	CROSS COUNTRY (1) 2
29	SIX STICKS (6)	CUE-TEASE (2) 3
30	GOLD RUSH (1) April, 1966	DELTA QUEEN (1)
31	GOLD RUSH (1) (A) April, 1966	DISCOTEK (2)
32	CAMPUS QUEEN (4) August, 1966	DIXIELAND (1)
33	LOOP THE LOOP (2) September, 1966	DOGIES (4)
34	LOOP THE LOOP (2) (A) September, 1966	EL TORO (1)
35	BAZAAR (1)	50/50 (2)
36	CAPERSVILLE (4) December, 1966	FIREBALL (4)
37 38	ROCKET III (1)	FIRECRACKER (4)
39	THE WIGGLER (4)	FLICKER (2)
40	SURFERS (1) December, 1967	FLIP FLOP (4)
41	DOGIES (4) January, 1968	FOUR MILLION B.C. (4)
42	DIXIELAND (1) April, 1968	4 QUEENS (1)
43	SAFARI (2) May, 19 6 8	GALAHAD (4)
44	ROCK MAKERS (4) August, 1968	GATOR (4)
45	MINI-ZAG (1) November , 1968	GOLD RUSH (1)
46	COSMOS (4) January, 1969	GOLD RUSH (1) (A)
47	OP-POP-POP (1)	GRAND TOUR (1)
48	GATOR (4)	HAPPY TOUR (1) (A)
49		HAY-RIDE (1) (A)
50 E1	JOUST (2)	HI-DEAL (1)
51 52	KING TUT (1) December, 1969	HI-LO ACE (1)
53	KING REX (1) (A) January, 1970	HOKUS POKUS
54	GALAHAD (2)January, 1970	HOO: See BALLYHOO
55	CAMELOT (4) February, 1970	HOOTENANNY (1) 5
56	BOWL-O (1) April, 1970	JOUST (2) 50
57	BIG VALLEY (4) May, 1970	KING REX (1) 53
58	ZIP-A-DOO (2) August, 1970	KING TUT (1)
59	TRAIL DRIVE (1) September, 1970	KNOCKOUT (2)
60	SEE-SAW (4)	LITTLE JOE (4)
61	4 QUEENS (1) December, 1970	LOOP THE LOOP (2)
62	VAMPIRE (2)	MAD WORLD (2)
63	SKYROCKET (2)	MAGIC CIRCLE (1)
64	ON FROUND 12/	

BALLY FLIPPER TYPE PINBALL GAMES

NUMBER IN PARENTHESIS INDICATES NUMBER OF PLAYERS (A) INDICATES ADD-A-BALL MODEL OF PRECEDING GAME

Listed Chronologically

Listed Alphabetically

65 FOUR MILLION B.C. (4) May, 1971 MARINER (4) 66 EXPRESSWAY (1) August, 1971 MINI-ZAG (1) 67 SEA RAY (2) September, 1971 MONTE CARLO (1) 68 MARINER (4) November, 1971 MONTE CARLO (4) 69 FIREBALL (4) February, 1972 MOON-SHOT (1) 70 EL TORO (1) April, 1972 NIP-IT (4) 71 LITTLE JOE (4) August, 1972 ODDS & EVENS (1) 72 SPACE TIME (4) September, 1972 OLD CHICAGO (4) 73 MONTE CARLO (4) March, 1973 ON BEAM (1) 74 ODDS & EVENS (1) March, 1973 OP-POP-POP (1) 75 TIME ZONE (2) May, 1973 ROCKET III (1) 76 NIP-IT (4) July, 1973 ROCK MAKERS (4) 77 HI-LO ACE (1) October, 1973 ROGO (4) 78 CIRCUS (4) November, 1973 SAFARI (2) 79 BIG SHOW (2) January, 1974 SEE-SAW (4)	NO.	10.	N
80 CHAMP (4) February, 1974 SEA RAY (2) 81 TWIN WIN (2). February, 1974 SHEBA (2) 82 SKY KINGS (1) April, 1974 SIX STICKS (6). 83 AMIGO (4) May, 1974 SKY DIVERS (1). 84 DELTA QUEEN (1) July, 1974 SKY KINGS (1) 85 ROGO (4) August, 1974 SKYROCKET (2). 86 BON VOYAGE (1) November, 1974 SPACE TIME (4). 87 BOOMERANG (4) December, 1974 STAR-JET (2) 88 FLICKER (2) January, 1975 SURFERS (1) 89 AIR ACES (4) February, 1975 THE WIGGLER (4). 90 KNOCKOUT (2) April, 1975 3-IN-LINE (4). 91 WIZARD (4) May, 1975 TIME ZONE (2). 92 HI-DEAL (1) October, 1975 TRAIL DRIVE (1). 93 BOW AND ARROW (4) November, 1975 TRIO (1). 94 FLIP FLOP (4). January, 1976 TRIO (1) (A). 95 HOKUS POKUS (2) March, 1976 TWIN WIN (2). 96 OLD CHICAGO (4) April, 1976 VAMPIRE (2). 97 CAPT. FANTASTIC (4) June, 1976 VAMPIRE (2). WILD WHEELS (2).	65 FOUR MILLIO 66 EXPRESSWAY 67 SEA RAY (2). 68 MARINER (4) 69 FIREBALL (4) 70 EL TORO (1) 71 LITTLE JOE (72 SPACE TIME (7) 73 MONTE CARL 74 ODDS & EVER 75 TIME ZONE (1) 76 NIP-IT (4) 77 HI-LO ACE (1) 78 CIRCUS (4) 79 BIG SHOW (2) 80 CHAMP (4) 81 TWIN WIN (2) 82 SKY KINGS (1) 83 AMIGO (4) 84 DELTA QUEE 85 ROGO (4) 86 BON VOYAGI 87 BOOMERANG 88 FLICKER (2) 89 AIR ACES (4) 90 KNOCKOUT (1) 91 WIZARD (4) 92 HI-DEAL (1) 93 BOW AND AR 94 FLIP FLOP (4) 95 HOKUS POKU 96 OLD CHICAG	556677 5889 7778 7789 3314 3333 3345 337 338 339 339 339 339 339 339 339 339 339	66666777777777777777777777777777777777
WIGGLER: See THE WIGGLER WIZARD (4)			

LUBRICATION GUIDE

For proper maintenance of Bally game, all moving parts of all units, excepting as noted below, should be lubricated with the light MBI Instrument Grease supplied with games and available through Bally Distributors or the Bally Service Department.

CONTACT PLATES

Contact Plates, either rivet type or printed circuit type, should be lubricated with a very light application of LB550X Oil, which is also available through Bally Distributors or Service Department.

CAUTION

Use of other type lubricant than LB550X Oil on Contact Plates may cause failure in circuitry.

MOTOR GEARS: MOTOR ROTOR BEARINGS

Enclosed motor gears and bearings are factory lubricated, need no further maintenance.

PLUNGERS, SOLENOID

Do not lubricate Solenoid Plungers.

A scheduled and thorough maintenance program will repay many times the cost in trouble-free operation and minimum wear of parts.

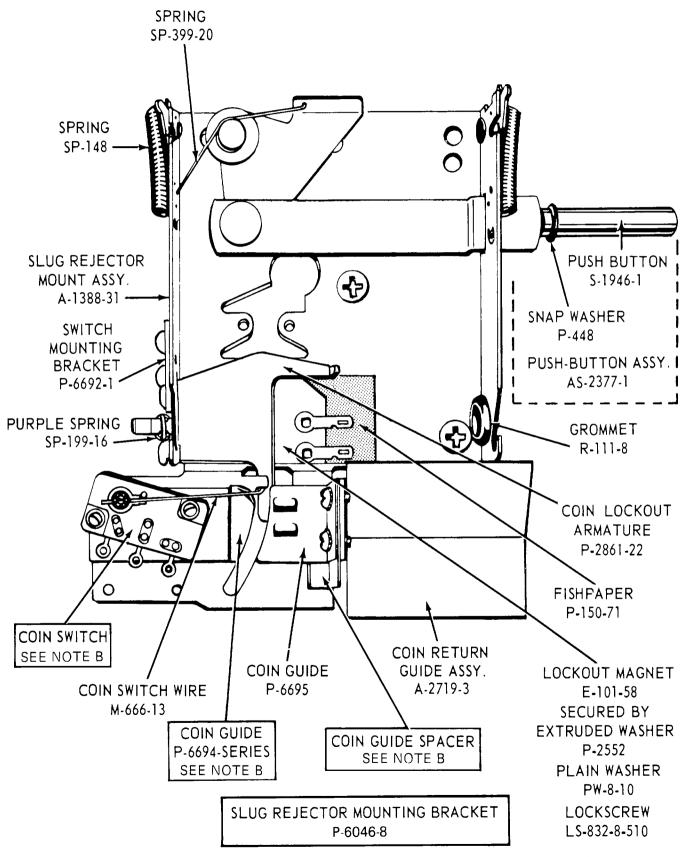
COIN HANDLING COMPONENTS

INDEX TO COIN HANDLING COMPONENTS

Alternator Units	15-18
Coin-Mechanism Data, International	19-21
Coin Switch & Rejector Mounting Assys	7-14
Door, Front, New	11-14
International Coin-Mechanism Data	19-21
New Front Door	11-14
Rejector Mounting Assys Coin Switch &	7-14

COIN-SWITCH & REJECTOR MOUNTING ASSY.

AS-277-137 SEE NOTES A, B



NOTE A

Coin-Switch & Rejector Mounting Assy. AS-277-137, illustrated on page 7, was used only with

Single Coin Chute.

EXPRESSWAY, SEA RAY, MARINER

Other Coin Switch & Rejector Mounting Assys. are detailed in NOTE A, page 10.

NOTE B

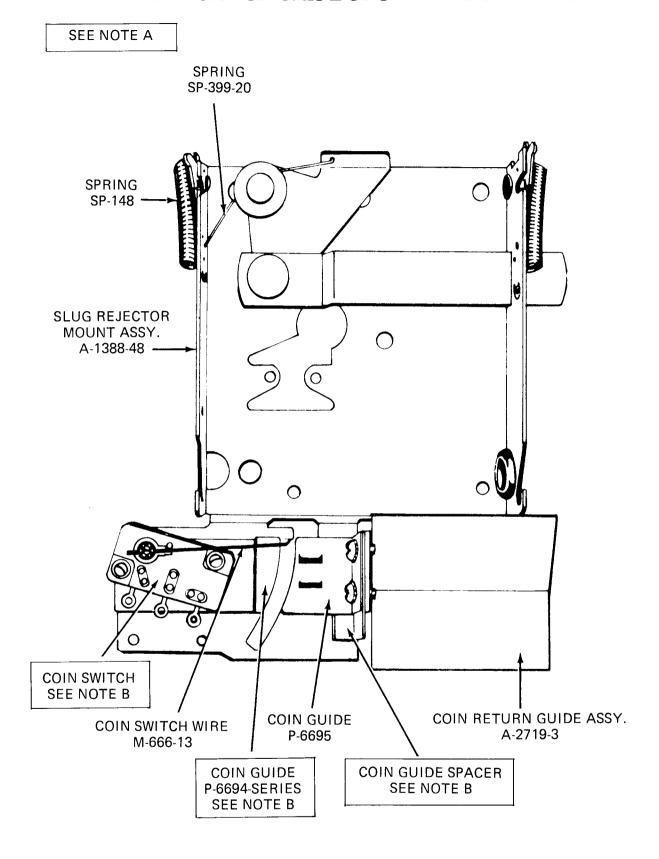
To determine correct part number, refer to International Coin-Mechanism Data, commencing on page 19.

FASTENERS

Order nuts, screws, washers and other fasteners by name or description with reference to

- (A) AS-277-137,
- (B) Part fastener secures.

COIN-SWITCH & REJECTOR MOUNTING ASSY.



NOTE B

To determine correct part number, see International Coin-Mechanism Data commencing on page 19

FASTENERS

Order nuts, screws, washers and other fasteners by name or description with reference to

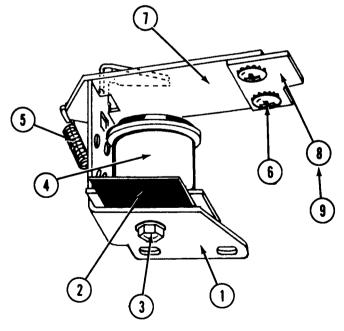
- (A) AS-277-135,
- (B) Part fastener secures.

FIREBALL, later games*

See pages 11-14

LATCH MAGNET ASSY. AS-2517-2

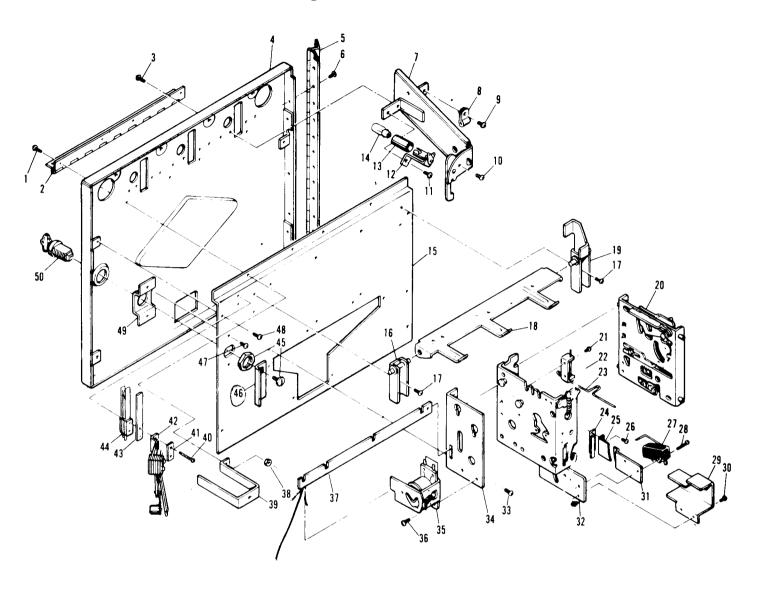
USED WITH COIN SWITCH & REJECTOR MOUNTING ASSY. AS-277-135



① Magnet Frame	P-7225-3
② Fishpaper Insulator	P-150-100
③ Screw, Hexagon Head, Brass	No. 8-32x3/8 in.
With External Tooth Lockwash	er
(4) Coil	FC-33-2600
⑤ Spring	SP-100-276
6 Lockscrew (2 used)	LS-832-3-511
7 Armature (Latch)	. → P-7207-3
Armature Plate	P-7326
Dock-out Strip (NOT SHOWN).	P-7327
LOCK-OUT STRIP,	
WHICH ENGAGES ARMATURE	PLATE,
IS NOT INCLUDED	
IN LATCH MAGNET ASSY. AS-	2517-2

*See chronological list of games, page 1.

NEW IMPROVED FRONT DOOR FIREBALL and later games*



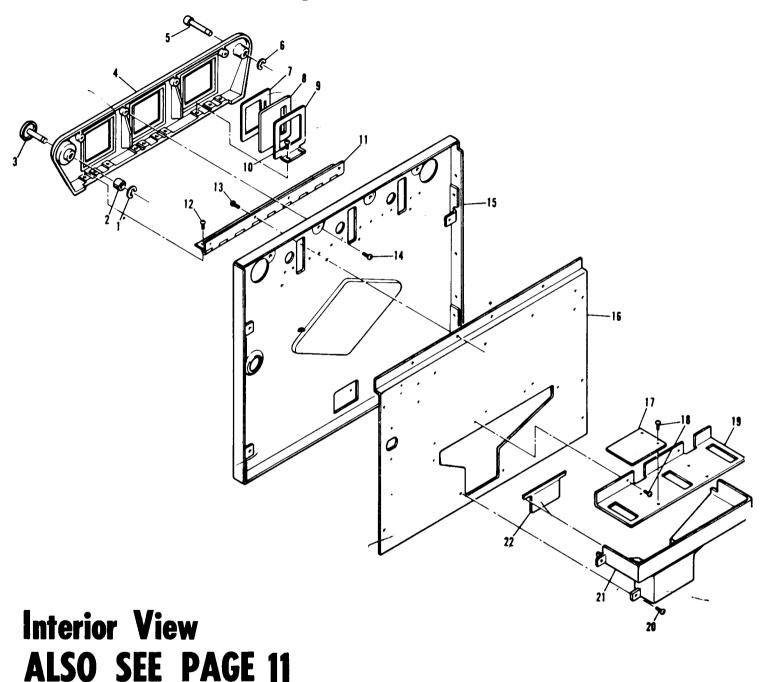
Interior View ALSO SEE PAGE 13

*See chronological list of games, page 1.

←INDEX TO ILLUSTRATION, PAGE 11

1	Screw (Switch Guard)	LS-832-511	ITE	MS 22-25 ARE PART OF	
2	Hinge Assy. (Coin Drop)			Coin Switch-Rejector Mount Assy AS	S-277-138
	PART OF COIN DROP ASSY.		31	Coin Guide	
	SINGLE CHUTE GAMES	AS-2601-1		Mounted under Coin Switch P4	6694-SERIES
	Coin Drop Casting	C-828		See International Coin Mechanism Data,	
	Coin Drop Window			commencing on page 19	
	See International Coin Mechanism Data,		25	Constant with all coins P-	6695
	commencing page 19		24	Coin Guide Spacer	
	Coin Drop Cover Plate	P-582	27	Coin Switch & Wire Assy.	
	Coin Entry Plate		23	Lockout Wire	
	See International Coin Mechanism Data,			For variable numbers, items 24, 27, 23, above,	
	commencing on page 19			See International Coin Mechanism Data,	
2	Hinge Assy	A-254-111		commencing on page 19	
	Reject Button		22	Lockout Wire Bracket P-6	6620 40
	Replay Button Assy		32	Rejector Mount Assy	
	Retaining Ring (2)			Screw (2) LS	
	Rubber Strip (2)			Screw (2) LS	CDD 000000-1 (00
	Screw (10)			Screw (2)	CCD 00440 1117
	Spacer, Button			Spring, Extension	
	Window & Plate Bracket		26	Screw (2) LS	
	DOUBLE CHUTE GAMES		27	Coin Switch & Wire Assy.	5-540-4-511
	TRIPLE CHUTE GAMES			Listed above under	
	Above 2 Assys. same as AS-2601-1, above.	A0-200 I-0		Coin Switch-Rejector Mount Assy.	
	with variations in quantity		28	Screw (2) MS	C E 40 12 110
	of several components.		29	Switch Cover P-6	
3	Screw (Coin Slide)	I C 022 / E11	30	Screw (2) LS	257-1
	Front Door	L3-032-4-311	31	Coin Guide	5-54U-3-11U
7	(Door Only)	A 2444	32	Rejector Mount Assy	
5	· · · · · · · · · · · · · · · · · · ·		32	•	1388-48
6	Hinge Assy. (Door)			Items 31, 32, listed above under	
7		WIS-832-4-610	33	Coin Switch Rejector Mount Assy.	
,	Coin Slide Assy.		33	Screw, Parker Kalon,	
	Assy, with slot to receive "ear"		24	Swage Form (6)	o. 8-32 x 1/4 in.
	in opposite Assy	A-3051-11	34	Rejector Mounting Bracket	7713
	Assy. with "ear"		(35)	Latch Magnet Assy	5-2517-4
	to insert in A-3051-11	A-3/16-SERIES		Similar to illustration, page 10, with	
	See International Coin Mechanism Data,			Armature	
	commencing on page 19			Coil FC	-33-2600
8	Clip			Insulator P-1	150-124
	1/8 in. inside dimension			Magnet Frame	7225-3
	3/16 in. inside dimension			Screw LS	OC-00832-2006
_	1/4 in. inside dimension			Spring, Extension	-100-294
9	Screw (6)	LS-832-4-511	36	Screw, Parker Kalon,	
10	Screw (lockdown)	LS-632-4-511	07	Swage Form No	o. 8-32 x 1/4 in.
11	Screw (Lange Carles)	100004544	37	Lockout Strip P-7	7327-1
10	(Lamp Socket)		28	Nut	832-1111
13	Lamp Socket		39	Switch Guard P-7	7716
14	Insulator		40	Screw,	
15	Back Plate			Thread Cutting No	
			41		137-5
10	Pivot Bracket Assy		42	Anti-Tilt Switching	
	Bracket			See page 116	
	Pin		43		126-155
47	Retaining Ring (2)	P-2891-5	45	Lock Hardware (Supplied with item 50)	
17	Screw, Parker Kalon,				1005-1
10	Swage Form (4)		47	Screw, Parker Kalon,	
18	Rejector Arm			Swage Form (2)	
19	Reject Lever & Pivot Assy			Screw (4) LS	-832-4-511
	Bracket		49	Lock Spacer	264-86
	Pin			Lock (with 2 keys)	181-22)
	Reject Lever Assy			TENERS	
	Retaining Ring (2)	P-2892-5	/ Orde	er nuts, screws, washers, not listed	
20	Slug Rejector			ame or description	
	See International Coin Mechanism Data		with	reference to part fastener secures	
	commencing on page 19		١.,		
21	Screw	LS-832-3-511	101		
		((🐼)		
		·	_ /		

NEW IMPROVED FRONT DOOR FIREBALL and later games*



*See chronological list of games, page 1.

--- INDEX TO ILLUSTRATION, PAGE 13

1 2 . 3	Retaining Ring P-2891- Spacer S-231-7' Replay Button Assy A-1729-	91	
<u>4</u> 0 5 46	Coin Drop Casting	2 '/	C-828
(2) C	Coin Drop Cover Plate		P-7601
(2) (8 :	See International Coin-Mechanism Data, commencing on page 19 Coin Drop Window	2)	C-826 50
/ /	See International Coin-Mechanism Data, commencing on page 19	2)	1' 2496
(2) (9° (10	Window & Plate Bracket (P-7496) Screw LS-832-	4-511	A-3444
, 41 -12 -13	Hinge Assy. (Coin Drop) A-254-1 Screw (3) LS-832- Screw, Parker Kalon,	4	13.2815
-14	Screw (4) LS-832-		C-827
(15) (6) •17	Front Door (Door only) A-3444 Back Plate P-7892 Coin Slot Cover P-6888-	'	P-7493
4°18		2 x ¼ in.	
- 19 □ 20	Coin Return Cover Plate P-7712 Screw, Parker Kalon, No. 8-3	2 x ¼ in.	
(21)	Coin Return Cup C-827 Coin Return Door P-7493.		

FASTENERS

Order nuts, screws, washers, not listed, by name or description with reference to part fastener secures.

ALTERNATOR UNITS SPRING PLATE 2 COINS PER PLAY P-137-12 **SWITCH** ASW-M-100-1 ROCKER ASSY. PLUNGER* A -1616-1 S-496-160* MALE CONNECTOR E-140-1 HOLD PAWL P-4491 HAIRPIN M-254-1 E-136-17 **SPRING** SP-385 COIL CD-29-1600 **ROLL PIN*** P-1637-43* DRIVE PAWL* C-435-1* CORE PLUG ASSY. A-613-92 RATCHET C-434-2 **SPRING** SP-100-121 HAIRPÍN M - 254BASE PLATE ASSY. STOP PLATE A-2214-16 ON OPPOSITE SIDE OF ASSY. P-5222-1

SCREWS, WASHERS

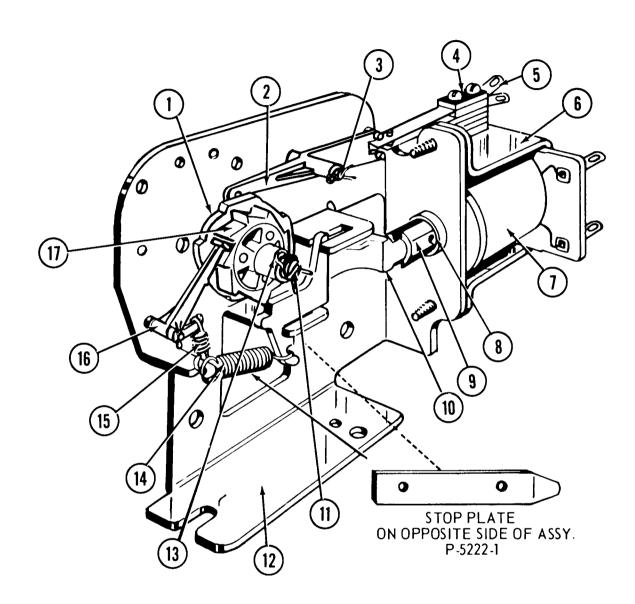
Screws and washers should be ordered by name or description with reference to (a) name of game, (b) Alternator, (c) part which fastener secures.

^{*}Starred components constitute Drive Pawl Assy. AS-2293-2 and may be purchased separately or as complete Assy. AS-2293-2.

ALTERNATOR UNITS 2 COINS PER PLAY

SKYROCKET through* EL TORO	AS-1900-123
As illustrated, page 15	
LITTLE JOE, through* OLD CHICAGO.	AS-1900-146
Same as AS-1900-147,	
described on page 18, except	
Ratchet	C-704-2
Spring, Extension	
(ITEM 15)	SP-100-80
CAPT. FANTASTIC	AS-1900-185
Same as AS-1900-146, above, except	
Drive Pawl Assy	AS-2293-5
Drive Pawl	C-435-6
Plunger	S-496-160
Roll Pin	P-1637-43
Washer (Disc)	P-801-35

ALTERNATOR UNITS 3 COINS PER PLAY



ALTERNATOR UNIT 3 COINS PER PLAY

ZIP-A-DOO through*** EL TORO As illustrated, page 17 with variations from AS-1900-147 noted in listing below. LITTLE JOE, later games*** As illustrated, page 17 with variations from AS-1900-147 noted in listing below	
ADDED TO AS-1900-147	
Connector, Female	
NOT VISIBLE AT POSITION 1 ARE: (a) Between Ratchet and Base Plate: Bushing	S-231-730
Washer, Plain In AS-1900-122 In AS-1900-147 Elastic Stop Nut	PW-6-12
② Rocker Arm	C-703-1
③ Hairpin Washer	M-254-1
4 Switch Plate (Spring)	P-137-13
(5) Switch	ASW-M-100-1
6 Coil Bracket Assy	A-613-95
⑦ Coil	CD-29-1600
8 Roll Pin*t	P-1637-43*†
9 Plunger In AS-1900-122	
10 Drive Pawl In AS-1900-122 In AS-1900-147	
(1) Shoulder Stud	S-2028
12 Base Plate Assy. In AS-1900-122	. A-2214-28

In AS-1900-147..... A-2214-31

(13)	Hairpin Washer	M-254
14)	Spring, Extension	SP-100-121
15)	Spring, Extension	SP-100-258
16	Hold Pawl	C-708
17	Ratchet	C-704-1

*Single-starred components constitute Drive Pawl Assy. AS-2293-6 and may be purchased separately or as complete Assy.

† Dagger-referenced components constitute Drive Pawl Assy. AS-2293-5 and may be purchased separately or as complete Assy.

***See chronological list of games, page 1

SCREWS, WASHERS

Order by name or description with reference to

- (a) Assy. No.,
- (b) Part which fastener secures,

INTERNATIONAL COIN-MECHANISM DATA

Listed alphabetically by nation

Parts listed in following pages are specialized to particular nations and coins in FIREBALL and later games*. Specialized coin-mechanism parts, MARINER and earlier games*, may be ordered by name or description with reference to nation, coin, name of game. Availability of earlier parts is not guaranteed. Other coin-mechanism parts appear on pages 7–20.

AUSTRALIA	
All items refer to 20c coin	
Coin Drop Window	C-826-18
Coin Entry Plate	P-7601-12
Coin Guide	P-6694-1
Also see item 25, page 12	
Coin Guide Spacer	NOT USED
Coin Slide Assy	A-3716-1
Also see item 7, page 12	
Coin Switch Assy	AS-2744
Coin Switch	E-108-86
Coin Switch Wire	M-666-13
Retaining Ring	P-3389-6
Coin Wire	M-1504-2
Slug Rejector	M-1400-44
AUSTRIA	
Coin Drop Window	
2 × 1S	C-826-41
1 x 5S	C-826-42
1 x 10S	C-826-43
Coin Entry Plate	
1S	P-7601-5
5S	P-7601-6
10S	P-7601-9
Coin Guide	
ANY ABOVE COIN	P-6694
Also see item 25, page 12	
Coin Guide Spacer	
1S	P-6431-1
5S	P-6431-3
,10S	P-6431-6
Coin Slide Assy.	
ANY ABOVE COIN	A-3716-1
Also see item 7, page 12	
Coin Switch Assy.	
ANY ABOVE COIN	AS-2744
Detailed under AUSTRALIA	
Coin Wire	
ANY ABOVE COIN	M-1504
Slug Rejector	
1S	M-1400-36
5S	M-1400-39
10S	M-1400-141
•	

ALICTOALIA

BELGIUM	
Coin Drop Window	
1 PLAY	
2 x 5 FR	C-826-89
1 PLAY	
10 FR	C-826-88
Coin Entry Plate	•
5 FR	P-7601-4
10 FR	P-7601-14
Coin Guide	. , , , , , , , , , , , , , , , , , , ,
EITHER ABOVE COIN	P-6694
Also see item 25, page 12	1-0094
Coin Guide Spacer	
•	D 6421 2
5 FR	P-6431-3
10 FR	P-6431-6
Coin Slide Assy.	. 07464
	A-3716-1
Also see item 7, page 12	
Coin Switch Assy.	
EITHER ABOVE COIN	AS-2744
Detailed under AUSTRALIA	
Coin Wire	
EITHER ABOVE COIN	M-1504
Slug Rejector	
5 FR	M-1400-10
10 FR	M-1400-52
DENMARK	
All items refer to 1 KR. coin	
Coin Drop Window	
1 PLAY	
1 KR	C-826-72
Coin Entry Plate	P-7601-9
Coin Guide	P-6694
Also see item 25, page 12	
Coin Guide Spacer	P-6431-6
Coin Slide Assy	A-3716-1
Also see item 7, page 12	
	AS-2744
Detailed under AUSTRALIA	,
Coin Wire	M-1504
Slug RejectorNOT	
5gjosto	5511 2120
ENGLAND	
See UNITED KINGDOM	
SSS CIVITED KINGDOM	

FINLAND All items refer to 1 MARKKA c	oin
Coin Drop Window	C-826-40
Coin Entry Plate	P-7601-6
Coin Guide	P-6694
Also see item 25, page 12	
Coin Guide Spacer	P-6431-3
Coin Slide Assy	A-3716-1
Also see item 7, page 12	
Coin Switch Assy	AS-2744
Detailed under AUSTRALIA	A3 2744
	14 1504
Coin Wire	M-1504
Slug RejectorNOT	SUPPLIED
FRANCE All items refer to 1 FR. coin Coin Drop Window 2 PLAYS 1 FR	C-826-71 P-7601-6 P-6694 P-6431-3
Cain Slide Assy	A-3716-1
Also see item 7, page 12	
Coin Switch Assy	AS-2744
Detailed under AUSTRALIA	
Coin Wire	M-1504
Slug RejectorNOT	SUPPLIED
5.44 (19)0000	001.7 21.20
GERMANY Coin Drop Window 1 PLAY 50 PF	C-826-65
3 PLAYS 1 DM	C-826-66
7 PLAYS 2 DM	C-826-75
Coin Entry Plate	0 020 73
50 PF	P-7601-1
1 DM	P-7601-6
2 DM	P-7601-14
Coin Guide	1 7001 14
ANY ABOVE COIN	P-6694
	r-0094
Also see item 25, page 12 Coin Guide Spacer	
· · · · · · · · · · · · · · · · · · ·	
50 PF	P-6431-4
	P-6431-3
2 DM	P-6431-6
Coin Slide Assy.	
50 PF	A-3716-2
1 DM	A-3716-3
	A-3716-1
Also see item 7, page 12	
Coin Switch Assy.	
ANY ABOVE COIN	AS-2744
Detailed under AUSTRALIA	. 10 2 / 44
Coin Wire	
	NA 1504
ANY ABOVE COIN Slug Rejector NOT S	

^{*}See chronological list of games, page 1.

INTERNATIONAL COIN-MECHANISM DATA

				~	
HOLLAND		NORWAY		SWITZERLAND	
See NETHERLANDS		Coin Drop Window 1 PLAY		Coin Drop Window 2 PLAYS	
IRELAND		50 ORE	C-826-73	1 FR	C-826-79
See UNITED KINGDOM					
		2 PLAYS		4 PLAYS	
JAPAN		1 KR	C-826-69	2 FR	C-826-80
Coin Drop Window		Coin Entry Plate			
50 YEN		50 ORE	P-7601-2	12 PLAYS	
1 PLAY	C-826-55	1 KR	P-7601-4	5 FR	C-826-67
		Coin Guide		Coin Entry Plate	
100 YEN			P-6694	1 FR	
3 PLAYS	C-826-55	Also see item 25, page 12		2 FR	· · · · ·
Coin Entry Plate		Coin Guide Spacer	5 6 4 6 4 4	5 FR	P-7601-13
50 YEN			P-6431-1	Coin Guide	
100 YEN	P-7601-5	1 KR	P-6431-5	1 FR	
Coin Guide		Coin Slide Assy.		2 FR	
EITHER ABOVE COIN	P-6694	EITHER ABOVE COIN	A-3/16-1	5 FR	P-6694-1
Also see item 25, page 12		Also see item 7, page 12		Also see item 25, page 12	
Coin Guide Spacer	D 0404 4	Coin Switch Assy. EITHER ABOVE COIN	AC 2744	Coin Guide Spacer 1 FR	D 6434 3
EITHER ABOVE COIN	P-6431-1	Detailed under AUSTRALIA	AS-2/44	2 FR	
Coin Slide Assy.	A 2746 1	Coin Wire		5 FR	
Also see item 7, page 12	A-3/16-1	50 ORE	M 1504 1	Coin Slide Assy.	NOT USED
Also see item 7, page 12 Coin Switch Assy.		1 KR		1 FR	Λ-3716-1
EITHER ABOVE COIN	AS-2744	Slug RejectorNOT		2 FR	
Detailed under AUSTRALIA	A3-2744	Stug Mejector	3011 11111	5 FR	
Coin Wire		PORTUGAL		Also see item 7, page 12	A 07 10 3
EITHER ABOVE COIN	M-1504	All listings refer to 5 ESCUDOS	coin	Coin Switch Assy.	
Slug Rejector		Coin Drop Window		ANY ABOVE COIN	AS-2744
50 YEN	M-1400-34	1 PLAY		Detailed under AUSTRALIA	
100 YEN	M-1400-38	5 ESCUDOS	C-826-90	Coin Wire	
		Coin Entry Plate	P-7601-4	1 FR	M-1504
NETHERLANDS		Coin Guide	P-6694	2 FR	M-1504-2
Coin Drop Window		Also see item 25, page 12		5 FR	M-1504-2
25 CENT	C-826-11	Coin Guide Spacer	P-6431-3	Slug Rejector	
		Coin Slide Assy	A-3716-1	1 FR	M-1400-35
4 PLAYS		Also see item 7, page 12		2 FR	M-1400-110
1 FLORIN	C-826-78	Coin Switch Assy	AS-2744	5 FR	M-1400-147
Coin Entry Plate		Detailed under AUSTRALIA			
25 CENT		Coin Wire		UNITED KINGDOM	
1 FLORIN	P-7601-4	Slug Rejector	M-1400-90	Coin Drop Window	
Coin Guide	D CCO 4	SWEDEN		1 PLAŸ	
EITHER ABOVE COIN	P-6694	All listings refer to 1 KR. coin		5 N.P. OR 1/	C-826-76
'Also see item 25, page 12		Coin Drop Window		0.84.4340	
Coin Guide Spacer 25 CENT	D 6/21 2	2 PLAYS		2 PLAYS	0.000.77
1 FLORIN		1 KR	C-826-89	10 N.P. OR 2/	C-820-//
Coin Slide Assy.	1-0451-10		P-7601-4	5 N.P. OR 1/	P-7601-6
EITHER ABOVE COIN	Δ-3716		P-6694	10 N.P. OR 2/	P-7601-12
Also see item 7, page 12	,, 0, 10	Also see item 25, page 12		Coin Guide	1 7001 12
Coin Switch Assy.			P-6431-3	5 N.P. OR 1/	P-6694
EITHER ABOVE COIN	AS-2744		A-3716-4	10 N.P. OR 2/	P-6694-1
Detailed under AUSTRALIA		Also see item 7, page 12		Also see item 25, page 12	
Coin Wire		Coin Switch Assy	AS-2744	Coin Guide Spacer	
EITHER ABOVE COIN	M-1504	Detailed under AUSTRALIA		5 N.P. OR 1/	P-6431-3
Slug Rejector		Coin Wire	M-1504	10 N.P. OR 2/	NOT USED
25 CENT	M-1400-78	Slug Rejector NOT S	UPPLIED	Coin Slide Assy.	
1 FLORIN	M-1400-106			ANY ABOVE COINS	A-3716-1
				Also see item 7, page 12	
				Coin Switch Assy.	
				ANY ABOVE COIN	AS-2744
				Detailed under AUSTRALIA	
				Coin Wire	
				5 N.P. OR 1/	M-1504
				10 N.P. OR 2/	M-1504-2

ON NEXT PAGE

Coin Rejector

5 N.P. OR 1/ M-1400-71

10 N.P. OR 2/ M-1400-80

INTERNATIONAL COIN-MECHANISM DATA

UNITED STATES

All listings refer to Quarter Dollar coin*

Coin Drop Window 2 PLAYS

 QUARTER
 C-826-50

 Coin Entry Plate
 P-7601-4

 Coin Guide
 P-6694

Also see item 25, page 12

Also see item 7, page 12

Coin Switch Assy. AS-2744

Detailed under AUSTRALIA

Coin Wire M-1504 Slug Rejector M-1400-62

*Parts for other U.S. coins may be ordered by name or description with reference to coin.

CIRCUIT CONTROL COMPONENTS

CIRCUIT CONTROL COMPONENTS

ELECTRONIC PARTS: See Page 204

Flasher Unit	107, 108
Race Unit	109
Relays,	
"G" Type	49-91
Trip	43-48
Score Motor Assys	29-42
Spinner Unit	109
Stepping Units,	
Continuous	97, 98
Full Step Reset	99-102
Match (00-90)	93-95
Single Step Reset	103-106
Switches	25, 26
Switch Actuators	27
TRANSFORMER:	
SKYROCKET through* OLD CHICAGO	E-122-195
CAPT. FANTASTIC, later games	
50 cycles	E-122-123
60 cycles	E-122-124

SWITCHES

Illustrated in the following pages are switches which are not specifically called out elsewhere in the catalog.

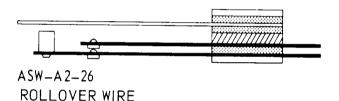
If part number is not known for a desired switch, order by name with reference to (a) name of game. (b) name of unit on which switch is used, (c) function of switch.

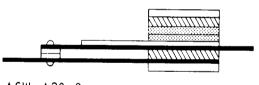
BREAK SWITCHES

NORMALLY CLOSED



ASW-A2-4 ROLLOVER BUTTON



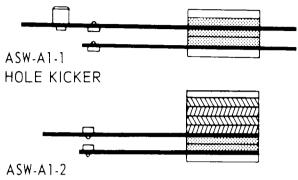


ASW-A20-9 MUSHROOM BUMPER

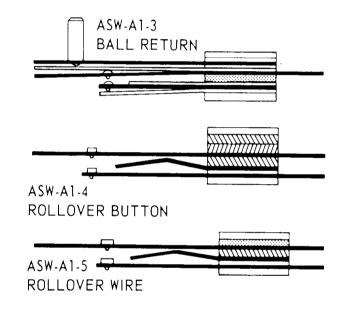
CONTINUED ON NEXT PAGE

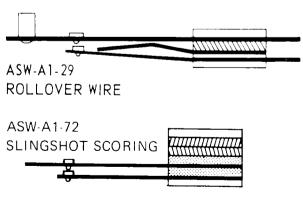
MAKE SWITCHES

NORMALLY OPEN



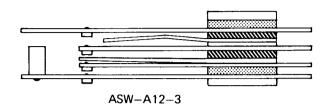
SLINGSHOT KICKER SCORING





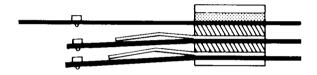
SHOWN IN CLOSED POSITION NORMALLY HELD OPEN BY SLINGSHOT KICKER ARM

SWITCHES MAKE-BEFORE-BREAK SWITCH



MAKE-MAKE SWITCHES

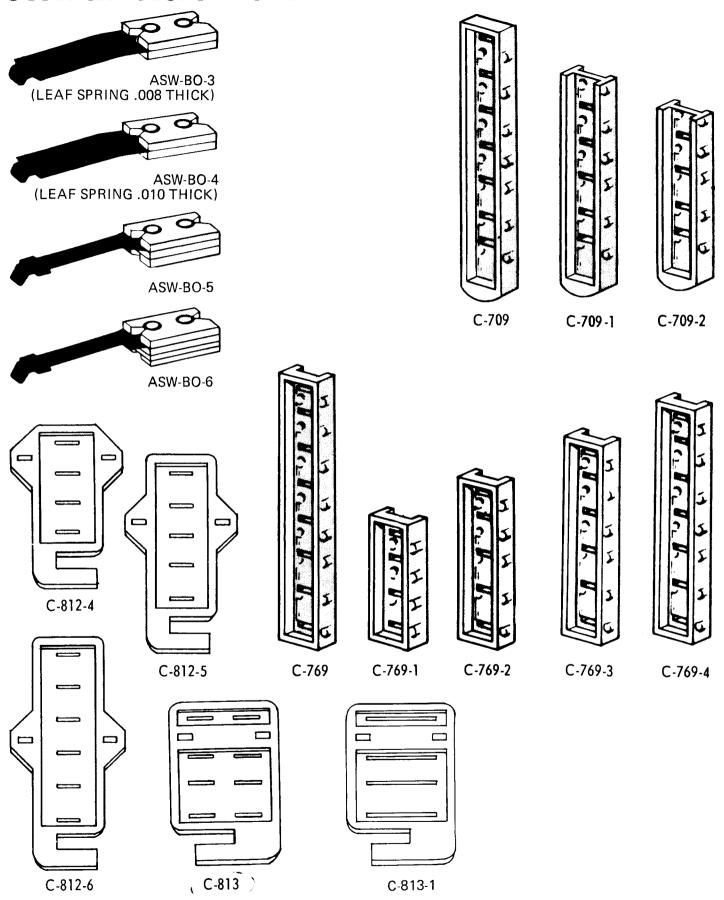
NORMALLY OPEN



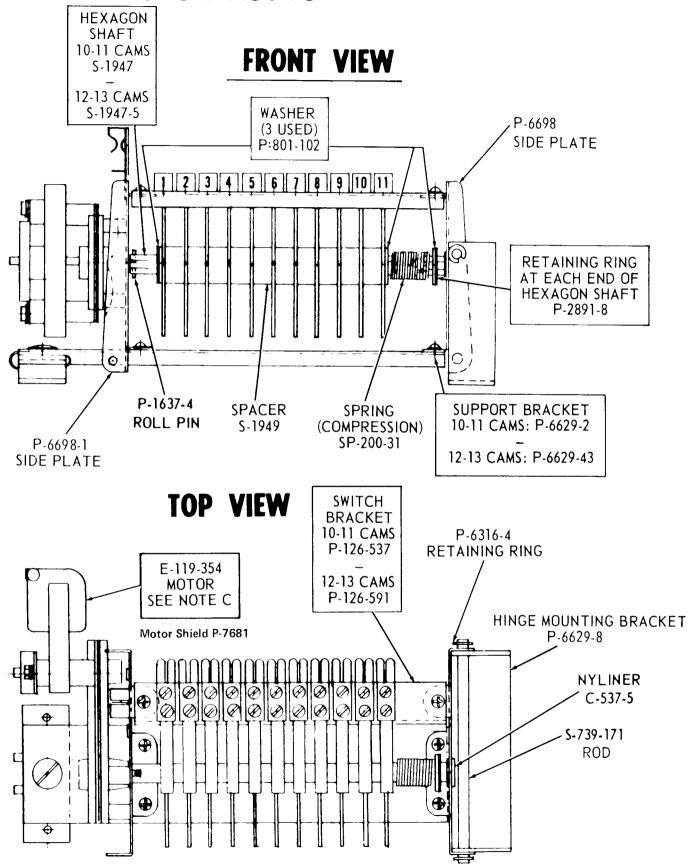
ASW-A11-2 ROLLOVER WIRE



SWITCH ACTUATORS

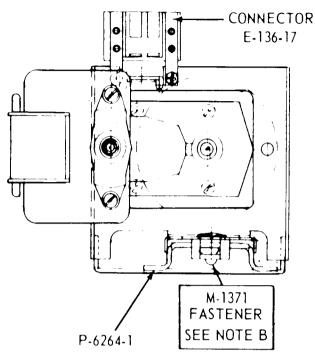


SCORE MOTOR ASSYS.



WHEN ORDERING PART, SPECIFY PART NO. AND NAME OF GAME

SCORE MOTOR ASSYS.



LOCK MOUNTING BRACKET

END VIEW

NOTE B

Turn ¼ turn clockwise to release, ¼ turn clockwise to secure.

NOTE C

Motor E-119-460 is used in areas operating on 50 cycles current

Motor E-119-460 is recommended replacement for Motors E-119-411 and E-119-372, formerly used in 50 cycles areas.

E-119-354 MOTOR PARTS

Gear, Intermediate

CAM

See page 31.

SCREW

Order by name or description with reference to (a) name of game, (b) Score Motor Assy., (c) part which screw secures and (for switch screws) (d) related Cam number, counting from Motor end of Assy.

SWITCH

See page 31.

SWITCH ACTUATOR

See page 27.

SWITCH PLATE (SPRING)

P-137-5, unless otherwise indicated.

SCORE MOTOR CAMS & SWITCHES

Switching components are listed from Motor end of Score Motor Assy., from top to bottom of related Cam.

SKYROCKET

JK I KUCKEI	
CAM 1	P-1365-537
Switch,	
Тор	ASW-C3X-3
Next 3 below	ASW-C2X-2
Bottom	ASW-C2X-3
Switch Screw MS	S-540-34-110
CAM 2	P-1365-577
Switch,	
Top	ASW-C1X-2
Bottom	ASW-C1X-1
Switch Screw MS	S-540-14-110
CAM 3	P-1365-564
Switching same as with CAM:	2
CAM 4	P-1365-565
Switch,	
Top 2	ASW-C1X-2
Bottom	ASW-C1X-1
Switch Screw MS	
CAM 5	P-1365-566
Switch.	
Тор	ASW-C2X-1
Bottom	ASW-C1X-1
Switch Screw MS	
CAM 6	P-1365-567
Switch,	
Top	ASW-C2X-2
Next below	ASW-C2X-1
Next below	ASW-C1X-2
Bottom	ASW-C1X-1
Switch Screw MS	
CAM 7	P-1365-568
Switch.	000 000
Top	ASW-C2X-2
Middle	ASW-C2X-1
Bottom	ASW-C1X-1
Switch Screw M	
CAM 8	P-1365-569
Switch,	, ,,,,,,,,,,,,,,,,,,,,,,,,,,,,,,,,,,,,,
_ '	ACINI COV O
•	ASW-C2X-2
Bottom	ASW-C1X-1
Switch Screw M	*
CAM 9	P-1365-570
Switching same as with CAM	
CAM 10	P-1365-546
Switch,	
Top 3	ASW-C2X-2
Next below	ASW-C2X-1
Bottom	ASW-C1X-1
Switch Screw M	S-540-28-110
CAM 11	P-1365-574
Switch	ASW-C1X-19
	S-540-8-110
Switch Plate (11 used)	P-137-5

FOUR MILLION B.C.

LOOK WILLION	
CAM 1	P-1365-537
Switch,	
Top 2	ASW-C3X-2
Next below	
Next below	
Bottom	
Switch Screw	
CAM 2	P-1305-5//
Switch,	40141 0414 0
Top	
Bottom ,	ASW-C1X-1
Switch Screw	
CAM 3	P-1365-564
Switch,	
Top 2	ASW-C1X-2
Bottom	ASW-C1X-1
Switch Screw	MS-540-18-110
CAM 4	P-1365-565
Switch,	
Top 3	ΔSW-C1X-2
Bottom	ASW-C1X-1
Switch Screw	MC E40 24 110
Switch Screw	D 1 205 F.CC
CAM 5	P-1305-500
Switch,	
Top	ASW-C2X-1
Next 2 below	
Bottom	ASW-C1X-1
Switch Screw	MS-540-24-110
CAM 6	'P-1365-567
Switch,	
Top	ASW-C2X-2
Next below	ASW-C2X-1
Next 3 below	
Bottom	
Switch Screw	
CAM 7	
Switch,	1 1005 500
- ,	ASW-C2X-1
Top	
Middle	
Bottom	
Switch Screw	
CAM 8	P-1365-569
Switch,	
Top 2	ASW-C2X-2
Next below	
Bottom	MS-540-24-110
CAM 9	P-1365-570
Switching same with CAM	
CAM 10	P-1365-546
Switch,	
Top	. ASW-C2X-2
Middle	ASW-C2X-1
Bottom	ASW-C1X-1
Switch Screw	MS-540-18-110
CAM 11	
Switch,	
Top	ASW-C1X-2
Bottom	ASW-C1X-1
Switch Screw	MS-540-14-110
Switch Plate (11 used)	. P-137-5

EXPRESSWAY

CAM 1	P-1365-537
- '	ASW-C3X-3
Top	
	ASW-C2X-2
Bottom	ASW-C2X-3
Switch Screw MS	
CAM 2	P-1365-577
Switch,	
Top 2	
Bottom	ASW-C1X-1
Switch Screw MS	5-540-18-110
CAM 3	P-1365-564
Switch,	
Top	ASW-C1X-2
Bottom	ASW-C1X-1
Switch Screw MS	5-540-14-110
CAM 4	P-1365-565
Switching same as with CAM 2	2
CAM 5	P-1365-566
Switch	ASW-C2X
Switch Screw MS	
CAM 6	
Switch	1 1303 307
Top	ASW COV O
Bottom	
Switch Screw MI	
CAM 7	P-1365-568
Switch,	
Top	
Next 2 below	
Bottom	
Switch Screw MS	5-540-22-110
CAM 8	P-1365-569
Switch,	
Top 3	ASW-C2X-2
Bottom	ASW-C2X
Switch Screw MS	5-540-24-110
CAM 9	P-1365-570
Switch	ASW-C1X-1
Switch Screw MS	5-540-8-110
CAM 10	P-1365-546
Switch,	
Top	ASW-C2-X-1
Middle	
Bottom	ASW-C1X-1
Switch Screw MS	
	P-1365-574
	ASW-C1X-19
Switch Scrow MAS	
Switch Screw MS	
Switch Plate (11 used)	P-137-5

SCORE MOTOR CAMS & SWITCHES

SEA KAT	
CAM 1	P-1365-537
Switch,	
Top	ASW-C3X3
Next 3 below	ASW-C2X-2
Bottom	ASW-C2X-3
Switch Screw MS	S-540-34-110
CAM 2	P-1365-577
Switch,	
Top 3	ASW-C1X-2
Bottom	ASW-C1X-1
Switch Screw MS	S-540-24-110
CAM 3	P-1365-564
Switch,	
Top	
Bottom	ASW-C1X-1
Switch Screw M	
CAM 4	
Switching same as with CAM	
CAM 5	P-1365-566
Switch,	
Тор	
Middle	
Bottom	ASW-C1X-1
Switch Screw M	S-540-18-110
CAM 6	P-1365-567
Switch,	
Top	
Next below	
Next below	
Bottom	ASW-C1X-1
Switch Screw M	S-540-24-110
CAM 7	P-1305-508
Switch,	ACM COV O
Top 2	
Bottom	
CAM 8	
CAM 9	P-1365-570
Switching same as with CAM	7 -1305-570
CAM 10	
Switch,	F-1305-540
Top 3	ASW-C2X-2
Next below	
Bottom	
Switch Screw M	
CAM 11	
Switch	ASW-C1X-19
Switch Screw MS	
Switch Plate (11 used)	P-137-5
	-

SEA DAY

MARINER	
CAM 1 P-1365-537	,
Switch,	
Top ASW-C3X-	3
Next 2 below ASW-C2X-2	2
Next below ASW-C2X-	1
Bottom ASW-C1X	
Switch Screw MS-540-32-110	o
CAM 2 P-1365-577	
Switch,	
Top 3 ASW-C1X-2	2
Bottom ASW-C1X-1	
Switch Screw MS-540-24-110	
CAM 3 P-1365-564	
Switch,	
Top 2 ASW-C1X-2	,
Bottom ASW-C1X-1	-
Switch Screw MS-540-18-110	
CAM 4 P-1365-565	
Switching same as with CAM 2	'
CAM 5 P-1365-566	
Switch,	•
Top ASW-C2X-1	
Next 2 below ASW-C1X-2	
Bottom ASW-C1X-1	
Switch Screw MS-540-24-110	•
CAM 6 P-1365-567	
Switch,	
Top ASW-C2X-2	,
Next below ASW-C2X-1	
Next 2 below ASW-C1X-2	
•	
Bottom ASW-C1X-1 Switch Screw MS-540-30-110	
CAM 7 P-1365-568	
Switch.	
Top ASW-C2X-2	,
Next below ASW-C2X-1	
Next below ASW-C1X-1	
Bottom ASW-C1X-1	
Switch Screw MS-540-24-110	
CAM 8	
Switching same as in CAM 6	
CAM 9 P-1365-570 Switch,	
Top ASW-C1X-2	,
Bottom ASW-C1X-1	
Switch Screw MS-540-14-110	
CAM 10 P-1365-546	
Switch,	
Top 3 ASW-C2X-2	,
Bottom ASW-C2X	-
Switch Screw MS-540-24-110	,
CAM 11 P-1365-574	
Switch,	
Top ASW-C1X-2	,
BottomASW-C1X-1	,
Switch Screw MS-540-14-110	0
Switch Plate (11 used) P-137-5	_
, , , , , , , , , , , , , , , , , , , ,	

FIREBALL

FIKEDALL	
CAM 1	P-1365-537
Switch,	
	ASW-C3X-3
Next below	ASW-C2X-2
	ASW-C2X-1
Next below	
Bottom	ASW-C1X
Switch Screw MS	
CAM 2	P-1365-577
Switch,	
Top	ASW-C1X-2
Bottom	ASW-C1X-1
Switch Screw MS	-540-14-110
CAM 3	P-1365-564
Switch,	ACW C1Y 2
Top 2	ACW C1X-2
Bottom	A5W-C1X-1
Switch Screw MS	
CAM 4	P-1365-565
Switch,	
Top 4	ASW-C1X-2
Bottom	ASW-C1X-1
Switch Screw MS	5-540-30-110
CAM 5	P-1365-566
Switch,	
· ·	ASW-C2X-1
Top	ASW-C1X-2
Next 2 below	
Bottom	ASW-C1X-1
Switch Screw MS	
CAM 6	P-1365-567
Switch,	
Top 2	ASW-C2X-2
Next below	ASW-C2X-1
Next 2 below	ASW-C1X-2
	ASW-C1X-1
Bottom	
Switch Screw MS	
CAM 7	P-1365-568
Switch,	
Top	ASW-C2X-1
Middle	ASW-C1X-2
Bottom	ASW-C1X-1
Switch Screw M	S-540-18-110
CAM 8	P-1365-569
Switch,	40W 00V 0
Top 2	
Next below	
Bottom	
Switch Screw M	
CAM 9	.P-1365-570
Switching same as with CAM	2
CAM 10	P-1365-546
Switch,	
Jen.	ASW-C2Y-2
Top	ACW 02V
Bottom	A344-UZA
Switch Screw M	5-540-14-110
CAM 11	P-1365-574
Switch,	
Top	ASW-C1X-2
Bottom	. ASW-C1X-19
Switch Screw M	IS-540-14-110
Switch Plate (11 used)	

CONTINUED ON NEXT PAGE

CAM 1 P-1365-537	
Switch,	
Top ASW-C3X-3	
Next 2 below ASW-C2X-2	
Bottom ASW-C2X-3	
Switch Screw MS-540-30-110	
CAM 2 P-1365-577	
Switch ASW-C1X-1	
Switch Screw MS-540-8-110	
CAM 3 P-1365-564	
Switch,	
Top ASW-C1X-2	
Bottom ASW-C1X-1	
Switch Screw MS-540-14-110	
CAM 4 P-1365-565	
Switching same as with CAM 2	
CAM 5 P-1365-566	
Switch ASW-C2X	
Switch Screw MS-540-8-110	
CAM 6 P-1365-567	
Switch,	
Tep ASW-C2X-2	
Bottom ASW-C2X	
Switch Screw MS-540-14-110	
CAM 7 P-1365-568	
Switch,	
Top ASW-C2X-1	
Bottom ASW-C1X-1	
Switch Screw MS-540-12-110	
CAM 8 P-1365-569	
Switch,	
Top 2 ASW-C2X-2	
Bottom ASW-C2X	

 Switch Screw
 MS-540-20-110

 CAM 9
 NOT USED

 CAM 10
 P-1365-546

 CAM 11
 P-1365-574

 Switch
 ASW-C1X-19

 Switch Screw
 MS-540-8-110

 Switch Plate (10 used)
 P-137-5

Switching same as with CAM 5

EL TORO

LITTLE JOE

CAM 1	P-1365-537
	ASW-C3X-3
Next 2 below	ASW-C2X-2
Next below	ASW-C2X-1
Bottom	ASW-C1X
Switch Screw (2) MS	
CAM 2	P-1365-577
Switch,	1-1305-577
Top 2	ASW-C1X-2
	ASW-C1X-2
Bottom	
	P-1365-564
CAM 3	
· -	P-1365-565
CAM 4	F-1305-505
Switch,	ASW-C1X-2
Top 3	ASW-C1X-2
Bottom	
•	-540-24-110
CAM 5	P-1365-566
Switch,	
Top	ASW-C2X-2
Middle	ASW-C2X-1
Bottom	ASW-C1X-1
Switch Screw (2) MS	-540-18-110
CAM 6	P-1365-567
Switch,	
Top	ASW-C2X-2
Next Below	ASW-C2X-1
Next Below	ASW-C1X-2
Bottom	ASW-C1X-1
Switch Screw (2) MS	-540-24-110
CAM 7	P-1365-568
Switch,	
Top	ASW-C2X-1
Middle	ASW-C1X-2
Bottom	ASW-C1X-1
Switch Screw (2) MS	
CAM 8	P-1365-569
	1-1303-309
Switch,	ASW-C2X-2
Top 2	ASW-C2X-1
Next below	ASW-C2X-1
Bottom	
Switch Screw (2) MS	
CAM 9	P-1365-570
Switch	ASW-C1X-1
•	8-540-8-110
CAM 10	P-1365-546
Switch,	
Top 2	ASW-C2X-2
Bottom	ASW-C2X
Switch Screw MS	
CAM 11	P-1365-547
Switch,	
Top	ASW-C1X-2
Bottom	ASW-C1X-19
Switch Screw MS	S-5 40 -14-110
	D 407 E

SPACE TIME

CAM 1	P-1365-537
Switch	
Top	ASW-C3X-3
Next 2 below	ASW-C2X-2
Next below	ASW-C2X-1
Bottom	ASW-C1X
Switch Screw (2) MS	
	P-1365-577
CAM 2	F-1305-577
Switch,	
Top 2	ASW-C1X-2
Bottom	ASW-C1X-1
Switch Screw (2) MS	-540-20-110
CAM 3	P-1365-564
Switching same as with CAM 2	!
CAM 4	P-1365-565
Switch,	
Top 3	ASW-C1X-2
	ASW-C1X-1
Bottom	
Switch Screw (2) MS	
CAM 5	P-1365-566
Switch,	
Top	ASW-C2X-1
Next 2 below	ASW-C1X-2
Bottom	ASW-C1X-1
Switch Screw (2) MS	-540-24-110
CAM 6	P-1365-567
Switching same as with CAM 5	
	P-1365-568
CAM 7	r-1303-300
Switch,	
Top	ASW-C2X-2
Next Below	ASW-C2X-1
Next Below	ASW-C1X-2
Bottom	ASW-C1X-1
Switch Screw MS	-540-24-110
CAM 8	P-1365-569
Switch,	
Top 2	ASW-C2X-2
Next Below	ASW-C2X-1
	ASW-C1X-1
Bottom	
Switch Screw MS	
CAM 9	P-1365-570
Switch,	
Top	ASW-C1X-2
Bottom	ASW-C1X-1
Switch Screw MS	-540-14-110
CAM 10	P-1365-546
Switch,	
	ASW-C2X-2
Top 3	ASW-C2X
Bottom	
Switch Screw MS	
CAM 11	P-1365-574
Switch,	
Top	ASW-C1X-2
Bottom	ASW-C1X-19
Switch Screw MS	
2to 35.5	

Switch Plate (11 used) P-137-5

CAM 1	P-1365-537
Switch	
Top	ASW-C3X-2
Next Below	ASW-C3X-2
Next Below	ASW-C2X-12
Next Below	ASW-C2X-11
Bottom	ASW-C1X
Switch Screw (2) M	S-540-34-110
CAM 2	P-1365-577
Switch,	
Top 2	ASW-C1X-2
	_
Bottom	ASW-C1X-1
Switch Screw (2) M	
CAM 3	P-1365-564
Switch,	
Top 4	ASW-C1X-2
Bottom	ASW-C1X-1
Switch Screw (2) M	
CAM 4	
Switching same as with CAM	
-	
CAM 5	P-1365-566
Switch,	
Top	ASW-C2X-11
Next 3 Below	ASW-C1X-2
Bottom	ASW-C1X-1
Switch Screw (2) Ms	
CAM 6	P-1365-567
Switch,	
Top	ASW-C2X-12
Next Below	ASW-C2X-11
Next 3 Below	ASW-C1X-2
Bottom	ASW-C1X-1
Switch Screw (2), MS	
CAM 7	P-1365-568
Switch,	
Тор	ASW-C2X-11
Next 2 Below	ASW-C1X-2
Bottom	ASW-C1X-1
Switch Screw (2) MS	
.CAM 8	P-1365-569
.CAM 8	P-1365-569
CAM 8	P-1365-569 ASW-C2X-12
.CAM 8	P-1365-569
CAM 8	P-1365-569 ASW-C2X-12
CAM 8	P-1365-569 ASW-C2X-12 ASW-C2X-11
CAM 8	P-1365-569 ASW-C2X-12 ASW-C2X-11 ASW-C1X-2 ASW-C1X-1
•CAM 8 Switch, Top 2 Next Below Next Below Bottom Switch Screw (2)	P-1365-569 ASW-C2X-12 ASW-C2X-11 ASW-C1X-2 ASW-C1X-1 6-540-30-110
CAM 8	ASW-C2X-12 ASW-C2X-11 ASW-C1X-2 ASW-C1X-1 5-540-30-110 P-1365-642
CAM 8	ASW-C2X-12 ASW-C2X-11 ASW-C1X-2 ASW-C1X-1 3-540-30-110 P-1365-642 ASW-C1X-1
CAM 8. Switch, Top 2. Next Below. Next Below. Bottom. Switch Screw (2) MS CAM 9 Switch Switch Screw (2) MS	ASW-C2X-12 ASW-C2X-11 ASW-C1X-2 ASW-C1X-1 3-540-30-110 P-1365-642 ASW-C1X-1 3-540-8-110
CAM 8	ASW-C2X-12 ASW-C2X-11 ASW-C1X-2 ASW-C1X-1 3-540-30-110 P-1365-642 ASW-C1X-1 3-540-8-110
CAM 8. Switch, Top 2. Next Below. Next Below. Bottom. Switch Screw (2) MS CAM 9 Switch Switch Screw (2) MS	ASW-C2X-12 ASW-C2X-11 ASW-C1X-2 ASW-C1X-1 3-540-30-110 P-1365-642 ASW-C1X-1 3-540-8-110
CAM 8. Switch, Top 2 Next Below. Next Below. Bottom. Switch Screw (2) MS CAM 9. Switch Switch Screw (2) MS CAM 10.	ASW-C2X-12 ASW-C2X-11 ASW-C1X-2 ASW-C1X-1 6-540-30-110 P-1365-642 ASW-C1X-1 6-540-8-110 P-1365-546
CAM 8	ASW-C2X-12 ASW-C2X-11 ASW-C1X-2 ASW-C1X-1 6-540-30-110 P-1365-642 ASW-C1X-1 6-540-8-110 P-1365-546 ASW-C2X-12
CAM 8	ASW-C2X-12 ASW-C2X-11 ASW-C1X-2 ASW-C1X-1 G-540-30-110 P-1365-642 ASW-C1X-1 G-540-8-110 P-1365-546 ASW-C2X-12 ASW-C2X-12
CAM 8 Switch, Top 2 Next Below. Next Below. Bottom Switch Screw (2) Switch Screw (2) Switch Screw (2) Switch, Top. Middle Bottom	ASW-C2X-12 ASW-C2X-11 ASW-C1X-1 ASW-C1X-1 S-540-30-110 P-1365-642 ASW-C1X-1 S-540-8-110 P-1365-546 ASW-C2X-12 ASW-C2X-11 ASW-C1X-1
CAM 8 Switch, Top 2 Next Below. Next Below. Bottom. Switch Screw (2) Switch Screw (2) Switch Screw (2) Switch, Top. Middle Bottom. Switch Screw (2) MS	P-1365-569 ASW-C2X-12 ASW-C1X-1 ASW-C1X-1 S-540-30-110 P-1365-642 ASW-C1X-1 S-540-8-110 P-1365-546 ASW-C2X-12 ASW-C2X-11 ASW-C1X-1 S-540-18-110
CAM 8 Switch, Top 2 Next Below. Next Below. Bottom. Switch Screw (2) Switch. Switch Screw (2) Switch, Top. Middle Bottom. Switch Screw (2) MS CAM 10 Switch, Top. Middle Bottom. Switch Screw (2) MS CAM 11	P-1365-569 ASW-C2X-12 ASW-C1X-1 ASW-C1X-1 S-540-30-110 P-1365-642 ASW-C1X-1 S-540-8-110 P-1365-546 ASW-C2X-12 ASW-C2X-11 ASW-C1X-1 S-540-18-110
CAM 8 Switch, Top 2 Next Below. Next Below. Bottom Switch Screw (2) Switch Switch Screw (2) CAM 10 Switch, Top. Middle Bottom Switch Screw (2) MS CAM 11 Switch,	ASW-C2X-12 ASW-C1X-1 ASW-C1X-1 ASW-C1X-1 3-540-30-110 P-1365-642 ASW-C1X-1 3-540-8-110 P-1365-546 ASW-C2X-12 ASW-C2X-11 ASW-C1X-1 3-540-18-110 P-1365-574
CAM 8 Switch, Top 2 Next Below. Next Below. Bottom. Switch Screw (2) Switch. Switch Screw (2) Switch, Top. Middle Bottom. Switch Screw (2) MS CAM 10 Switch, Top. Middle Bottom. Switch Screw (2) MS CAM 11	ASW-C2X-12 ASW-C1X-1 ASW-C1X-1 ASW-C1X-1 3-540-30-110 P-1365-642 ASW-C1X-1 3-540-8-110 P-1365-546 ASW-C2X-12 ASW-C2X-11 ASW-C1X-1 3-540-18-110 P-1365-574
CAM 8 Switch, Top 2 Next Below. Next Below. Bottom. Switch Screw (2) Switch Switch Screw (2) Switch, Top. Middle Bottom. Switch Screw (2) MS CAM 10 Switch, Top. Middle Bottom. Switch Screw (2) MS CAM 11 Switch, Top.	ASW-C2X-12 ASW-C1X-1 ASW-C1X-1 ASW-C1X-1 3-540-30-110 P-1365-642 ASW-C1X-1 3-540-8-110 P-1365-546 ASW-C2X-12 ASW-C2X-11 ASW-C1X-1 3-540-18-110 P-1365-574
CAM 8 Switch, Top 2 Next Below. Next Below. Bottom. Switch Screw (2) Switch Switch Screw (2) Switch, Top. Middle Bottom. Switch Screw (2) MS CAM 10 Switch, Top. Middle Bottom. Switch Screw (2) MS CAM 11 Switch, Top.	P-1365-569 ASW-C2X-12 ASW-C1X-1 ASW-C1X-1 S-540-30-110 P-1365-642 ASW-C1X-1 S-540-8-110 P-1365-546 ASW-C2X-12 ASW-C2X-11 ASW-C1X-1 S-540-18-110 P-1365-574 ASW-C1X-1 ASW-C1X-1
CAM 8 Switch, Top 2 Next Below. Next Below. Bottom Switch Screw (2) Switch Switch Screw (2) Switch, Top. Middle Bottom Switch Screw (2) MS CAM 11 Switch, Top. Bottom Switch Switch Screw (2) Switch Switch Screw (2) MS CAM 11 Switch	ASW-C2X-12 ASW-C2X-11 ASW-C1X-2 ASW-C1X-1 3-540-30-110 P-1365-642 ASW-C1X-1 3-540-8-110 P-1365-546 ASW-C2X-12 ASW-C2X-11 ASW-C1X-1 3-540-18-110 P-1365-574 ASW-C1X-1 3-540-18-110 P-1365-574
CAM 8 Switch, Top 2 Next Below. Next Below. Bottom. Switch Screw (2) CAM 9 Switch Screw (2) CAM 10 Switch, Top. Middle Bottom. Switch Screw (2) CAM 11 Switch, Top. Bottom. Switch, Switch Screw (2) CAM 11 Switch Switch Screw (2) CAM 11 Switch Switch Switch Switch Switch CAM 11 Switch Switch Switch Switch Switch Switch Switch Switch Switch CAM 12	ASW-C2X-12 ASW-C2X-11 ASW-C1X-2 ASW-C1X-1 3-540-30-110 P-1365-642 ASW-C1X-1 3-540-8-110 P-1365-546 ASW-C2X-12 ASW-C2X-11 ASW-C1X-1 3-540-18-110 P-1365-574 ASW-C1X-1 3-540-18-110 P-1365-574
CAM 8 Switch, Top 2 Next Below. Next Below. Bottom Switch Screw (2) Switch Screw (2) Switch, Top. Middle Bottom Switch Screw (2) MS CAM 11 Switch Top. Bottom Switch Switch Switch Screw (2) MS CAM 11 Switch	P-1365-569 ASW-C2X-12 ASW-C1X-1 ASW-C1X-1 3-540-30-110 P-1365-642 ASW-C1X-1 3-540-8-110 P-1365-546 ASW-C2X-12 ASW-C2X-11 ASW-C1X-1 3-540-18-110 P-1365-574 ASW-C1X-1 3-540-18-110 P-1365-574
CAM 8 Switch, Top 2 Next Below. Next Below. Bottom. Switch Screw (2) Switch. Switch Screw (2) MS CAM 10 Switch, Top. Middle Bottom. Switch Screw (2) MS CAM 11 Switch, Top. Bottom. Switch Screw (2) Switch Switch Screw (2) MS CAM 11 Switch Top. Bottom. Switch Screw (2) Switch Top. Switch Top. Bottom. Switch Screw (2) Switch Top. Switch Screw (2) Switch Top. Switch Screw (2) Switch Top 2	P-1365-569 ASW-C2X-12 ASW-C1X-1 ASW-C1X-1 3-540-30-110 P-1365-642 ASW-C1X-1 3-540-8-110 P-1365-546 ASW-C2X-12 ASW-C2X-11 ASW-C1X-1 3-540-18-110 P-1365-574 ASW-C1X-2 ASW-C1X-1 3-540-18-110 P-1365-547 ASW-C1X-2 ASW-C1X-2 ASW-C1X-19 3-540-14-110 P-1365-547 ASW-C3X-2
CAM 8 Switch, Top 2 Next Below. Next Below. Bottom Switch Screw (2) Switch Switch Screw (2) MS CAM 10 Switch, Top. Middle Bottom Switch Screw (2) MS CAM 11 Switch, Top. Bottom Switch Switch Switch Switch Switch Screw (2) MS CAM 12 Switch Top Bottom Switch Switch Top. Bottom Switch Screw (2) Bottom Switch Switch Top. Bottom Switch Switch Top. Bottom Switch Switch Top Bottom Switch Top 2 Bottom	P-1365-569 ASW-C2X-12 ASW-C1X-1 ASW-C1X-1 ASW-C1X-1 3-540-30-110 P-1365-642 ASW-C1X-1 3-540-8-110 P-1365-546 ASW-C2X-12 ASW-C2X-11 ASW-C1X-1 3-540-18-110 P-1365-574 ASW-C1X-2 ASW-C1X-2 ASW-C1X-1 3-540-14-110 P-1365-547 ASW-C3X-2 ASW-C3X-1
CAM 8 Switch, Top 2 Next Below. Next Below. Bottom Switch Screw (2) CAM 9 Switch Switch Screw (2) MS CAM 10 Switch, Top. Middle Bottom Switch Screw (2) CAM 11 Switch, Top. Bottom Switch Switch Switch Screw (2) CAM 12 Switch Switch Switch Screw (2) Switch Switch Switch Screw (2) CAM 12 Switch	P-1365-569 ASW-C2X-12 ASW-C1X-1 ASW-C1X-2 ASW-C1X-1 3-540-30-110 P-1365-642 ASW-C1X-1 3-540-8-110 P-1365-546 ASW-C2X-12 ASW-C2X-11 ASW-C1X-1 3-540-18-110 P-1365-574 ASW-C1X-2 ASW-C1X-1 3-540-14-110 P-1365-547 ASW-C3X-2 ASW-C3X-1 3-540-24-110
CAM 8 Switch, Top 2 Next Below. Next Below. Bottom Switch Screw (2) Switch Switch Screw (2) MS CAM 10 Switch, Top. Middle Bottom Switch Screw (2) MS CAM 11 Switch, Top. Bottom Switch Switch Switch Switch Switch Screw (2) MS CAM 12 Switch Top Bottom Switch Switch Top. Bottom Switch Screw (2) Bottom Switch Switch Top. Bottom Switch Switch Top. Bottom Switch Switch Top Bottom Switch Top 2 Bottom	P-1365-569 ASW-C2X-12 ASW-C1X-1 ASW-C1X-2 ASW-C1X-1 3-540-30-110 P-1365-642 ASW-C1X-1 3-540-8-110 P-1365-546 ASW-C2X-12 ASW-C2X-11 ASW-C1X-1 3-540-18-110 P-1365-574 ASW-C1X-2 ASW-C1X-1 3-540-14-110 P-1365-547 ASW-C3X-2 ASW-C3X-1 3-540-24-110

MONTE CARLO ODDS & EVENS

CAM 1	P-1365-537
Switch,	
Top	ASW-C3X-3
Next 3 below	ASW-C2X-2
Bottom	ASW-C2X-3
Switch Screw MS	S-540-34-11 <mark>0</mark>
CAM 2	P-1365-577
Switch,	
Top 2	ASW-C1X-2
Bottom	ASW-C1X-1
Switch Screw MS	S-540-20-11 <mark>0</mark>
CAM 3	P-1365-564
Switch,	
Top	ASW-C1X-2
Bottom	ASW-C1X-1
Switch Screw MS	S-540-14-110
CAM 4	P-1365-565
Switching same as with CAM	3
CAM 5	P-1365-566
Switch,	
Top	ASW-C2X-1
Next 2 below	ASW-C1X-2
Bottom	ASW-C1X-1
Switch Screw MS	S-540-24-110
CAM 6	P-1365-567
Switch,	
Top	ASW-C2X-2
Bottom	ASW-C2X
Switch Screw MS	S-540-14-110
CAM 7	P-1365-568
Switch,	
Top	ASW-C2X-1
Bottom	ASW-C1X-1
Switch Screw M	
CAM 8	
Switch,	
Top 3	ASW-C2X-2
Next below	ASW-C2X-1
Bottom	ASW-C1X-1
Switch Screw MS	
CAM 9	P-1365-570
Switch	ASW-C1X-1
Switch Screw MS	
	P-1365-546
Switching same as with CAM	
-	P-1365-574
Switch	
Switch Screw MS	
S CO. CO	J-+U-U-11U

TIME ZONE

CAM 1	P-1365-537
Switch,	
Top	ASW-C3X-3
Next 2 below	ASW-C2X-2
Bottom	ASW-C2X-3
Switch Screw MS	-540-30-110
CAM 2	P-1365-577
Switch	
Top 2	ASW-C1X-2
Bottom	ASW-C1X-1
Switch Screw MS	
CAM 3	P-1365-564
Switch,	
Top	ASW-C1X-2
Bottom	ASW-C1X-1
Switch Screw MS	
CAM 4	P-1365-565
Switching same as with CAM 2	?
CAM 5	P-1365-566
Switch,	
Top	ASW-C2X-1
Middle	ASW-C1X-2
Bottom	ASW-C1X-1
Switch Screw MS	
CAM 6	P-1365-567
Switch.	1-1303-307
Top	ASW-C2X-2
	ASW-C2X-2
Middle	
Bottom	ASW-C1X-1
Switch Screw MS	
CAM 7	P-1365-568
Switch,	
Top	ASW-C2X-1
Bottom	ASW-C1X-1
Switch Screw MS	-540-14-110
CAM 8	P-1365-569
Switch,	
Top 2	ASW-C2X-2
Bottom	ASW-C2X
Switch Screw MS	-540-20-110
CAM 9	P-1365-570
Switching same as with CAM 3	
CAM 10	
Switch,	1-1303-540
•	1011100110
Top 3	ASW-C2X-2
Bottom	ASW-C2X
Switch Screw MS	
CAM 11	P-1365-574
Switch	ASW-C1X-19
Switch Screw MS	
Switch Plate (11 used)	P-137-5

CONTINUED ON NEXT PAGE

NIP-IT	
CAM 1	P-1365-537
Switch,	
Тор	ASW-C3X-3
Next 3 below	ASW-C2X-12
Next below	ASW-C2X-11
Bottom	ASW-C1X
Switch Screw MS	-540-36-110
CAM 2	P-1365-577
Switch,	
Top 2	ASW-C1X-2
Bottom	ASW-C1X-1
Switch Screw MS	-540-20-110
CAM 3	P-1365-564 ·
Switching same as with CAM 2	2
CAM 4	P-1365-565
Switch,	
Top 4	ASW-C1X-2
Bottom	ASW-C1X-1
Switch Screw MS	-540-30-110
CAM 5	P-1365-566
Switch,	
Top	ASW-C2X-12
Next Below	ASW-C2X-11
Next 3 below	ASW-C1X-2
Bottom	ASW-C1X-1
Switch Screw MS	
CAM 6	P-1365-567
Switch,	1 1000 007
Top	ASW-C2X-12
Next below	ASW-C2X-11
Next 2 below	ASW-C1X-2
	ASW-C1X-1
Bottom	
CAM 7	P-1365-568
	F-1305-500
Switch,	ACW COV 11
Top	ASW-C2X-11
Next 2 below	ASW-C1X-2
Bottom	ASW-C1X-1
Switch Screw MS	
CAM 8	P-1365-569
Switch,	
Top 3	ASW-C2X-12
Next Below	ASW-C2X-11
Next Below	ASW-C1X-2
Bottom	ASW-C1X-1
Switch Screw MS	
CAM 9	P-1365-570
Switch,	
Top	ASW-C1X-2
Bottom	ASW-C1X-1
Switch Screw MS	S-540-14-110
CAM 10	P-1365-546
Switch,	
Top 3	ASW-C2X-12
Next Below	ASW-C2X-11
Bottom	ASW-C1X-1
Switch Screw MS	8-540-28-110
CAM 11	P-1365-574
Switch,	
Top,	ASW-C1X-2
Bottom	ASW-C1X-19
Switch Screw MS	S-540-14-710
Switch Plate (11 used)	

HI-LO ACE

CAM 1 P-1365-537
Switch,
Top ASW-C3X-3
Next 4 below ASW-C2X-12
Bottom ASW-C2X-3
Switch Screw MSSR-00540-1136
CAM 2 P-1365-577
Switch,
Top 2 ASW-C1X-2
Bottom ASW-C1X-1
Switch Screw MSSR-00540-1120
CAM 3 P-1365-564
Switch,
Top ASW-C1X-1
Bottom ASW-C1X-2
Switch Screw MSSR-00540-1114
CAM 4 P-1365-565
Switching same as with CAM 3
CAM 5 P-1365-566
Switch,
Top ASW-C2X-11
Middle ASW-C1X-2
Bottom ASW-C1X-1
Switch Screw MSSR-00540-1120
CAM 6 P-1365-567
Switch,
Top ASW-C2X-12
Bottom
Switch Screw
CAM 7 P-1365-568
Switch,
Top ASW-C2X-11
Next 2 below ASW-C1X-2
Bottom ASW-C1X-1
Switch Screw MSSR-00540-1126
CAM 8 P-1365-569
Switch,
Top 4 ASW-C2X-12
Bottom ASW-C2X
Switch Screw MSSR-00540-1130
CAM 9 P-1365-570
Switch
Switch Screw MSSR-00540-1108
CAM 10 P-1365-546
Switching same as with CAM 6
CAM 11
Switch
Switch Screw MSSR-00540-1108
CAM 12 P-1365-547 Switch,
•
Top 2
Bottom
Switch Plate (12 used) P-137-5

CIRCUS

~····
CAM 1 P-1365-537
Switch,
Top ASW-C3X-3
Next®elow ASW-C2X-12
Next Below ASW-C2X-11
BottomASW-C1X
Switch Screw (2) MSSR-00540-1126
CAM 2 P-1365-577
Switch,
Top 2 ASW-C1X-2
Bottom ASW-C1X-1
Switch Screw (2) MS\$R-00540-1120
CAM 3 P-1365-564
Switch,
Top 3 ASW-C1X-2
Bottom ASW-C1X-1
Switch Screw (2) MSSR-00540-1124
CAM 4 P-1365-565
Switching same as with CAM 3
CAM 5 P-1365-566
Switch,
Top ASW-C2X-11
Middle ASW-C1X-2
Bottom
Switch Screw (2) MSSR-00540-1118
CAM 6 P-1365-567
Switch,
Top ASW-C2X-12
Next Below ASW-C2X-11
Next 2 Below ASW-C1X-2
Bottom ASW-C1X-1
Switch Screw (2) MSSR-00540-1130
CAM 7 P-1365-568
Switch,
Top ASW-C2X-11
Next 4 Below ASW-C1X-2
Bottom ASW-C1X-1
Switch Screw (2) MSSR-00540-1136
CAM 8 P-1365-569
Switch,
Top 3 ASW-C2X-12
Next Below ASW-C2X-11
Next Below ASW-C1X-2
Bottom ASW-C1X-1
Switch Screw (2) MSSR-0054-1134
CAM 9 POSITION
No cam or switching used
CAM 10 P-1365-546
Switch ASW-C2X
Switch Screw (2) MSSR-00540-1110
CAM 11 P-1365-574
Switch,
Top ASW-C1X-2
BottomASW-C1X-19
Switch Screw (2) MSSR-00540-1114
Switch Plate (10 used) P-137-5

BIG SHOW

CAM 1	
Switch,	
Top ASW-C3X-3	
Middle ASW-C2X-12	
Bottom ASW-C2X-3	
Switch Screw (2) MSSR-00540-1124	
CAM 2 P-1365-577	
Switch,	
Top 2 ASW-C1X-2	
Bottom ASW-C1X-1	
Switch Screw (2) MSSR-00540-1120	1
CAM 3 P-1365-564	
Switching same as with CAM 2	
CAM 4 P-1365-565	
Switching same as with CAM 2	
CAM 5 P-1365-566	
Switch,	
Top ASW-C2X-11	
Bottom	
Switch Screw (2) MSSR-00540-1114	
CAM 6 P-1365-567	
Switch,	
Top ASW-C2X-12	
MiddleASW-C2X-11	
Bottom	
Switch Screw (2) MSSR-00540-1120	
CAM 7 P-1365-568 Switch.	
, Top ASW-C2X-11	
Next 3 below ASW-C1X-2	
Bottom ASW-C1X-2	
Switch Screw (2) MSSR-00540-1130	
CAM 8	
Switch,	
Top 3 ASW-C2X-12	
Next below ASW-C2X-11	
BottomASW-C1X-1	
Switch Screw (2) MSSR-00540-1130	
CAM 9 POSITION	
Not used	
CAM 10 P-1365-546	
Switch ASW-C2X	
Switch Screw (2) MSSR-00540-1110	i
CAM 11 P-1365-574	
Switch	
Switch Screw (2) MSSR-00540-1108	
Switch Plate (10 used) P-137-5	

CHAMP

CAM 1	P-1365-537
Switch,	
Top	
Next 2 below	
Next below	
Bottom	
Switch Screw (2) I	
CAM 2	P-1365-5//
Switch,	40141.0414.0
Top 2	
Bottom	
Switch Screw (2) I	
CAM 3	, , F-1305-504
Top 3	45W C1 V 2
Bottom	
Switch Screw (2)	
CAM 4	
Switching same as with CAN	
CAM 5	
Switch,	1 -1303-300
Top	ASW-C2X-11
Middle	
Bottom,	
Switch Screw (2)	
CAM 6	
Switch,	
Тор	ASW-C2X-12
Next below	
Next 2 below	
Bottom	
Switch Screw (2)	
CAM 7	
Switch,	
Top	ASW-C2X-11
Next 4 below	
Bottom	
Switch Screw (2)	
CAM 8	
Switch,	
Top 3.,	ASW-C2X-12
Next below	ASW-C2X-11
Next below	ASW-C1X-2
Bottom	ASW-C1X-1
Switch Screw (2)	MSSR-00540-1134
CAM 9	P-1365-570
Switch	ASW-C1X-1
Switch Screw (2)	MSSR-00540-1108
CAM 10	P-1365-546
Switch,	
Top	ASW-C2X-12
Bottom	ASW-C2X
Switch Screw (2) N	
CAM 11	P-1365-574
Switch,	
Top	
Bottom	
Switch Screw (2) N	
Switch Plate (11 used)	P-137-5

TWIN WIN

CAM 1 P-1365-537
Switch,
Top
Next 2 below ASW-C2X-12
Bottom ASW-C2X-3
Switch Screw MSSR-00540-1122
CAM 2 P-1365-577
Switch,
Top 5
Bottom ASW-C1X-1
Switch Screw (2) MSSR-00540-1126
CAM 3 P-1365-564
Switch,
Top ASW-C1X-2
Bottom ASW-C1X-1
Switch Screw (2) MSSR-00540-1114
CAM 4
Switching same as with CAM 3
CAM 5 P-1365-566
Switch ASW-C2X
Switch Screw (2) MSSR-00540-1110
CAM 6 P-1365-567 Switch.
,
Top ASW-C2X-12
Bottom
Switch Screw (2) MSSR-00540-1114
CAM 7 P-1365-568
Switch,
Top ASW-C2X-11
Middle ASW-C1X-2
Bottom ASW-C1X-1
Switch Screw (2) MSSR-00540-1120
CAM 8 P-1365-569 Switch,
· ·
Top 2
Next below ASW-C2X-11
Bottom ASW-C1X-1
Switch Screw (2) MSSR-00540-1124
CAM 9
Switching same as with CAM 3
CAM 10
· · · · · · · · · · · · · · · · · · ·
Top 3 ASW-C2X-12
Next below ASW-C2X-11
Bottom ASW-C1X-1
Switch Screw (2) MSSR-00540-1130
CAM 11 P-1365-574 Switch,
Top 2 ASW-C1X-2
BottomASW-C1X-19
Switch Screw (2) MSSR-00540-1120
Switch Plate (11 used) P-137-5

CONTINUED ON NEXT PAGE

Switch Plate (11 used) P-137-5

SKY KINGS	
CAM 1 P-1365-537	
Switch,	
Top ASW-C3X-3	
Next 4 below ASW-C2X-12	
Bottom ASW-C2X-3	
Switch Screw (2) MSSR-00540-113	6
CAM 2	
Switch,	
Top 4	
Bottom	_
Switch Screw (2) MSSR-00540-113 CAM 3	U
Switch.	
Top 2 ASW-C1X-2	
Bottom ASW-C1X-1	
Switch Screw (2) MSSR-00540-112	o
CAM 4 P-1365-565	
Switch	
Top 3 ASW-C1X-2	
Bottom ASW-C1X-1	
Switch Screw (2) MSSR-00540-112	e
CAM 5	
Switch,	
Top ASW-C2X-11	
Next 2 below ASW-C1X-2	
Bottom ASW-C1X-1	_
Switch Screw (2) MSSR-00540-1120	6
CAM 6 P-1365-567 Switch.	
Top ASW-C2X-12	
Middle ASW-C2X-12	
Bottom	
Switch Screw (2) MSSR-00540-1120	0
CAM 7 P-1365-568	_
Switch,	
Top ASW-C2X-11	
Next 3 below ASW-C1X-2	
BottomASW-C1X-1	
Switch Screw (2) MSSR-00540-1130	0
CAM 8 P-1365-569	
Switch,	
Top 4	
Next below ASW-C2X-11	
BottomASW-C1X-1	_
Switch Screw (2) MSSR-00540-1136	5
CAM 9	
•	
Top ASW-C1X-2 Bottom	
Switch Screw (2) MSSR-00540-1114	1
CAM 10 P-1365-546	*
Switch,	
Top 2 ASW-C2X-12	
Bottom ASW-C2X	
Switch Screw (2) MSSR-00540-1120	0
CAM 11 P-1365-574	
Switch	
Switch Screw (2) MSSR-00540-1108	3

Switch Plate (11 used) P-137-5

CKA KINGC

AMIGO

AMIGO	
CAM 1 P-1365-537	
Switch,	
Top ASW-C3X-3	
Next 2 below ASW-C2X-12	
Next below ASW-C2X-11	
BottomASW-C1X	
Switch Screw (2) MSSR-00540-1132	
CAM 2 P-1365-577	
Switch,	
Top 2 ASW-C1X-2	
Bottom ASW-C1X-1	
Switch Screw (2) MSSR-00540-1120	
CAM 3 P-1365-564	
Switch,	
Top 3 ASW-C1X-2	
Bottom ASW-C1X-1	
Switch Screw (2) MSSR-00540-1126	
CAM 4 P-1365-565	
Switch,	
Top ASW-C2X-11	
Next 3 below ASW-C1X-2	
Bottom ASW-C1X-1	
Switch Screw (2) MSSR-00540-1126	
CAM 5 P-1365-566	
Switch,	
Top ASW-C2X-11	
Middle ASW-C1X-2	
Bottom ASW-C1X-1	
Switch Screw (2) MSSR-00540-1120	
CAM 6 P-1365-567	
Switch,	
Top ASW-C2X-12	
Next below ASW-C2X-11	
Next 2 below ASW-C1X-2	
BottomASW-C1X-1	
Switch Screw (2) MSSR-00540-1130	
CAM 7	
Switch,	
Top ASW-C2X-12	
Next below ASW-C2X-11	
Next 4 below ASW-C1X-2	
Bottom	
Switch Screw (2) MSSR-00540-1142	
CAM 8 P-1365-569	
Switch,	
Top 3	
Next below ASW-C2X-11	
Next below ASW-C1X-2	
Bottom ASW-C1X-1	
Switch Screw (2) MSSR-00540-1134	١
CAM 9	
Switch	_
Switch Screw (2) MSSR-00540-1108	5
CAM 10 P-1365-546 Switch	
TopASW-C2X-12	
Bottom	
CAM 11	•
Switch,	
Top ASW-C1X-2	
Bottom	
Switch Caron (2) MSSP 00540 111/	•

DELTA QUEEN

CAM 1	P-1365-537
Switch,	1014 004 0
Top	
	ASW-C2X-12
Bottom	
Switch Screw (2)MSSR	
CAM 2	P-1365-577
Switch,	A 0141 0 4 11 0
Top 4	
Bottom	
Switch Screw (2) MSSR	
CAM 3	P-1365-564
Switch,	ACW 01 V 2
Top	
Bottom	
Switch Screw (2) MSSR	
CAM 4	
Switching same as with CAM 2	
CAM 5	P-1365-566
Switch,	
Top	
Next Below	
Next 3 below	
Bottom	
Switch Screw (2) MSSR	
CAM 6	P-1365-567
Switch,	
Top 2	
Next below	
Next below	
Bottom	
Switch Screw (2) MSSR	
CAM 7	P-1365-568
Switch,	
Top	. ASW-C2X-11
Next 3 below	. ASW-C1X-2
Bottom	. ASW-C1X-1
Switch Screw (2) MSSF	
CAM 8	. P-1 36 5-569
Switch,	
Top 5	
Next below	
Bottom	
Switch Screw (2) MSSF	
CAM 9	. P-1365-570
Switch,	
Top 2	
Bottom	. ASW-C1X-1
Switch Screw (2) MSSF	
CAM 10	. P-1365-546
Switch,	
Top 2	
Bottom	
Switch Screw (2) MSSF	
CAM 11	
Switch	
Switch Screw (2) MSSF	
CAM 12	
Switching same as with CAM	
Switch Plate (12 used)	. P-137-5

Switch Screw (2) MSSR-00540-1114 Switch Plate (11 used) P-137-5

ROGO

Switch,	CAM 1 P-1365-537
Next 2 below ASW-C2X-12 Next below ASW-C2X-11 Bottom ASW-C1X Switch Screw (2) MSSR-00540-1132 CAM 2 P-1365-577 Switch, Top 3 ASW-C1X-2 Bottom ASW-C1X-1 Switch Screw (2) MSSR-00540-1124 CAM 3 P-1365-564 Switching same as with CAM 2 CAM 4 CAM 4 P-1365-565 Switch, Top Top ASW-C2X-11 Next 2 below ASW-C1X-2 Bottom ASW-C1X-1 Switch Screw (2) MSSR-00540-1124 CAM 5 P-1365-566 Switching same as with CAM 4 CAM 6 CAM 6 P-1365-567 Switch, Top 2 ASW-C2X-11 Next below ASW-C1X-2 Bottom ASW-C1X-2 Bottom ASW-C1X-1 Switch Screw (2) MSSR-00540-1130 CAM 7 P-1365-568 Switch, Top 3 ASW-C2X-12 Next below	Switch,
Next below ASW-C2X-11 Bottom ASW-C1X Switch Screw (2) MSSR-00540-1132 CAM 2 P-1365-577 Switch, P-1365-577 Switch, Top 3 ASW-C1X-2 Bottom ASW-C1X-1 Switch Screw (2) MSSR-00540-1124 CAM 3 P-1365-564 Switching same as with CAM 2 CAM 4 CAM 4 P-1365-565 Switch, Top Top ASW-C2X-11 Next 2 below ASW-C1X-2 Bottom ASW-C1X-1 Switch Screw (2) MSSR-00540-1124 CAM 5 P-1365-566 Switching same as with CAM 4 CAM 6 P-1365-567 Switch, Top 2 ASW-C2X-12 Next below ASW-C1X-2 Bottom ASW-C1X-1 Switch Screw (2) MSSR-00540-1130 CAM 7 P-1365-568 Switching same as with CAM 4 CAM 8 CAM 8 P-1365-569 Switch, Top 3 ASW-C2X-12 </td <td>Top ASW-C3X-3</td>	Top ASW-C3X-3
Bottom ASW-C1X Switch Screw (2) MSSR-00540-1132 CAM 2 . P-1365-577 Switch, Top 3 . ASW-C1X-2 Bottom . ASW-C1X-1 Switch Screw (2) MSSR-00540-1124 CAM 3 . P-1365-564 Switching same as with CAM 2 CAM 4 . P-1365-565 Switch, Top . ASW-C2X-11 Next 2 below . ASW-C1X-2 Bottom . ASW-C1X-2 Bottom . ASW-C1X-2 Bottom . ASW-C1X-2 Bottom . ASW-C1X-1 Switch Screw (2) MSSR-00540-1124 CAM 5 . P-1365-566 Switching same as with CAM 4 CAM 6 . P-1365-567 Switch, Top 2 . ASW C2X-12 Next below . ASW-C1X-1 Switch Screw (2) MSSR-00540-1130 CAM 7 . P-1365-568 Switching same as with CAM 4 CAM 8 . P-1365-568 Switching same as with CAM 4 CAM 8 . P-1365-569 Switch, Top 3 . ASW-C2X-12 Next below . ASW-C1X-1 Switch Screw (2) MSSR-00540-1130 CAM 7 . P-1365-568 Switching same as with CAM 4 CAM 8 . P-1365-569 Switch, Top 3 . ASW-C2X-12 Next below . ASW-C1X-2 Bottom . ASW-C1X-1 Switch Screw (2) MSSR-00540-1140 CAM 9 POSITION . NOT USED CAM 10 . P-1365-546 Switch, Top 2 . ASW-C2X-12 Bottom . ASW-C1X-2 Bottom . ASW-C1X-1	Next 2 below, ASW-C2X-12
Switch Screw (2)	Next below ASW-C2X-11
Switch Screw (2)	
CAM 2	
Switch,	
Top 3	
Bottom ASW-C1X-1 Switch Screw (2) MSSR-00540-1124 CAM 3 P-1365-564 Switching same as with CAM 2 CAM 4 P-1365-565 Switch, Top ASW-C2X-11 Next 2 below ASW-C1X-2 Bottom ASW-C1X-1 Switch Screw (2) MSSR-00540-1124 CAM 5 P-1365-566 Switching same as with CAM 4 CAM 6 P-1365-567 Switch, Top 2 ASW C2X-12 Next below ASW-C1X-2 Bottom ASW-C1X-1 Switch Screw (2) MSSR-00540-1130 CAM 7 P-1365-568 Switching same as with CAM 4 CAM 8 P-1365-568 Switching same as with CAM 4 CAM 7 P-1365-568 Switch Screw (2) MSSR-00540-1130 CAM 7 P-1365-568 Switching same as with CAM 4 CAM 8 P-1365-569 Switch, Top 3 ASW-C2X-12 Next below ASW-C2X-11 Next below ASW-C2X-12 Next below ASW-C2X-12 Next below ASW-C1X-2 Bottom ASW-C1X-1 Switch Screw (2) MSSR-00540-1142 CAM 9 POSITION NOT USED CAM 10 P-1365-546 Switch, Top ASW-C2X Switch Screw (2) MSSR-00540-1120 CAM 11 P-1365-574 Switch Top ASW-C1X-2 Bottom ASW-C2X Switch Screw (2) MSSR-00540-1114	= · · · ·
Switch Screw (2)	
CAM 3	
Switching same as with CAM 2 CAM 4	
CAM 4	
Switch,	
Top ASW-C2X-11 Next 2 below ASW-C1X-2 Bottom ASW-C1X-1 Switch Screw (2) MSSR-00540-1124 CAM 5 P-1365-566 Switching same as with CAM 4 CAM 6 CAM 6 P-1365-567 Switch, Top 2 Next below ASW-C2X-12 Next below ASW-C1X-2 Bottom ASW-C1X-1 Switch Screw (2) MSSR-00540-1130 CAM 7 P-1365-568 Switching same as with CAM 4 CAM 8 CAM 8 P-1365-569 Switch, Top 3 ASW-C2X-12 Next below ASW-C2X-12 Next below ASW-C1X-2 Bottom ASW-C1X-2 Bottom ASW-C1X-1 Switch Screw (2) MSSR-00540-1120 CAM 11 P-1365-574 Switch, Top ASW-C1X-2 Bottom ASW-C1X-2 Bottom ASW-C2X-12 Bottom ASW-C2X-12 Bottom ASW-C2X-12	
Next 2 below ASW-C1X-2 Bottom ASW-C1X-1 Switch Screw (2) MSSR-00540-1124 CAM 5 P-1365-566 Switching same as with CAM 4 CAM 6 CAM 6 P-1365-567 Switch, Top 2 Next below ASW-C2X-12 Next below ASW-C1X-2 Bottom ASW-C1X-1 Switch Screw (2) MSSR-00540-1130 CAM 7 P-1365-568 Switching same as with CAM 4 CAM 8 CAM 8 P-1365-569 Switch, Top 3 ASW-C2X-12 Next below ASW-C2X-12 Next below ASW-C1X-2 Bottom ASW-C1X-2 Bottom ASW-C1X-1 Switch Screw (2) MSSR-00540-1120 CAM 11 P-1365-574 Switch, Top ASW-C1X-2 Bottom ASW-C1X-2 Bottom ASW-C1X-2 Bottom ASW-C2X Switch, Top ASW-C1X-2 Bottom ASW-C1	•
Bottom ASW-C1X-1 Switch Screw (2) MSSR-00540-1124 CAM 5 P-1365-566 Switching same as with CAM 4 CAM 6 P-1365-567 Switch, Top 2 ASW C2X-12 Next below ASW-C2X-11 Next below ASW-C1X-2 Bottom ASW-C1X-1 Switch Screw (2) MSSR-00540-1130 CAM 7 P-1365-568 Switching same as with CAM 4 CAM 8 P-1365-569 Switch, Top 3 ASW-C2X-12 Next below ASW-C2X-12 Next below ASW-C1X-2 Bottom ASW-C1X-2 Switch Screw (2) MSSR-00540-1142 CAM 9 POSITION NOT USED CAM 10 P-1365-546 Switch, Top.2 ASW-C2X-12 Bottom ASW-C2X-12 Bottom ASW-C2X-12 CAM 10 P-1365-546 Switch, Top.2 ASW-C2X-12 Bottom ASW-C1X-2 Bottom ASW-C1X-2 Bottom ASW-C1X-2 Bottom ASW-C2X Switch Screw (2) MSSR-00540-1114	
Switch Screw (2) MSSR-00540-1124 CAM 5 P-1365-566 Switching same as with CAM 4 CAM 6 P-1365-567 Switch, Top 2 ASW C2X-12 Next below ASW-C2X-11 Next below ASW-C1X-2 Bottom ASW-C1X-1 Switch Screw (2) MSSR-00540-1130 CAM 7 P-1365-568 Switching same as with CAM 4 CAM 8 P-1365-569 Switch, Top 3 ASW-C2X-12 Next below ASW-C2X-11 Next below ASW-C1X-2 Bottom ASW-C1X-2 Bottom ASW-C1X-2 Switch Screw (2) MSSR-00540-1142 CAM 9 POSITION NOT USED CAM 10 P-1365-546 Switch, Top.2 ASW-C2X-12 Bottom ASW-C2X Switch Screw (2) MSSR-00540-1120 CAM 11 P-1365-574 Switch, Top ASW-C1X-2 Bottom ASW-C1X-2 Bottom ASW-C1X-2 Bottom ASW-C2X Switch Screw (2) MSSR-00540-11140 Switch, Top ASW-C1X-2 Bottom ASW-C1X-2 Bottom ASW-C1X-2 Bottom ASW-C2X Switch Screw (2) MSSR-00540-1114	Next 2 below ASW-C1X-2
CAM 5	Bottom ASW-C1X-1
Switching same as with CAM 4 CAM 6	Switch Screw (2) MSSR-00540-1124
CAM 6	CAM 5
Switch,	Switching same as with CAM 4
Top 2 ASW C2X-12 Next below ASW-C2X-11 Next below ASW-C1X-2 Bottom ASW-C1X-1 Switch Screw (2) MSSR-00540-1130 CAM 7 P-1365-568 Switching same as with CAM 4 CAM 8 CAM 8 P-1365-569 Switch, Top 3 Next below ASW-C2X-12 Next below ASW-C1X-2 Bottom ASW-C1X-2 Bottom ASW-O540-1142 CAM 9 POSITION NOT USED CAM 10 P-1365-546 Switch, Top.2 ASW-C2X-12 Bottom ASW-C2X Switch Screw (2) MSSR-00540-1120 CAM 11 P-1365-574 Switch, Top ASW-C1X-2 Bottom ASW-C1X-2 Bottom ASW-C1X-2 Bottom ASW-C1X-2 Bottom ASW-C1X-2 Bottom ASW-C1X-2 Bottom ASW-C2X Switch Top ASW-C1X-2	CAM 6 P-1365-567
Next below ASW-C2X-11 Next below ASW-C1X-2 Bottom ASW-C1X-1 Switch Screw (2) MSSR-00540-1130 CAM 7 P-1365-568 Switching same as with CAM 4 CAM 8 CAM 8 P-1365-569 Switch, Top 3 Next below ASW-C2X-12 Next below ASW-C1X-2 Bottom ASW-C1X-2 Bottom ASW-C1X-1 Switch Screw (2) MSSR-00540-1142 CAM 9 POSITION NOT USED CAM 10 P-1365-546 Switch, Top.2 ASW-C2X-12 Bottom ASW-C2X Switch Screw (2) MSSR-00540-1120 CAM 11 P-1365-574 Switch, Top ASW-C1X-2 Bottom ASW-C1X-2 Bottom ASW-C2X Switch, Top ASW-C1X-2 Bottom ASW-C1X-2 Bottom ASW-C1X-2 Bottom ASW-C2X Switch Top ASW-C	Switch,
Next below ASW-C2X-11 Next below ASW-C1X-2 Bottom ASW-C1X-1 Switch Screw (2) MSSR-00540-1130 CAM 7 P-1365-568 Switching same as with CAM 4 CAM 8 CAM 8 P-1365-569 Switch, Top 3 Next below ASW-C2X-12 Next below ASW-C1X-2 Bottom ASW-C1X-2 Bottom ASW-C1X-1 Switch Screw (2) MSSR-00540-1142 CAM 9 POSITION NOT USED CAM 10 P-1365-546 Switch, Top.2 ASW-C2X-12 Bottom ASW-C2X Switch Screw (2) MSSR-00540-1120 CAM 11 P-1365-574 Switch, Top ASW-C1X-2 Bottom ASW-C1X-2 Bottom ASW-C2X Switch, Top ASW-C1X-2 Bottom ASW-C1X-2 Bottom ASW-C1X-2 Bottom ASW-C2X Switch Top ASW-C	Top 2 ASW-C2X-12
Next below ASW-C1X-2 Bottom ASW-C1X-1 Switch Screw (2) MSSR-00540-1130 CAM 7 P-1365-568 Switching same as with CAM 4 P-1365-569 CAM 8 P-1365-569 Switch, ASW-C2X-12 Next below ASW-C2X-11 Next 2 below ASW-C1X-2 Bottom ASW-C1X-1 Switch Screw (2) MSSR-00540-1142 CAM 9 POSITION NOT USED CAM 10 P-1365-546 Switch, Top.2 ASW-C2X-12 Bottom ASW-C2X Switch Screw (2) MSSR-00540-1120 CAM 11 P-1365-574 Switch, Top ASW-C1X-2 Bottom ASW-C1X-2 Bottom ASW-C1X-2 Bottom ASW-C1X-2 Bottom ASW-C2X Switch Top ASW-C1X-2 Bottom ASW-C2X Switch Screw (2) MSSR-00540-1114	
Bottom ASW-C1X-1 Switch Screw (2) MSSR-00540-1130 CAM 7 P-1365-568 Switching same as with CAM 4 CAM 8 P-1365-569 Switch, Top 3 ASW-C2X-12 Next below ASW-C2X-11 Next 2 below ASW-C1X-2 Bottom ASW-C1X-1 Switch Screw (2) MSSR-00540-1142 CAM 9 POSITION NOT USED CAM 10 P-1365-546 Switch, Top.2 ASW-C2X-12 Bottom ASW-C2X-12 Switch Screw (2) MSSR-00540-1120 CAM 11 P-1365-574 Switch, Top ASW-C1X-2 Bottom ASW-C1X-2 Bottom ASW-C2X Switch, Top ASW-C1X-2 Bottom ASW-C2X Switch Screw (2) MSSR-00540-1114	
Switch Screw (2) MSSR-00540-1130 CAM 7 P-1365-568 Switching same as with CAM 4 CAM 8 P-1365-569 Switch,	
CAM 7	
Switching same as with CAM 4 CAM 8	
CAM 8 P-1365-569 Switch, Top 3 ASW-C2X-12 Next below ASW-C1X-2 Bottom ASW-C1X-1 Switch Screw (2) MSSR-00540-1142 CAM 9 POSITION NOT USED CAM 10 P-1365-546 Switch, Top.2 ASW-C2X-12 Bottom ASW-C2X-12 Bottom ASW-C2X Switch Screw (2) MSSR-00540-1120 CAM 11 P-1365-574 Switch, Top ASW-C2X Switch Switch, Top ASW-C1X-2 Bottom ASW-C2X Switch Screw (2) MSSR-00540-1114	
Switch, ASW-C2X-12 Next below ASW-C2X-11 Next 2 below ASW-C1X-2 Bottom ASW-C1X-1 Switch Screw (2) MSSR-00540-1142 CAM 9 POSITION NOT USED CAM 10 P-1365-546 Switch, Top.2 ASW-C2X-12 Bottom ASW-C2X Switch Screw (2) MSSR-00540-1120 CAM 11 P-1365-574 Switch, Top ASW-C1X-2 Bottom ASW-C2X Switch Screw (2) MSSR-00540-1114	
Top 3 ASW-C2X-12 Next below ASW-C2X-11 Next 2 below ASW-C1X-2 Bottom ASW-C1X-1 Switch Screw (2) MSSR-00540-1142 CAM 9 POSITION NOT USED CAM 10 P-1365-546 Switch, Top.2 ASW-C2X-12 Bottom ASW-C2X Switch Screw (2) MSSR-00540-1120 CAM 11 P-1365-574 Switch, Top ASW-C1X-2 Bottom ASW-C2X Switch Screw (2) MSSR-00540-1114	
Next below ASW-C2X-11 Next 2 below ASW-C1X-2 Bottom ASW-C1X-1 Switch Screw (2) MSSR-00540-1142 CAM 9 POSITION NOT USED CAM 10 P-1365-546 Switch, Top.2 ASW-C2X-12 Bottom ASW-C2X Switch Screw (2) MSSR-00540-1120 CAM 11 P-1365-574 Switch, Top ASW-C1X-2 Bottom ASW-C2X Switch Screw (2) MSSR-00540-1114	
Next 2 below ASW-C1X-2 Bottom ASW-C1X-1 Switch Screw (2) MSSR-00540-1142 CAM 9 POSITION NOT USED CAM 10 P-1365-546 Switch, Top.2 Bottom ASW-C2X-12 Bottom ASW-C2X Switch Screw (2) MSSR-00540-1120 CAM 11 P-1365-574 Switch, Top Top ASW-C1X-2 Bottom ASW-C2X Switch Screw (2) MSSR-00540-1114	
Bottom ASW-C1X-1 Switch Screw (2) MSSR-00540-1142 CAM 9 POSITION NOT USED CAM 10 P-1365-546 Switch, Top.2 ASW-C2X-12 Bottom ASW-C2X Switch Screw (2) MSSR-00540-1120 CAM 11 P-1365-574 Switch, Top ASW-C1X-2 Bottom ASW-C2X Switch Screw (2) MSSR-00540-1114	
Switch Screw (2) MSSR-00540-1142 CAM 9 POSITION NOT USED CAM 10 P-1365-546 Switch,	
CAM 9 POSITION NOT USED CAM 10 P-1365-546 Switch, Top.2 ASW-C2X-12 Bottom ASW-C2X Switch Screw (2) MSSR-00540-1120 CAM 11 P-1365-574 Switch, Top ASW-C1X-2 Bottom ASW-C2X Switch Screw (2) MSSR-00540-1114	
CAM 10	
Switch, Top.2 ASW-C2X-12 Bottom ASW-C2X Switch Screw (2) MSSR-00540-1120 CAM 11 P-1365-574 Switch, Top ASW-C1X-2 Bottom ASW-C2X Switch Screw (2) MSSR-00540-1114	
Top.2 ASW-C2X-12 Bottom ASW-C2X Switch Screw (2) MSSR-00540-1120 CAM 11 P-1365-574 Switch, Top ASW-C1X-2 Bottom ASW-C2X Switch Screw (2) MSSR-00540-1114	
Bottom ASW-C2X Switch Screw (2) MSSR-00540-1120 CAM 11 P-1365-574 Switch, ASW-C1X-2 Bottom ASW-C2X Switch Screw (2) MSSR-00540-1114	- ,
Switch Screw (2)	
CAM 11 P-1365-574 Switch, ASW-C1X-2 Bottom ASW-C2X Switch Screw (2) MSSR-00540-1114	
Switch, Top	
Top ASW-C1X-2 Bottom ASW-C2X Switch Screw (2) MSSR-00540-1114	CAM 11
Bottom ASW-C2X Switch Screw (2) MSSR-00540-1114	Switch,
Bottom ASW-C2X Switch Screw (2) MSSR-00540-1114	Top ASW-C1X-2
Switch Screw (2) MSSR-00540-1114	
Switch Plate (10 used) P-137-5	
	Switch Plate (10 used) P-137-5

BON VOYAGE

DOIL LOIVINGE	
CAM 1	P-1365-537
Switch,	
Top	ASW-C3X-2
Next below	ASW-C3X-3
Next 3 below	ASW-C2X-12
Bottom	ASW-C2X-3
Switch Screw (2)	
CAM 2	P-1365-577
Switch,	
Top 2	ASW-C1X-2
Bottom	ASW-C1X-1
Switch Screw (2)	
CAM 3	
Switch,	
Top 5	ASM C1V 2
Devises	ACM C1V 1
Bottom	MCCD COTAC 140C
Switch Screw (2)	
CAM 4	
Switching same as with	
	P-1365-566
Switch,	
Top	ASW-C2X-11
Next 3 below	ASW-C1X-2
Bottom	ASW-C1X-1
Switch Screw (2)	MSSR-00540-1130
CAM 6	P-1365-567
Switch,	
Top	ASW-C2X-11
Middle	ASW-C1X-2
Bottom	ASW-C1X-1
Switch Screw (2)	MSSR-00540-1120
CAM 7	
Switch,	
Top	ASM C2V 11
Neva 2 halana	ASW-CZX-11
Next 2 below	ASW-CTA-Z
Bottom	ASVV-CTX-T
Switch Screw (2)	MSSH-00540-1126
CAM 8	P-1365-569
Switch,	
Top 4	ASW-C2X-12
Next below	
Bottom	ASW-C1X-1
Switch Screw (2)	
CAM 9	P-1365-570
Switch,	
Top 3	ASW-C1X-2
Bottom	ASW-C1X-1
Switch Screw (2)	MSSR-00540-1126
CAM 10	P-1365-546
Switch.	
	ASW-C2X-12
Next below	ΛςΙΝ-C2¥ 11
Bottom	1 AGW-CZA-11
Switch Corner (2)	MCCD ODEAD 1120
Switch Screw (2)	
	P-1365-574
Switch	ASW-C1X-19
Switch Screw (2)	IVISSH-00540-1108

BOOMERANG

CAM 1	P-13	65-537
Switch,		
Тор	ASW	-3X-3
Next below		
Next below	ASW	-C2X-11
Bottom	ASIA	LC1X
Switch Screw (2)	MSSR.005/	10.1128
CAM 2	P.13	65-577
		03-377
Switch, Top 2	A C IA	C1Y.2
Top 2	ASV	1 C1 V 1
Bottom	MCCD OOE	10 1120
CAM 3	F-13	00-004
Switch,	A C1A	1 C1 V2
Top 3	ASV	1017
Bottom	MCCD OOF	1-UIX
Switch Screw (2)		
CAM 4	P-13	65-565
Switch,		
Top	ASV	I-C2X-11
Next 3 below	ASV	I-C1X-2
Bottom	ASV	I-C1X-1
Switch Screw (2)	MSSR-0054	10-1130
CAM 5	P-13	65-566
Switch,		
Top		
Middle	ASV	I-C1X-2
Bottom	ASV	I-C1X-1
Switch Screw (2)	MSSR-005	40-1120
CAM 6	P-13	65-567
Switch,		
Top	ASV	V-C2X-12
Next Below	ASV	V-C2X-11
Next 2 below	ASV	V-C1X-2
Bottom	ASV	V-C1X-1
Switch Screw (2)	MSSR-005	40-1130
CAM 7	P-13	65-568
Switch,		
Top	ASV	V-C2X-11
Next 4 below	ASV	V-C1X-2
Bottom	ASV	V-C1X-1
Switch Screw (2)	MSSR-005	40-1136
CAM 8	P-13	65-569
Switch,		
Top 3	ASV	V-C2X-12
Next below	ASV	V-C2X-11
Next below	ASV	V-C1X-2
Bottom	ASV	V-C1X-1
Switch Screw (2)	.MSSR-005	40-1134
CAM 9	P-13	365-570
Switch	ASV	V-C1X-1
Switch Screw (2)	MSSR-005	40-1108
ĆAM 10	P-13	365-546
Switch,		
Top	ASV	V-C2X-12
Bottom	ASV	V-C2X
Switch Screw (2)	MSSR-005	40-1114
CAM 11	P-13	365-574
Switch,		
Top	ASV	V-C1X-2
Bottom	ASV	V-C1X-19
Switch Screw (2)	MSSR-005	40-1114
Switch Plate (11 used)	P-13	37-5

CONTINUED ON NEXT PAGE

Switch Plate (11 used) P-137-5

FLICKER

Switch, Top ASW-C3X-3 Middle ASW-C2X-12 Bottom..... ASW-C2X-3 Switch Screw (2) . . . MSSR-00540-1124 Switch, Bottom ASW-C1X-1 Switch Screw (2) . . . MSSR-00540-1120 Switching same as with CAM 2 Switching same as with CAM 2 Switch, Top ASW-C2X-11 Bottom..... ASW-C1X-1 Switch Screw (2) . . . MSSR-00540-1114 Switch, Top ASW-C2X-12 Middle ASW-C2X-11 Bottom..... ASW-C1X-1 Switch Screw (2) MSSR-00540-1120 Switch. Top ASW-C2X-11 Next 3 below ASW-C1X-2 Bottom..... ASW-C1X-1 Switch Screw (2) \dots MSSR-00540-1130 Switch. Top 3..... ASW-C2X-12 Bottom..... ASW-C1X-1 Switch Screw (2) . . . MSSR-00540-1130 Switch ASW-C1X-1 Switch Screw (2) MSSR-00540-1110 CAM 10 P-1365-546 Bottom..... ASW-C2X Switch Screw (2) MSSR-00540-1114 CAM 11 P-1365-574 Switch Screw (2) MSSR-00540-1108 Switch Plate (11) P-137-5

AIR ACES

///// // //	
CAM 1	P-1365-537
	VCINI CSA S
Тор	ASVV-U3X-3
Next Below	ASW-C2X-12
Next below	ASW-C2X-11
Bottom	
Switch Screw (2)	
CAM 2	P-1365-577
Switch,	
Top 4	ASW-C1X-2
Bottom	ASW-C1X-1
Switch Screw (2)	MSSR-00540-1130
CAM 3	P-1365-564
Switch,	
Top 3	ASW-C1X-2
Bottom	
Switch Screw (2)	
CAM 4	
Switch,	
	ASW-C2X-11
Next 3 below	
Bottom	MACCO COE AO 4420
Switch Screw (2)	NISSK-00540-1130
CAM 5	P-1365-566
Switch,	
Тор	ASW-C2X-11
Middle . ,	ASW-C1X-2
Bottom	ASW-C1X-1
Switch Screw (2)	
CAM 6	P-1365-567
Switch,	
Top	ASW-C2X-12
Next below	ASW-C2X-11
Next 2 below	ASW-C1X-2
Bottom	ASW-C1X-1
Switch Screw (2)	MSSR-00540-1130
CAM 7	P-1365-568
Switching same as with	CAM 4
CAM 8	P-1365-569
Switch,	, 1 - 1000 000
	ASW-C2X-12
North ladau	A CIM C2V 11
Next below	ASW-C2X-11
Next below	ASW-C1X-2
Bottom	ASW-CTX-1
Switch Screw (2)	MSSR-00540-1134
CAM 9	P-1365-564
Switch	ASW-C10-11
Switch Screw (2)	MSSR-00540-1108
CAM 10	, P-1365-546
Switch,	
Top	ASW-C2X-12
Bottom	ASW-C2X
Switch Screw (2)	MSSR-00540-1114
CAM 11	P-1365-574
Switch,	
	ASW-C1X-2
Bottom	ASW-C1X-19
Switch Screw (2)	MSSR-00540-1114
Switch Sciew (2)	D 127 6

KNOCKOUT

MIOCHOOI
CAM 1 P-1365-537
Switch,
Top ASW-C3X-3
Next 2 below ASW-C2X-12
BottomASW-C2X-3
Switch Screw (2) MSSR-00540-1126
CAM 2 P-1365-577
Switch,
Top 2 ASW-C1X-2
BottomASW-C1X-1
Switch Screw (2) MSSR-00540-1120
CAM 3 P-1365-564
Switch,
Top ASW-C3X-2
Next 2 below ASW-C1X-2
Bottom ASW-C1X-1
Switch Screw (2) MSSR-0540-1126
CAM 4
Switch,
Top ASW-C2X-11
Next 2 below ASW-C1X-2
Bottom ASW-C1X-1
Switch Screw (2) MSSR-0540-1126
CAM 5 P-1365-566
Switching same as with CAM 4
CAM 6 P-1365-567
Switch,
Top ASW-C2X-12
Next below ASW-C2X-11
Next below ASW-C1X-2
Bottom
Switch Screw (2) MSSR-0540-1126
CAM 7 P-1365-568
Switch,
Top ASW-C2X-11
Next 3 below ASW-C1X-2
Bottom
Switch Screw (2) MSSR-00540-1130
CAM 8 P-1365-569
Switch,
Top 2 ASW-C2X-12
Next below ASW-C2X-11
Next below ASW-C1X-2
Bottom ASW-C1X-1
Switch Screw (2) MSSR-00540-1130
CAM 9
Switch,
Top ASW-C1X-2
Bottom ASW-C1X-1
Switch Screw (2) MSSR-00540-1114
CAM 10
Switch,
Top 2
Bottom ASW-C2X
Switch Screw (2) MSSR-00540-1120
CAM 11
Switch ASW-C1X-19
Switch Screw (2) MSSR-00540-1108
Switch Plate (11 used) P-137-5

Switch Plate (11) P-137-5

WIZARD

WIERNU
CAM 1 P-1365-537
Switch,
Top ASW-C3X-3
Next 3 below ASW-C2X-12
Next below ASW-C2X-11
Bottom ASW-C1X-10
Switch Screw (2) MSSR-00540-1140
CAM 2
Switch,
•
Top 2 ASW-C1X-2
Bottom, ASW-C1X-1
Switch Screw (2) MSSR-00540-1120
CAM 3 P-1365-564
Switch,
Top ASW-C3X-2
Next 4 below ASW-C1X-2
Bottom ASW-C1X-1
Switch Screw (2) MSSR-0540-1144
CAM 4 P-1365-565
Switch,
Top ASW-C2X-11
Next 5 below ASW-C1X-2
Bottom ASW-C1X-1
Switch Screw (2) MSSR-00540-1144
CAM 5 P-1365-566
Switching same as with CAM 4
CAM 6
Switch,
Top ASW-C2X-12
Next below ASW-C2X-11
Next 4 below ASW-C1X-2
BottomASW-C1X-1
Switch Screw (2) MSSR-00540-1144
CAM 7 P-1365-568
Switching same as with CAM 4
CAM 8 P-1365-569
Switch,
Top 2 ASW-C2X-12
Next below ASW-C2X-11
Next below, ASW-C1X-2
Bottom ASW-C1X-1
Switch Screw (2) MSSR-00540-1130
CAM 9 P-1365-570
Switch,
Top
Bottom ASW-C1X-1
Switch Screw (2) MSSR-00540-1114
CAM 10
Switch,
•
Top 3 ASW-C2X-12
Bottom ASW-C2X
Switch Screw (2) MSSR-00540-1126
CAM 11 P-1365-574
Switch,
Top ASW-C1X-2
Bottom ASW-C2X
Switch Screw (2) MSSR-00540-1114
Switch Plate (11 used) P-137-5

HI-DEAL

> 27.12
CAM 1
Top ASW-C3X-3
Next 5 below ASW-C2X-12
Bottom ASW-C2X-3 Switch Screw (2) MSSR-00540-1146
SWITCH SCIEW (2)
CAM 2 P-1365-577
Switch,
Top 4 ASW-C1X-2
Bottom ASW-C1X-1
Switch Screw (2) MSSR-00540-1132
CAM 3 P-1365-564
Switch,
Top ASW-C3X-2
Next 3 below ASW-C1X-2
Bottom ASW-C1X-1
Switch Screw (2) MSSR-00540-1132
CAM 4 P-1365-565
Switching same as with CAM 3
CAM 5 P-1365-566
Switching same as with CAM 3
-
CAM 6 P-1365-567
Switch,
Top ASW-C3X-3
Next below ASW-C2X-11
Next below ASW-C1X-2
Bottom ASW-C1X-1
Switch Screw (2) MSSR-00540-1126
CAM 7 P-1365-568
Switch,
Top ASW-C3X-2
Middle ASW-C1X-2
Bottom ASW-C1X-1
Switch Screw (2) MSSR-00540-1120
CAM 8 P-1365-569
Switch,
Top ASW-C3X-3
Next 5 below ASW-C2X-12
Bottom ASW-C2X
Switch Screw (2) MSSR-00540-1144
CAM 9 P-1365-570
Switch ASW-C1X-1
Switch Screw (2) MSSR-00540-1108
CAM 10 P-1365-546
Switch ASW-C2X
Switch Screw (2) MSSR-00540-1110
CAM 11 P-1365-574
Switch ASW-C1X-19
Switch Screw (2) MSSR-00540-1108
CAM 12
Switch,
•
Top 3 ASW-C3X-2
Bottom ASW-C3X-1
Switch Screw (2) MSSR-00540-1132 Switch Plate (12 used) P-137-5
Surrent District 13 Council D 197 E

CONTINUED ON NEXT PAGE

WHEN ORDERING PART,

SPECIFY PART NO. AND NAME OF GAME

BOW AND ARROW

CAM 1	
0	P-1365-537
Switch,	
·	ACM COV O
	ASW-C3X-3
Next 2 below	ASW-C2X-12
Next below	ASW-C2X-11
Bottom	
Switch Screw (2)	MSSR-00540-1132
CAM 2	P-1365-577
	1-1303-377
Switch,	
Top 5	ASW-C1X-2
	ASW-C1X-1
Switch Screw (2)	MSSR-00540-1136
CAM 3	P-1365-564
Switch,	
•	
Тор	ASW-C3X-2
Next 5 below	ASW-C1X-2
	ASW-C1X-1
Switch Screw (2)	. MSSR-00540-1144
CAM 4	P 1365 565
Switch,	
Top	ASW-C2X-11
	ASW-C1X-2
Bottom	ASW-C1X-1
Switch Screw (2)	. MSSR-00540-1142
• • •	
САМ 5	P-1365-566
Switch,	
Ton	ASW-C2X-11
Next 2 below	ASW-C1X-2
Bottom	ASW-C1X-1
Switch Screw (2)	
CAM 6	P-1365-567
Switch,	
,	
тор	ASW-C3X-3
Next below	ASW-C2X-11
Next 2 below	ASW-C1X-2
Bottom	ASW-C1X-1
Switch Screw (2)	. MSSR-00540-1132
CAM 7	
	F-1365-566
Switch,	
Top	ASW-C2X-11
	ASW-C1X-2
Bottom	ASW_C1Y_1
Switch Screw (2)	.MSSR-00540-1130
Switch Screw (2) CAM 8	.MSSR-00540-1130
Switch Screw (2)	.MSSR-00540-1130
Switch Screw (2) CAM 8	.MSSR-00540-1130
Switch Screw (2) CAM 8 Switch, Top 4	.MSSR-00540-1130 P-1365-569 ASW-C2X-12
Switch Screw (2) CAM 8 Switch, Top 4	.MSSR-00540-1130
Switch Screw (2)	.MSSR-00540-1130 P-1365-569 ASW-C2X-12 ASW-C2X-11
Switch Screw (2) CAM 8 Switch, Top 4 Next below Next below	.MSSR-00540-1130 P-1365-569 ASW-C2X-12 ASW-C2X-11 ASW-C1X-2
Switch Screw (2) CAM 8 Switch, Top 4 Next below Next below Bottom	.MSSR-00540-1130
Switch Screw (2) CAM 8 Switch, Top 4 Next below Next below	.MSSR-00540-1130
Switch Screw (2) CAM 8 Switch, Top 4 Next below Next below Bottom Switch Screw (2)	.MSSR-00540-1130P-1365-569ASW-C2X-12ASW-C2X-11ASW-C1X-2ASW-C1X-1 .MSSR-00540-1140
Switch Screw (2) CAM 8 Switch, Top 4 Next below Next below Bottom Switch Screw (2) CAM 9	.MSSR-00540-1130P-1365-569ASW-C2X-12ASW-C2X-11ASW-C1X-2ASW-C1X-1 .MSSR-00540-1140
Switch Screw (2) CAM 8 Switch, Top 4 Next below Bottom Switch Screw (2) CAM 9 Switch,	.MSSR-00540-1130
Switch Screw (2) CAM 8 Switch, Top 4 Next below Bottom Switch Screw (2) CAM 9 Switch,	.MSSR-00540-1130
Switch Screw (2) CAM 8 Switch, Top 4 Next below Bottom Switch Screw (2) CAM 9 Switch, Top 2	.MSSR-00540-1130
Switch Screw (2) CAM 8 Switch, Top 4 Next below Bottom. Switch Screw (2) CAM 9 Switch, Top 2 Bottom	.MSSR-00540-1130
Switch Screw (2) CAM 8 Switch, Top 4 Next below Bottom Switch Screw (2) CAM 9 Switch, Top 2	.MSSR-00540-1130
Switch Screw (2) CAM 8 Switch, Top 4 Next below Bottom Switch Screw (2) CAM 9 Switch, Top 2 Bottom Switch Screw (2)	.MSSR-00540-1130
Switch Screw (2) CAM 8 Switch, Top 4 Next below Bottom Switch Screw (2) CAM 9 Switch, Top 2 Bottom Switch Screw (2) CAM 10	.MSSR-00540-1130
Switch Screw (2) CAM 8 Switch, Top 4 Next below Bottom Switch Screw (2) CAM 9 Switch, Top 2 Bottom Switch Screw (2)	.MSSR-00540-1130
Switch Screw (2) CAM 8 Switch, Top 4 Next below Next below Switch Screw (2) CAM 9 Switch, Top 2 Bottom Switch Screw (2) CAM 10 Switch,	.MSSR-00540-1130
Switch Screw (2) CAM 8 Switch, Top 4 Next below Bottom Switch Screw (2) CAM 9 Switch, Top 2 Bottom Switch Screw (2) CAM 10 Switch, Top	.MSSR-00540-1130
Switch Screw (2) CAM 8 Switch, Top 4 Next below Next below Bottom Switch Screw (2) CAM 9 Switch, Top 2 Bottom Switch Screw (2) CAM 10 Switch, Top Bottom Bottom	.MSSR-00540-1130
Switch Screw (2) CAM 8 Switch, Top 4 Next below Bottom Switch Screw (2) CAM 9 Switch, Top 2 Bottom Switch Screw (2) CAM 10 Switch, Top Switch, Top Switch, Top Switch, Switch, Switch, Top Switch Screw (2)	.MSSR-00540-1130
Switch Screw (2) CAM 8 Switch, Top 4 Next below Bottom Switch Screw (2) CAM 9 Switch, Top 2 Bottom Switch Screw (2) CAM 10 Switch, Top Switch, Top Switch, Top Switch, Switch, Switch, Top Switch Screw (2)	.MSSR-00540-1130
Switch Screw (2) CAM 8 Switch, Top 4 Next below Bottom Switch Screw (2) CAM 9 Switch, Top 2 Bottom Switch Screw (2) CAM 10 Switch, Top Switch, Top Switch, Switch, Switch Screw (2) CAM 10 Switch, Top Switch, Top Switch, Top Switch, Top Switch Screw (2)	.MSSR-00540-1130
Switch Screw (2) CAM 8 Switch, Top 4 Next below Bottom Switch Screw (2) CAM 9 Switch, Top 2 Bottom Switch Screw (2) CAM 10 Switch, Top Switch, Top Switch, Switch, Top Switch, Switch, Top Bottom Switch, Switch, Switch, Top Bottom Switch, Top Bottom Switch, Top Bottom Switch Screw (2) CAM 11 Switch,	.MSSR-00540-1130
Switch Screw (2) CAM 8 Switch, Top 4 Next below Bottom Switch Screw (2) CAM 9 Switch, Top 2 Bottom Switch Screw (2) CAM 10 Switch, Top Switch, Top Switch, Switch, Top Switch, Switch, Top Bottom Switch, Switch, Switch, Top Bottom Switch, Top Bottom Switch, Top Bottom Switch Screw (2) CAM 11 Switch,	.MSSR-00540-1130
Switch Screw (2) CAM 8 Switch, Top 4 Next below Bottom Switch Screw (2) CAM 9 Switch, Top 2 Bottom Switch Screw (2) CAM 10 Switch, Top Bottom Switch, Top Bottom Switch, Top Bottom Switch, Top Bottom Switch, Top Switch Screw (2) CAM 11 Switch, Top Switch,	.MSSR-00540-1130
Switch Screw (2) CAM 8 Switch, Top 4 Next below Next below Bottom Switch Screw (2) CAM 9 Switch, Top 2 Bottom Switch Screw (2) CAM 10 Switch, Top Bottom Switch Bottom Switch Switch Sowitch Bottom Switch Switch Sowitch Bottom Switch Sowitch Switch Bottom Switch Switch Bottom Switch Switch Bottom Bottom	.MSSR-00540-1130
Switch Screw (2) CAM 8 Switch, Top 4 Next below Bottom Switch Screw (2) CAM 9 Switch, Top 2 Bottom Switch Screw (2) CAM 10 Switch, Top Bottom Switch, Top Bottom Switch, Top Bottom Switch, Top Bottom Switch, Top Switch Screw (2) CAM 11 Switch, Top Switch,	.MSSR-00540-1130
Switch Screw (2) CAM 8 Switch, Top 4 Next below Bottom Switch Screw (2) CAM 9 Switch, Top 2 Bottom Switch Screw (2) CAM 10 Switch, Top Bottom Switch Screw (2) CAM 11 Switch Screw (2) CAM 11 Switch, Top Bottom Switch Screw (2) CAM 11 Switch, Top Bottom Switch, Top Switch, Top Switch, Top Switch, Top Switch,	.MSSR-00540-1130
Switch Screw (2) CAM 8 Switch, Top 4 Next below Next below Bottom Switch Screw (2) CAM 9 Switch, Top 2 Bottom Switch Screw (2) CAM 10 Switch, Top Bottom Switch, Top Bottom Switch, Top Bottom Switch, Top Bottom Switch Screw (2) CAM 11 Switch, Top Switch, Top Switch Screw (2) CAM 12 Switch Switch Screw (2) CAM 11 Switch Switch Switch Screw (2) CAM 12 Switch S	.MSSR-00540-1130
Switch Screw (2) CAM 8 Switch, Top 4 Next below Next below Bottom Switch Screw (2) CAM 9 Switch, Top 2 Bottom Switch Screw (2) CAM 10 Switch, Top Bottom Switch Screw (2) CAM 11 Switch, Top Bottom Switch Screw (2) CAM 11 Switch, Switch, Switch, Switch, Switch, Switch Screw (2) CAM 11 Switch, Switch, Switch, Switch, Switch, Switch, Switch, Switch Switch Switch Switch Switch Switch Switch Switch, Switch,	.MSSR-00540-1130
Switch Screw (2) CAM 8 Switch, Top 4 Next below Next below Bottom Switch Screw (2) CAM 9 Switch, Top 2 Bottom Switch Screw (2) CAM 10 Switch, Top Bottom Switch Screw (2) CAM 11 Switch, Top Bottom Switch Screw (2) CAM 11 Switch, Switch, Switch, Switch, Switch, Switch Screw (2) CAM 11 Switch, Switch, Switch, Switch, Switch, Switch, Switch, Switch Switch Switch Switch Switch Switch Switch Switch, Switch,	.MSSR-00540-1130
Switch Screw (2) CAM 8 Switch, Top 4 Next below Bottom Switch Screw (2) CAM 9 Switch, Top 2 Bottom Switch Screw (2) CAM 10 Switch, Top Bottom Switch, Top Bottom Switch Screw (2) CAM 11 Switch, Top Bottom Switch Screw (2) CAM 12 Switch, Top Switch Screw (2) CAM 12 Switch, Top Switch Screw (2) CAM 12 Switch, Top	.MSSR-00540-1130
Switch Screw (2) CAM 8 Switch, Top 4 Next below Bottom Switch Screw (2) CAM 9 Bottom Switch, Top 2 Bottom Switch Screw (2) CAM 10 Switch, Top Bottom Switch, Top Bottom Switch, Top Bottom Switch Screw (2) CAM 11 Switch, Top Bottom Switch Screw (2) CAM 12 Switch, Top Switch, Top Bottom Switch Screw (2) CAM 12 Switch, Top Switch, Top Switch, Top Switch, Top Middle	.MSSR-00540-1130
Switch Screw (2) CAM 8 Switch, Top 4 Next below Bottom. Switch Screw (2) CAM 9 Switch, Top 2 Bottom Switch Screw (2) CAM 10 Switch, Top . Bottom Switch, Top . Bottom Switch Screw (2) CAM 11 Switch, Top. Bottom Switch Screw (2) CAM 12 Switch, Top Middle Bottom	.MSSR-00540-1130
Switch Screw (2) CAM 8 Switch, Top 4 Next below Bottom. Switch Screw (2) CAM 9 Switch, Top 2 Bottom Switch Screw (2) CAM 10 Switch, Top . Bottom Switch, Top . Bottom Switch Screw (2) CAM 11 Switch, Top. Bottom Switch Screw (2) CAM 12 Switch, Top Middle Bottom	.MSSR-00540-1130
Switch Screw (2) CAM 8 Switch, Top 4 Next below Bottom Switch Screw (2) CAM 9 Bottom Switch, Top 2 Bottom Switch Screw (2) CAM 10 Switch, Top Bottom Switch, Top Bottom Switch, Top Bottom Switch Screw (2) CAM 11 Switch, Top Bottom Switch Screw (2) CAM 12 Switch, Top Switch, Top Bottom Switch Screw (2) CAM 12 Switch, Top Switch, Top Switch, Top Switch, Top Middle	.MSSR-00540-1130

FLIP-FLOP

CAM 1 P-1365-537	
Switch,	
Top ASW-C3X-3	
Next 4 below ASW-C2X-12	!
Next below ASW-C2X-11	
BottomASW-C1X	
Switch Screw (2)MSSR-00540-1142	
CAM 2 P-1365-577	
Switch,	
Top 2 ASW-C1X-2	
Bottom ASW-C1X-1	
Switch Screw (2) MSSR-00540-1120	
CAM 3 P-1365-564	
Switch,	
Top ASW-C3X-2	
Next 4 below ASW-C1X-2	
Bottom ASW-C1X-1	
Switch Screw (2) MSSR-00540-1138	
CAM 4	
Switch,	
Top ASW-C2X-11	
Next 5 below ASW-C1X-2	
Bottom ASW-C1X-1	
Switch Screw (2) MSSR-00540-1142	
CAM 5 P-1365-566	
Switch.	
Top ASW-C2X-11	
Next 3 below ASW-C1X-2	
Bottom ASW-C1X-1	
Switch Screw (2) MSSR-00540-1130	
CAM 6 P-1365-567	
Switch,	
Top ASW-C2X-12	,
Next below ASW-C2X-11	
Next 3 below ASW-C1X-2	
Bottom ASW-C1X-1	
Switch Screw (2) MSSR-00540-1136	
CAM 7 P-1365-568	
Switching same as with CAM 4	
CAM 8 P-1365-569	
Switch,	
Top 3 ASW-C2X-12	
Next below ASW-C2X-11	
Next below ASW-C1X-2	
Bottom ASW-C1X-1	
Switch Screw (2) MSSR-00540-1134	
CAM 9 P-1365-570	
Switch ASW-C1X-1	
Switch Screw (2) MSSR-00540-1108	
CAM 10	
Switch,	
Top ASW-C2X-12	2
Bottom ASW-C2X	
Switch Screw (2) MSSR-00540-1114	
CAM 11	
Switch,	
Top ASW-C1X-2	
Bottom)
Switch Screw (2) MSSR-00540-1114	
CAM 12	
Switch,	
Top 2 ASW-C3X-2	
Bottom ASW-C1X-1	
Switch Screw (2) MSSR-00540-1122	
Switch Screw (2) MSSR-00540-1122 Switch Plate (12 used) P-137-5	

CAM 1	P-1365-537
Switch,	
Top	ASW-C3X-2
Next below	ASW-C3X-3
Next below	
Bottom	
Switch Screw (2)	
CAM 2	
Switch,	
Top 2	ASW-C1X-2
	ASW-C1X-1
Switch Screw (2)	
CAM 3	
Switch,	
	ASW-C3X-2
Middle	
Bottom	
Switch Screw (2)	
CAM 4	r-1365-565
Switch,	ACW 00V 11
	ASW-C2X-11
Bottom	
Switch Screw	
CAM 5	P-1365-566
Switch,	
	ASW-C3X-2
Bottom	
Switch Screw (2)	
CAM 6	P-1365-567
Switch,	
Top 2	ASW-C3X-2
Bottom	ASW-C1X-1
Switch Screw (2)	. MSSR-00540-1120
CAM 7	P-1365-568
Switching same as with	
CAM 8	P-1365-569
Switch,	
Top 2	ASW-C2X-12
Next below	
Bottom	
Switch Screw (2)	
CAM 9	
Switch	
Switch Screw (2)	
CAM 10	
Switch Screw (2)	ASW-C2X
CAM 11	
Switch Screw (2)	
Switch Plate (11)	P137-5

HOKUS POKUS OLD CHICAGO

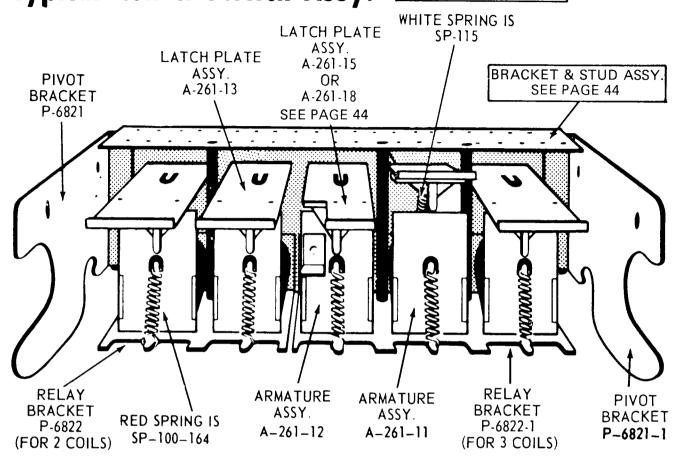
CAM 1	P-1365-537
Switch,	
Top 2	
Next below	ASW-C3X-3
Bottom	ASW-C2X-2
Switch Screw (2)	
CAM 2	P-1365-577
Switch,	
Тор 3	ASW.C1X-2
Bottom	ASW-C1X-1
Switch Screw (2)	. MSSR-00540-1124
CAM 3	P-1365-564
Switch,	
Тор	ASW-C3X-2
Next 4 below	ASW-C1X-2
Bottom	
Switch Screw (2)	. MSSR-00540-1138
CAM 4	P-1365-565
Switch,	
•	
Тор	ASW-C2X-11
Next 3 below	ASW-C1X-2
Bottom	
Switch Screw (2)	. MSSR-00540-1130
CAM 5 ,	P-1365-566
Switch,	
Top	ASW-C2X-11
Middle	ASW-C1X-2
	ASW-C1X-1
Switch Screw (2)	. MSSR-00540-1118
CAM 6	P-1365-567
Switch.	
Top 2	ASW-C3X-2
Next 2 below	ASW-C1X-2
Bottom	
Switch Screw (2)	. MSSR-00540-1132
CAM 7	P-1365-568
Switch,	
Тор	ASW-C2X-11
Next 2 below	ASW-C1X-2
Bottom	
CAM 8	. MSSR-00540-1124
Switch,	
•	P-1365-5 6 9
Тор	P-1365-569
Тор	P-1365-5 6 9
Top	P-1365-569 ASW-C3X-3 ASW-C2X-12
Top	P-1365-569 ASW-C3X-3 ASW-C2X-12 ASW-C2X-11
Top Next 2 below Next below Bottom	
Top Next 2 below Next below Bottom Switch Screw (2)	P-1365-569 ASW-C3X-3 ASW-C2X-12 ASW-C2X-11 ASW-C1X-1 ASW-C1X-1
Top Next 2 below Next below Bottom	P-1365-569 ASW-C3X-3 ASW-C2X-12 ASW-C2X-11 ASW-C1X-1 ASW-C1X-1
Top Next 2 below Next below Bottom Switch Screw (2) CAM 9	P-1365-569 ASW-C3X-3 ASW-C2X-12 ASW-C2X-11 ASW-C1X-1 ASW-C1X-1
Top Next 2 below Next below Bottom Switch Screw (2) CAM 9 Switch,	P-1365-569 ASW-C3X-3 ASW-C2X-12 ASW-C2X-11 ASW-C2X-11 ASW-C1X-1 MSSR-00540-1130 P-1365-570
Top Next 2 below Next below Bottom Switch Screw (2) CAM 9 Switch, Top	
Top Next 2 below Next below Bottom Switch Screw (2) CAM 9 Switch,	
Top Next 2 below Next below Bottom Switch Screw (2) Switch, Top Bottom	
Top Next 2 below Next below Bottom Switch Screw (2) Switch, Top Bottom Switch Screw (2).	
Top Next 2 below Next below Bottom Switch Screw (2) CAM 9 Switch, Top Bottom Switch Screw (2) CAM 10	
Top Next 2 below Next below Bottom Switch Screw (2) Switch, Top Bottom Switch Screw (2).	
Top Next 2 below Next below Bottom Switch Screw (2) CAM 9 Switch, Top Bottom Switch Screw (2) CAM 10 Switch,	
Top Next 2 below Next below Bottom Switch Screw (2) CAM 9 Switch, Top Bottom Switch Screw (2) CAM 10 Switch, Top Switch,	
Top Next 2 below Next below Bottom Switch Screw (2) CAM 9 Switch, Top Bottom Switch Screw (2) CAM 10 Switch, Top Bottom Switch Someth	
Top Next 2 below Next below Bottom Switch Screw (2) CAM 9 Switch, Top Bottom Switch Screw (2) CAM 10 Switch, Top Bottom Switch	
Top Next 2 below Next below Bottom Switch Screw (2) CAM 9 Switch, Top Bottom Switch Screw (2) CAM 10 Switch, Top Bottom Switch Someth	
Top Next 2 below Next below Bottom Switch Screw (2) CAM 9 Switch, Top Bottom Switch Screw (2) CAM 10 Switch, Top Bottom Switch Switch Switch CAM 10 Switch Switch Switch CAM 10 Switch CAM 10 Switch CAM 10 Switch Switch CAM 10	
Top Next 2 below Next below Bottom Switch Screw (2) CAM 9 Switch, Top Bottom Switch Screw (2) CAM 10 Switch, Top. Bottom Switch Switch CAM 10 Switch	
Top Next 2 below Next below Bottom Switch Screw (2) CAM 9 Switch, Top Bottom Switch Screw (2) CAM 10 Switch, Top. Bottom Switch Switch Top. Bottom Switch Top. Bottom Switch Top. Bottom Switch Screw (2) CAM 11 Switch, Top.	
Top Next 2 below Next below Bottom Switch Screw (2) CAM 9 Switch, Top Bottom Switch Screw (2) CAM 10 Switch, Top. Bottom Switch Switch Top. Bottom Switch Top. Bottom Switch Top. Bottom Switch Screw (2) CAM 11 Switch, Top.	
Top Next 2 below Next below Bottom Switch Screw (2) CAM 9 Switch, Top Bottom Switch Screw (2) CAM 10 Switch, Top Bottom Switch CAM 11 Switch Switch Top Bottom Switch Screw (2) CAM 11 Switch Top Bottom Switch Top Bottom Switch Switch Top Bottom Bottom	
Top Next 2 below Next below Bottom Switch Screw (2) CAM 9 Switch, Top Bottom Switch Screw (2) CAM 10 Switch, Top. Bottom Switch CAM 11 Switch Switch Top. Bottom Switch Screw (2) CAM 11 Switch Top. Bottom Switch	
Top Next 2 below Next below Bottom Switch Screw (2) CAM 9 Switch, Top Bottom Switch Screw (2) CAM 10 Switch, Top. Bottom Switch Screw (2) CAM 11 Switch Top. Bottom Switch Screw (2) CAM 11 Switch Top. Bottom Switch Screw (2) CAM 11 Switch Top. Bottom Switch Top. Bottom Switch Screw (2)	
Top Next 2 below Next below Bottom Switch Screw (2) CAM 9 Switch, Top Bottom Switch Screw (2) CAM 10 Switch, Top. Bottom Switch Screw (2) CAM 11 Switch Top. Bottom Switch Screw (2) CAM 11 Switch Top. Bottom Switch Screw (2) CAM 11 Switch Top. Bottom Switch Top. Bottom Switch Screw (2)	
Top Next 2 below Next below Bottom Switch Screw (2) CAM 9 Switch, Top Bottom Switch Screw (2) CAM 10 Switch, Top. Bottom Switch Screw (2) CAM 11 Switch Top. Bottom Switch Screw (2) CAM 11 Switch, Top. Bottom Switch Screw (2) CAM 12 Switch Switch Screw (2) CAM 12 Switch	
Top Next 2 below Next below Bottom Switch Screw (2) CAM 9 Switch, Top Bottom Switch Screw (2) CAM 10 Switch, Top. Bottom Switch Screw (2) CAM 11 Switch Top. Bottom Switch Screw (2) CAM 11 Switch Top. Bottom Switch Screw (2) CAM 12 Switch Switch Screw (2) Switch Switch Screw (2) CAM 12 Switch Switch Screw (2)	
Top Next 2 below Next below Bottom Switch Screw (2) CAM 9 Switch, Top Bottom Switch Screw (2) CAM 10 Switch, Top. Bottom Switch Screw (2) CAM 11 Switch Top. Bottom Switch Screw (2) CAM 11 Switch, Top. Bottom Switch Screw (2) CAM 12 Switch Switch Screw (2) CAM 12 Switch	

CAPT. FANTASTIC

CAPI. FANIAS	
CAM 1	P-1365-537
Top 2	ASW-C3X-2
Next below	ASW-C3X-3
Next below	ASW-C2X-12
Bottom	ASW-C2X-3
Switch Screw (2)	MSSR-0054-1108
CAM 2	P-1365-577
Switch,	
Тор 2	ASW-C1X-2
Bottom	
Switch Screw (2)	
CAM 3	P-1365-564
Switch,	4 0144 0 24 0
Top 2	
Next 3 below	
Bottom	
CAM 4	
Switch,	1 1005 305
Top	ASW-C2X-11
Next 2 below	
Bottom	ASW-C1X-1
Switch Screw (2)	
CAM 5	P-1365-566
Switch,	
Top 2	ASW-C3X-2
Next below	
Bottom	
Switch Screw (2)	
CAM 6	P-1365-567
Switch,	A CW (C2 V)
Top 2	
Next below Next below	
Bottom	
Switch Screw (2)	
CAM 7	
Switch,	
Тор	ASW-C3X-2
Next below	ASW-C3X-3
Next below	ASW-C2X-11
Bottom	ASW-C1X-1
Switch Screw (2)	MSSR-0054-1126
CAM 8	P-1365-569
Switch,	
Top	ASW-C3X-3
Middle	
Bottom	
Switch Screw (2)	
CAM 9	F-1305-769
Switch Screw (2)	
CAM 10	
Switch,	
·	ASW-C2X-12
Bottom	
Switch Screw (2)	
CAM 11	P-1365-574
Switch,	
Top 2	
Bottom	
Switch Screw (2)	
Switch Plate (11)	P-137-5

TRIP RELAYS, MOTORIZED Typical Coil & Switch Assy.

RESET ASSY., PAGE 47



TRIP RELAYS, MOTORIZED Coil & Switch Assys.

Game to game variations in Coil & Switch Assy., Motorized Trip Relay, are described in this and following pages. Switching components are listed from Motor end and from top to bottom of related Relay.

EL TORO As illustrated, page 43, with Coil (9 used) D-28-500 Latch Plate Assv. ILLUSTRATED AT RIGHT (9 used) A-261-13 Switch & Bracket Assy. Bracket & Stud Assy.... A-3120-3 Switching components LISTED BELOW UNDER RELATED RELAYS Switch Actuator SEE PAGE 27 Switch Screw LISTED BELOW UNDER RELATED RELAYS Switch Plate (10 used). . P-137-5 INDEX CAM Switch, Top..... ASW-C2X-1 Middle, ASW-C1X-2 Bottom..... ASW-BO Switch Screw MS-540-18-110 E RELAY Switch. Top..... ASW-B-1 Middle ASW-B-3 Bottom..... ASW-B-20 Switch Screw MS-540-28-110 LRELAY Switching same as in E RELAY TRELAY Switching same as in L RELAY 1ST O RELAY Switch, Top..... ASW-B-1 Middle..... ASW-B-3 Bottom..... ASW-B-30 Switch Screw MS-540-28-110 R RELAY Switching same as in 1ST O RELAY 2ND O RELAY Switching same as in E RELAY EL TORO RELAY Switch. Top 4 ASW-B-1 Bottom..... ASW-B-20 Switch Screw MS-540-40-110 TILT RELAY Switch. Top 2 ASW-B-1 Bottom 2 ASW-B-20 Switch Screw MS-540-34-110 GAME OVER RELAY Switch, Top..... ASW-B-1 Next Below..... ASW-B-3

Next 3 Below ASW-B-20 Switch Screw MS-540-40-110

MONTE CARLO

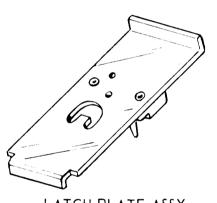
MONIE CANTO	
As illustrated, page 43, with	
Coil (16 used)	C-28-500
Latch Plate Assy.	
ILLUSTRATED AT RIGHT	
(16 used)	A-261-13
Switch & Bracket Assy.	
Bracket & Stud Assy	A-3120-31
Switching Components	
Switch	
LISTED BELOW	
UNDER RELATED REL	_AYS
Switch Actuator	
SEE PAGE 27	
Switch Plate (20 used).	P-137-5
Switch Screw	
LISTED BELOW	
UNDER RELATED REL	_AYS
RESET INDEX CAM	
Switch,	
Тор	
Middle	
Bottom	ASW-B0
Switch Screw (2) M	S 540-18-110
1 Contach	
Switch,	ACIM D 1
Top 3	
Bottom 2	
Switch Screw (2) M	3-540-40-110
5	
7	
9	
2	
4	
6	
8	
10	
Switching in each above Rela-	v
same as in 1 RELAY	•
BONUS 6-10	
3-switch bank	
Switch (each of 3)	ASW-B-3
Switch Screw (2) M	
5-switch bank	
Switch,	
Top	ASW-B-1
Next 2 below	ASW-B-3
Next 2 below Bottom 2	ASW-B-20
Switch Screw (2) M	S-540-40-110
ALL ODDS	
2-switch bank	
Switch,	
Top	ASW-B-1
Bottom	ASW-B-3
Switch Screw (2) M	S-540-22-110
5-switch bank	
Switch,	
Top 3	ASW-B-1
Next Below	ASW-B-3
Bottom	ASW-B-20
	S-540-40-110

MONTE CARLO

(CONTINUED)

ALL EVENS

4-switch bank Switch Top 3 ASW-B-1 Bottom.,.... ASW-B-3 Switch Screw (2) MS-540-40-110 5-switch hank Switch. Top 3 ASW-B-1 Next below ASW-B-3
Bottom ASW-B-20 Switch Screw (2) MS-540-40-110 ODDS SUPER BONUS Switch. Top..... ASW-B-1 Next below ASW-B-3 Bottom 2 ASW-B-20 Switch Screw (2) MS-540-34-110 **EVENS SUPER BONUS** Switching same as in ODDS SUPER BONUS TILT Switch. Top 2 ASW-B-1 Next below ASW-B-3 Bottom 2 ASW-B-20 Switch Screw (2) MS-540-40-110



LATCH PLATE ASSY. A-261-13

ON NEXT PAGE

Switch Screw (2) MS-540-40-110

TRIP RELAYS, MOTORIZED Coil & Switch Assys.

HI-LO ACE
As illustrated page 43 with
Coil (17 used)
(ILLUSTRATED, PAGE 44)
(17 used) A-261-13
Switch & Bracket Assy.
Bracket & Stud Assy A-3120-4
Switching components
Switch
LISTED BELOW
UNDER RELATED RELAYS
Switch Actuator
SEE PAGE 27
Switch Plate (20 used) , P-137-5
Switch Screw
LISTED BELOW
UNDER RELATED RELAYS
INDEX CAM
Switch,
Top ASW-C2X-1
Middle ASW-C1X-5
Bottom
(CAM FOLLOWER)ASW-BO
Switch Screw MSSR-00540-1118
1 (ACE)
Switch,
Top
Bottom
Switch Screw MSSR-00540-1134
2 (HIGH SPECIAL)
4-Switch Stack
Same as in 1 (ACE) Relay
5-Switch Stack
Switch,
Top 3 ASW-B-1
Bottom 2 ASW-B-20
Switch Screw , MSSR-00540-1140
3 (LOW SPECIAL)
Same as 2 (HIGH SPECIAL) Relay
4(2)
Switch,
Top
Bottom 3 ASW-B-3
Switch Screw MSSR-00540-1134
5 (3)
Switch,
Top
Next 2 below ASW-B-3
BottomASW-B-20
Switch Screw
6 (4)
7 (5)
8 (6)
9 (7) 10 (8)
Switching in each above five relays:
same as in 5 (3) Relay
same as in J (J) helay

HI-LO ACE

(CONTINUED
11 (9)
Same as in 4 (2) Relay
12 (10)
13 (JACK)
14 (QUEEN)
15 (KING)
Switching in each above four Relays
Same as in 5 (3) Relay.
16 (GO)
Switch,
Top ASW-B-1
Next Below ASW-B-3
Bottom 3 ASW-B-20
Switch Screw MSSR-00540-1140
17 (100,000 POINT)
3-Switch Stack
Switch,
Top ASW-B-1
Bottom 2 ASW-B-20
Switch Screw MSSR-00540-1128
4-Switch Stack
Switch,
Each of 4 ASW-B-1
Switch Screw MSSR-00540-1128

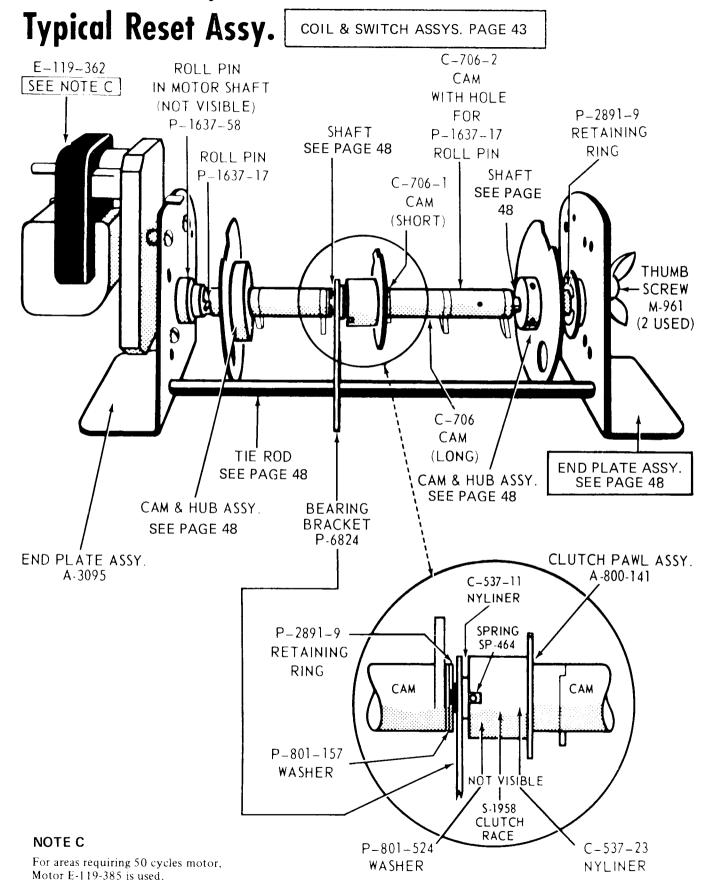
of each stack

BON VOYAGE
As illustrated, page 43, with
Coil (11 used) D-28-500
Latch Plate Assy.
(ILLUSTRATED, PAGE 44)
(11 used)
Switch & Bracket Assy.
Bracket & Stud Assy A-3120-6
Switching Components
Switch
LISTED BELOW
UNDER RELATED RELAYS
Switch Actuator: SEE PAGE 27
Switch Plate (12) P-137-5
Switch Screw
LISTED BELOW
UNDER RELATED RELAYS
Switching components
listed in next column
from Motor end
and from top to bottom

BON VOYAGE

RESET INDEX CAM
Switch,
Top
Middle ASW-C1X-5
Bottom
(CAM FOLLOWER) ASW-BO
Switch Screw (2) MSSR-00540-1122
CAM 1 (B)
Switch,
Top 2
Next below ASW-B3
Bottom 2
Switch Screw (2) MSSR-00540-1140
CAM 2 (O)
CAM 3 (N)
CAM 4 (V)
CAM 5 (O)
CAM 6 (Y)
CAM 7 (A)
CAM 8 (G)
CAM 9 (E)
Switching with above 8 Cams
is same as with CAM 1
CAM 10 (B-E)
Switch,
Top 3 ASW-B1
Bottom ASW-B20
Switch Screw (2) MSSR-00540-1134
CAM 11 (GAME OVER)
Switch,
Top
Next below ASW-B3
Bottom 3 ASW-B20
Switch Screw (2) MSSR-00540-1140

TRIP RELAYS, MOTORIZED



WHEN ORDERING PART, SPECIFY PART NO. AND NAME OF GAME

TRIP RELAYS, MOTORIZED Reset Assys.

EL TORO

MONTE CARLO

 Same as in EL TORO, excepting

 Reset Cam (illustrated at right)

 (15 used)
 C-706

 (1 used)
 C-706-4

 (1 used)
 SS-832-3-1101

 Shaft, Cam
 S-1961-16


 Tie Bar (2 used)
 S-1962-16

ODDS & EVENS

Same as in MONTE CARLO

HI-LO ACE

BON VOYAGE



RESET CAM C-706

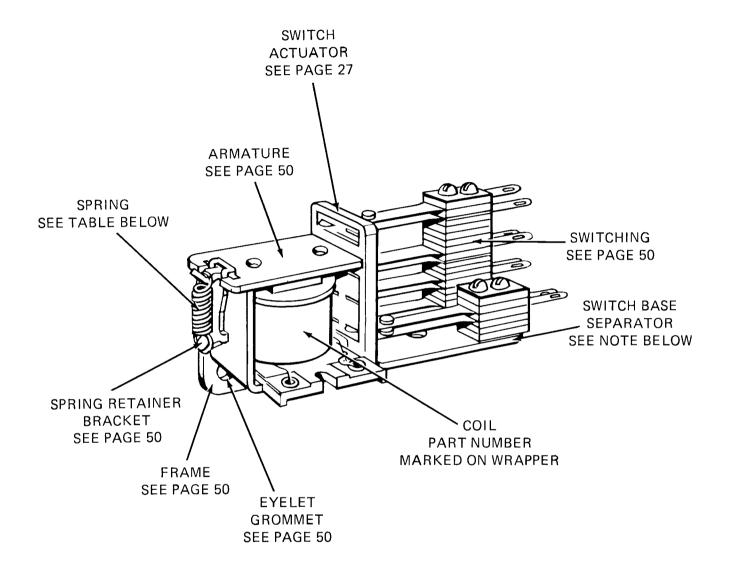


RESET CAM ADAPTER C-706-4



RESET CAM C-706-5

"G" Type Interlock Relays shown on page 87



SWITCH BASE SEPARATORS

Switch Base Separators, used only as required, are 9/16 in. by 5/16 in. with 2 holes for switch screw.

1/32 in. thick (approximately) . . . SMB-1 1/16 in. thick (approximately) . . . SMB-2

SPRING TABLE		
COLOR	PART NO.	
Natural (not dyed)	SP-199-28	
Red	SP-199-29	
Green	SP-199-30	

KEY TO SWITCH LISTING

Switches are listed below in numerical order, commencing with Switch Plate end of each switch-stack.

When 2 switch-stacks are used, stack nearest to Relay Mounting Board is Stack A. Second stack is Stack B.

FASTENERS

Order nuts, screws, washers by name or description with reference to (a) name of game, (b) name of Relay, (c) part fastener secures.

SKYROCKET

Single Relays (Back Cabinet Insert) GAME OVER AS-2651-2 Interlock Relay: see page 88 (Mounting Board) 2ND COIN AS-2651-1 Interlock Relay: see page 88 (Playfield Panel) FREE BALL GATE & RELAY ASSY..... AS-2308-12 Bracket P-6015-1 Relay Assy. AS-2656-1 As illustrated, page 49, with variable components listed below Frame , P-7472 Spring Retainer......P-7491 Switch. 1st ASW-R1-1 2nd ASW-R1-3 3rd ASW-R2-1 Switch Plate P-137-12 OPEN BOTTOM GATE AS-2659-1 As illustrated, page 49, with variable components listed below Armature P-7469 Spring Retainer P-7491 Switch. 1st ASW-R1X-1 3rd ASW-R1-1 Switch Plate P-137-14

SKYROCKET

5 Bank (Back Cabinet Insert)

3 Dalik (Dack Cabillet Hiself)
Relays as illustrated, page 49,
with variable components listed below
10 POINT
Armature P-7469
Eyelet (2)
Frame
Grommet (2) R-111-29
Spring RetainerP-7491
Switch,
Stack A
1st ASW-R1-4
2nd, 3rd ASW-R1X-1
4th , ASW-R1-3
Stack B ASW-R1-1
100 POINT
Same as 10 POINT, except
Switch,
Stack B
1st, 2nd ASW-R2-1
3rd ASW-R1-1
1000 POINT
Same as 10 POINT, except
Switch,
Stack A
1st, 2nd, 3rd ASW-R1X-1
4th
Stack B
1st ASW-R1X-1
2nd
SCORES RESET
Armature P-7469
Frame P-7472-1
Spring Retainer P-7491
Switch,
Stack A
1st, 2nd, 3rd, 4th ASW-R1X-1
Stack B
Same as Stack A
PLAYER
Same as SCORES RESET, except
Switch,
Stack A
1st, 2nd, 3rd, 4th ASW-R3-1
Stack B
1st, 2nd, 3rd ASW-R3-1
Switch Plate (10) P-137-14

SKYROCKET

6 Bank (Playfield Panel)
Relays as illustrated, page 49,
with variable components listed below LEFT RED THUMPER BUMPER
Armature P-7469
Frame
Spring Retainer P-7491
Switch,
1st
BLUE THUMPER BUMPER Same as
LEFT RED THUMPER BUMPER
RIGHT RED THUMPER BUMPER
Same as
LEFT RED THUMPER BUMPER
RED THUMPER BUMPER LIGHT
Same as
LEFT RED THUMPER BUMPER
EXCEPT
Switch,
1st ASW-R3-1
2nd ASW-R1-3
3rd ASW-R1-1
BLUE THUMPER BUMPER LIGHT
Same as
RED THUMPER BUMPER LIGHT
POST
Same as
LEFT RED THUMPER BUMPER
except
Switch,
•
1st
3rd
Switch Plate (6) P-137-14
17 Rank (Manustine B)
17 Bank (Mounting Board)
Relays as illustrated, page 49,
with variable components listed below
OPEN TOP GATE
Armature
Frame
Spring RetainerP-7491
Switch,
1st, 2nd ASW-R1-4
3rd ASW-R1-1
3000 POINTS
Same as OPEN TOP GATE, except
Switch,
1st
2nd, 3rd ASW-R1-3
4th ASW-R1-1
SKYROCKET TARGET
Same as OPEN TOP GATE, except
Switch,
1st, 2nd ASW-R1-3
3rd ASW-R1-1

CONTINUED ON NEXT PAGE

SKYROCKET	SKYROCKET	FOUR MILLION B.C.
17 Bank (CONTINUED)	17 Bank (CONTINUED)	5 Bank (Back Cabinet Insert)
SKYROCKET MOTOR Same as OPEN TOP GATE, except	LOCK	Relays as illustrated, page 49,
Switch,	Same as OPEN TOP GATE, except Switch,	with variable components listed below 10 POINT
1st	1st	Armature P-7469
2nd ASW-R1X-1	2nd, 3rd ASW-R1-3-7	Eyelet (2) M-122-19
3rd ASW-R1-1 SKYROCKET SCORE	4th	Frame P-7472-2
Same as OPEN TOP GATE, except	Switch Plate (23) P-137-14	Grommet (2)
Switch,	FOUR MILLION D.C	Switch,
Stack A,	FOUR MILLION B.C.	Stack A
1st	Single Relays	1st, 2nd, 3rd ASW-R1X-1
Stack B ASW-R1-1	(Mounting Board)	4th ASW-R1-3 Stack B
LEFT EJECT HOLE	GAME OVER	1st
Same as OPEN TOP GATE, except	michical Holdy: See page 50	2nd
Switch, 1st, 2nd, 3rd ASW-R1-3	(Playfield Panel)	100 POINT
4th	GATE BRACKET	Same as 10 POINT, except Switch.
RIGHT EJECT HOLE	& RELAY ASSY	Stack A
Same as LEFT EJECT HOLE	Relay	1st ASW-R1-4
BALL INDEX Same as SKYROCKET SCORE	As illustrated, page 49,	2nd, 3rd ASW-R1X-1
EXTRA BALL	with variable components	4th ASW-R1-3 Stack B
Same as 3000 POINT	listed below Armature	1st, 2nd ASW-R2-1
OUTHOLE	Frame	3rd
Same as OPEN TOP GATE, except Switch.	Spring Retainer P-7491	1000 POINT
Stack A	Switch,	Same as 100 POINT; except Switch,
1st ASW-R3-1	1st	Stack B
2nd ASW-R2-1	4th	1st
3rd, 4th ASW-R1-3 Stack B	Switch Plate P-137-14	2nd ASW-R1-1
1st ASW-R1-3	OPEN GATE	NO. 1 SCORE RESET Armature
2nd	As illustrated, page 49, with variable components listed below	Frame
TILT	Armature P-7469	Spring Retainer P-7491
Same as OPEN TOP GATE, except Switch,	Frame P-7472-1	Switch,
Stack A	Spring Retainer P-7491	Stack A 1st, 2nd, 3rd, 4th ASW-R1X-1
1st	Switch, 1st	Stack B
2nd	2nd	Same as Stack A
RESET	Switch Plate P-137-14	NO. 2 SCORE RESET Same as NO. 1 SCORE RESET
Same as OPEN TOP GATE, except		Switch Plate (10) P-137-14
Switch,	4 Bank (Playfield Panel) Relays as illustrated, page 49,	
Stack A 1st	with variable components listed below	5 Bank (Mounting Board)
2nd, 3rd ASW-R3-1	RAMP BLUE AS-2659-182	Relays as illustrated, page 49,
4th	Armature P-7469	with variable components listed below TAR PITAS-2651-3
Stack B ASW-R1-1	Frame	Interlock Relay: see page 88
CREDIT Same as OPEN TOP GATE	Switch,	CLOSE FLIPPER TARGET
3RD COIN CHUTE	1st ASW-R2-1	Armature
Armature	2nd, 3rd ASW-R1-4	Spring Retainer P-7491
Eyelet (2) M-122-19	RAMP GREEN	Switch,
Frame	Same as RAMP BLUE, except Switch,	1st
Switch,	1st, 2nd	2nd
1st, 2nd, 3rd ASW-R1-3	RAMP RED	4th ASW-R1-1
4th ASW-R1-1	Same as RAMP GREEN	OPEN FLIPPER TARGET
2ND COIN CHUTE Same as 3RD COIN CHUTE	RAMP BIRD	Same as CLOSE FLIPPER TARGET, except
COIN	Switch,	Switch,
Same as 2ND COIN CHUTE, except	1st ASW-R3-1	1st
Switch,	2nd, 3rd ASW-R1-3	3rd
Stack A	Switch Plate (4) P-137-14	ADVANCE BALL
1st, 2nd, 3rd, 4th ASW-R1-3 Stack B		Same as CLOSE FLIPPER TARGET, except Switch,
1st, 2nd ASW-R1-3		1st ASW-R1-4
3rd ASW-R1-1		2nd, 3rd, 4th ASW-R1-3
		5th

1st A\$W-R2-1-7

3rd ASW-R1-5

FOUR MILLION B.C. FOUR MILLION B.C. FOUR MILLION B.C. 15 Bank (Continued) 15 Bank (Continued) 5 Bank (Mounting Board) (CONTINUED FROM PAGE 51) BALL RELEASE ERUPT VOLCANO Same as 3RD COIN CHUTE, except Same as VOLCANO EJECT, except Same as CLOSE FLIPPER TARGET, except Switch. Switch, 1st, 2nd, 3rd ASW-R1-3 Stack A 1st ASW-R2-1 1st, 2nd, 3rd, 4th ASW-R1-3 4th ASW-R1-1 2nd, 3rd ASW-R1-4 BALL INDEX 4th ASW-R1X-1 Same as VOLCANO EJECT, except 1st, 2nd ASW-R1-3 5th ASW-R1-3 Switch, 3rd ASW-R1-1 6th ASW-R1-1 Switch Plate (5) P-137-14 2nd ASW-R1-3 Same as VOLCANO EJECT, except Switch, 3rd ASW-R1-5 6 Bank (Playfield Panel) 1st ASW-R2-1 Same as VOLCANO EJECT, except Relays as illustrated, page 49, with variable components listed below Switch. 4th ASW-R1-5 Switch Plate (19) P-137-14 BLUE THUMPER BUMPER 1st ASW-R3-1 2nd, 3rd, 4th ASW-R1-3 Armature P-7469 **EXPRESSWAY** 5th ASW-R1-1 Spring Retainer P-7491 3rd BALL Single Relays (Mounting Board) Switch. Same as VOLCANO EJECT, except Relays as illustrated, page 49. 1st ASW-R1-4 Switch with variable components listed below 2nd ASW-R1X-1 ADVANCE BONUS HOLE . AS-2661-1 2nd ASW-R1-3 3rd ASW-R1-1 Armature P-7469 GREEN THUMPER BUMPER 3rd ASW-R1-1 Frame P-7472-1 Same as BLUE THUMPER BUMPER Spring Retainer P-7491 RED THUMPER BUMPER Same as VOLCANO EJECT, except Same as BLUE THUMPER BUMPER Switch. 1st ASW-R2-1 BLUE THUMPER BUMPER LIGHT 1st ASW-R3-1 2nd, 3rd, 4th, 5th. ASW-R1-3 Same as BLUE THUMPER BUMPER, 2nd ASW-R2-1-7 6th ASW-R1-1 3rd, 4th ASW-R1-3 Switch Plate P-137-14 Switch. 5th ASW-R1-5 EXTRA BALL.... AS-2659-49 1st ASW-R3-1 RESET Same as ADVANCE BONUS HOLE, except 2nd ASW-R1-3 Same as VOLCANO EJECT, except Switch, 3rd ASW-R1-5 Switch, Stack A 1st ASW-R2-1 GREEN THUMPER BUMPER LIGHT 2nd ASW-R1-3 3rd ASW-R1-5 BLUE THUMPER BUMPER LIGHT Switch Plate P-137-14 4th ASW-R1-3 RED THUMPER BUMPER LIGHT NAME ADVANCE..... AS-2659-4 Stack B Same as Same as ADVANCE BONUS HOLE, except BLUE THUMPER BUMPER LIGHT 1st, 2nd ASW-R1-3 Switch. 3rd ASW-R1-1 Switch Plate (6) P-137-14 1st, 2nd ASW-R1X-1 PLAYER RESET 3rd ASW-R1-1 15 Bank (Mounting Board) Same as VOLCANO EJECT, except Switch Plate P-137-14 Relays as illustrated, page 49. Switch with variable components listed below 1st ASW-R3-1 4 Bank (Back Cabinet Insert) **VOLCANO EJECT** 2nd, 3rd ASW-R2-1 Relays as illustrated, page 49, Armature P-7469 4th ASW-R1-3 with variable components listed below Frame P-7472-1 10 POINT Sprint Retainer......... P-7491 CREDIT Armature P-7469 Switch. Same as VOLCANO EJECT, except Eyelet (2) M-122-19 1st, 2nd ASW-R1-1 Switch. 3rd, 4th, 5th ASW-R1-3 1st ASW-R2-1 Grommet (2) R-111-29 6th ASW-R1-1 2nd, 3rd ASW-R1-4 Spring Retainer P-7491 **VOLCANO HOLE** 4th ASW-R1-1 Switch, Same as VOLCANO EJECT, except 3RD COIN CHUTE Stack A Switch Armature P-7469 1st ASW-R1-4 Stack A 2nd, 3rd ASW-R1X-1 1st, 2nd, 3rd, 4th ASW-R1-3 Frame P-7472-2 4th ASW-R1-3 Stack B Grommet (2) R-111-29 Spring Retainer P-7491 1st ASW-R1X-1 Switch, 3rd ASW-R1-5 Stack A CLOSE ELIPPER 1st, 2nd, 3rd, 4th ASW-R1-3 CONTINUED Same as VOLCANO EJECT, except Switch. ON 1st ASW-R1-3

Same as 3RD COIN CHUTE, except

2ND COIN CHUTE

2nd ASW-R1-1

1st, 2nd, 3rd ASW-R1-3 4th ASW-R1-1 **NEXT PAGE**

same as 1ST E MUSHROOM BUMPER

EXPRESSWAY	EXPRESSWAY	EXPRESSWAY
	11 Bank (CONTINUED)	14 Bank (CONTINUED)
4 Bank (Back Cabinet Insert) (CONTINUED FROM PAGE 52)	W MUSHROOM BUMPER	3RD COIN CHUTE
100 POINT	Same as 1ST E MUSHROOM BUMPER,	Armature P-7469
Same as 10 POINT, except	except	Eyelet (2) M-122-19
Switch,	Switch.	Frame
Same as 10 POINT, except	1st	Grommet (2)
Stack B	2nd	Spring Retainer P-7491
1st ASW-R2-1	3rd ASW-R1-4	Switch,
2nd ASW-R1-1	4th ASW-R1-1	1st, 2nd, 3rd R1-3
1000 POINT	A MUSHROOM BUMPER	4th
Same as 10 POINT, except	Same as 1ST E MUSHROOM BUMPER,	2ND COIN CHUTE
Switch,	except	Same as 3RD COIN CHUTE
Stack A	Switch,	COIN
1st, 2nd, 3rd ASW-R1X-1	1st ASW-R2-1	Same as 3RD COIN CHUTE, except
4th ASW-R1-3	2nd, 3rd ASW-R1-4	Switch,
Stack B	4th	Stack A
1st	Y MUSHROOM BUMPER	1st, 2nd, 3rd, 4th ASW-R1-3
2nd	Same as W MUSHROOM BUMPER	Stack B
SCORE RESET	SPOT LETTER TARGET	1st ASW-R1-3
Armature P-7469	Same as 1ST E MUSHROOM BUMPER	2nd
Frame	Switch Plate (11) P-137-14	LOCK
Spring RetainerP-7491	14 Bank (Mounting Board)	Same as ALTERNATOR, except
Switch,	Relays as illustrated, page 49,	Switch,
1st, 2nd, 3rd, 4th ASW-R1X-1 Switch Plate (7) P-137-14	with variable components listed below	1st
Switch Flate (7)	ALTERNATOR	2nd, 3rd
4 Bank (Playfield Panel)	Armature P-7469	4th
Relays as illustrated, page 49,	Frame	GAME OVER AS-2651-5 TILT AS-2651-4
with variable components listed below	Spring Retainer P-7491	Above 2 Relays are Interlock Relays
LEFT THUMPER BUMPER	Switch,	See page 88
Armature P-7469	Stack A	Switch Plate (16) P-137-14
Frame	1st, 2nd, 3rd, 4th ASW-R3-1	GW11500 7 101 1 1 1 1 1 1 1 1 1 1 1 1 1 1 1 1
Spring RetainerP-7491	Stack B	CEA DAV
Switch,	1st, 2nd, 3rd ASW-R3-1	SEA RAY
1st	BONUS SCORE	Single Relays
2nd ASW-R1X-1	Same as ALTERNATOR, except	(Back Cabinet Insert)
3rd ASW-R1-1	Switch,	PLAYER AS-2659-57
LOWER THUMPER BUMPER	1st ASW-R1-3	As illustrated, page 49,
Same as LEFT THUMPER BUMPER	2nd, 3rd, 4th ASW-R1-1	with variable components listed below
RIGHT THUMPER BUMPER	5th ASW-R1-1	Armature P-7469
Same as LEFT THUMPER BUMPER	BALL INDEX	Frame
POST	Same as ALTERNATOR, except	Spring RetainerP-7491
Same as LEFT THUMPER BUMPER,	Switch,	Switch,
except	1st, 2nd ASW-R2-1	1st, 2nd, 3rd, 4th ASW-R3-1
Switch,	3rd	Switch Plate
1st	4th	2ND COIN
2nd ASW-R1X-1 3rd	5th ASW-R1-5	Interlock Relay: see page 88
Switch Plate (4)	OUTHOLE	
Switch (late (4)	Same as BONUS SCORE	(Mounting Board)
11 Bank (Mounting Board)	BONUS HOLE Same as BONUS SCORE	GAME OVER AS-2651
Relays as illustrated, page 49,	LEFT ALLEY	Interlock Relay: see page 88
with variable components listed below	Same as ALTERNATOR, except	 1 /
1ST E MUSHROOM BUMPER	Switch,	5 Bank (Back Cabinet Insert)
Armature P-7469	1st, 2nd, 3rd, 4th ASW-R1-1	Relays as illustrated, page 49,
Frame	RESET	with variable components listed below
Spring RetainerP-7491	Same as ALTERNATOR, except	10 POINT
Switch,	Switch,	Armature
1st, 2nd ASW-R1-4	1st, 2nd ASW-R2-1	Eyelet (2) M-122-19
3rd ASW-R1-1	3rd, 4th ASW-R1-3	Frame
X MUSHROOM BUMPER	5th	Grommet (2)
P MUSHROOM BUMPER	CREDIT	Spring RetainerP-7491
R TARGET	Same as ALTERNATOR, except	Switch, Stack A
2ND E TARGET	Switch,	1st ASW-R1-4
1ST S TARGET	1st, 2nd ASW-R1-4	2nd, 3rd ASW-R1X-1
2ND S TARGET	3rd	4th
Above 6 relays		Stack B ASW-R1-1

SEA RAY	SEA RAY	SEA RAY
5 Bank (CONTINUED)	6 Bank (Playfield Panel)	14 Bank (CONTINUED)
100 POINT	Relays as illustrated, page 49,	OUT HOLE
Same as 10 POINT	with variable components listed below	Same as TOP HOLE
1000 POINT	LEFT BLUE THUMPER BUMPER	TILT
Same as 10 POINT, except Switch,	Armature	Same as TOP HOLE, except
Stack A	Frame P-7472-1 Spring Retainer	Switch,
1st, 2nd, 3rd ASW-R1X-1	Switch,	1st ASW-R3-1
4th	1st ASW-R1-4	2nd
Stack B	2nd	5th
1st	3rd ASW-R1-1	RESET
2nd ASW-R1-1	RED THUMPER BUMPER	Same as TOP HOLE, except
SCORES RESET	Same as LEFT BLUE THUMPER BUMPER	Switch,
Armature	RIGHT BLUE THUMPER BUMPER	1st ASW-R3-1
Frame	Same as LEFT BLUE THUMPER BUMPER	2nd, 3rd ASW-R2-1
Spring Retainer P-7491 Switch,	BLUE THUMPER BUMPER LIGHT	4th
Stack A	Same as LEFT BLUE THUMPER BUMPER	5th
1st, 2nd, 3rd, 4th ASW-R1X-1	except	CREDIT
Stack B	Switch, 1st ASW-R3-1	Same as TOP HOLE, except
Same as Stack A	2nd	Switch,
PLAYER	3rd ASW-R1-5	1st, 2nd ASW-R1-4 3rd ASW-R1-1
Same as SCORES RESET, except	RED THUMPER BUMPER LIGHT	3RD COIN CHUTE
Switch,	Same as BLUE THUMPER BUMPER LIGHT	Armature
1st, 2nd, 3rd ASW-R3-1	POST	Eyelet (2)
4th	Same as LEFT BLUE THUMPER BUMPER,	Frame
Switch Plate (9) P-137-14	except	Grommet (2) R-111-29
6 Book (Manustics Book)	Switch,	Spring RetainerP-7491
6 Bank (Mounting Board) Relays as illustrated, page 49,	1st ASW-R2-1	Switch,
with variable components listed below	2nd ASW-R1X-1	1st, 2nd, 3rd ASW-R1-3
LEFT ALLEY	3rd ASW-R1-5	4th ASW-R1-1
Armature P-7469	Switch Plate (6) P-137-14	2ND COIN CHUTE
Frame P-7472-1	448 4 (0)	Same as 3RD COIN CHUTE
Spring Retainer P-7491	14 Bank (Mounting Board)	COIN
Switch,	Relays as illustrated, page 49, with variable components listed below	Same as 3RD COIN CHUTE, except
1st, 2nd, 3rd, 4th, 5th ASW-R1-3	TOP HOLE	Switch, Stack A
UP POST	Armature P-7469	1st, 2nd, 3rd, 4th ASW-R1-3
Same as LEFT ALLEY, except	Frame	Stack B
Switch,	Spring Retainer P-7491	1st ASW-R1-3
1st, 2nd ASW-R2-1	Switch,	2nd
ADVANCE BONUS	1st, 2nd, 3rd, 4th, 5th ASW-R1-3	LOCK
Same as LEFT ALLEY, except Switch.	6th ASW-R1-1	Same as TOP HOLE, except
1st ASW-R1-4	BONUS ZERO	Switch,
2nd	Same as TOP HOLE, except	1st
3rd ASW-R1-1	Switch,	2nd, 3rd ASW-R1-3-7
UP POST MUSHROOM BUMPER	1st	4th
Same as LEFT ALLEY, except	2nd ASW-R1-3 RESET BONUS	Switch Plate (15) P-137-14
Switch,	Same as TOP HOLE, except	
1st, 2nd ASW-R2-1	Switch,	
3rd, 4th ASW-R1-1	1st, 2nd, 3rd ASW-R1-3	
5th	4th	
EXTRA BALL TARGET	BALL INDEX	
Same as LEFT ALLEY, except	Same as TOP HOLE, except	
Switch, 1st, 2nd ASW-R1-4	Switch,	
3rd	1st ASW-R2-1	
GATE TARGET	2nd ASW-R1-3	
Same as LEFT ALLEY, except	3rd ASW-R1-5	
Switch,	EXTRA BALL	
1st ASW-R1X-1	Same as TOP HOLE, except	
2nd ASW-R1-4	Switch,	
3rd ASW-R1-1	1st	
Switch Plate (6) P-137-14	3rd	
	4th	
	RIGHT ALLEY	CONTINUED
	Same as TOP HOLE	ON
	· -	1

WHEN ORDERING PART, SPECIFY PART NO. AND NAME OF GAME

MARINER	MARINER	MARINER
Single Relay (Mounting Board)	7 Bank (CONTINUED)	14 Bank (CONTINUED)
GAME OVER AS-2651	UP POST MUSHROOM BUMPER	TILT
Interlock Relay: see page 88	Same as LEFT ALLEY, except Switch,	Same as TOP HOLE, except Switch,
5 Bank (Back Cabinet Insert)	1st, 2nd ASW-R2-1	1st ASW-R3-1
Relays as illustrated, page 49,	3rd, 4th ASW-R1-3	2nd
with variable components listed below	5th ASW-R1-1	3rd, 4th ASW-R1-3
10 POINT	EXTRA BALL TARGET	5th
Armature	Same as LEFT ALLEY, except	RESET
Evelet (2)	Switch,	Same as TOP HOLE, except
Frame	1st, 2nd	Switch,
Grommet (2) R-111-29	3rd ASW-R1-1	Stack A
Spring Retainer P-7491	GATE TARGET	1st
Switch,	Same as LEFT ALLEY, except	2nd ASW-R2-1
Stack A	Switch,	3rd, 4th ASW-R1-3
1st ASW-R1-4	1st	Stack B
2nd, 3rd ASW-R1X-1	2nd ASW-R1-4	1st ASW-R2-1-7
4th	3rd , ASW-R1-1	2nd
Stack B ASW-R1-1	PLAYER RESET	CREDIT
100 POINT	Same as LEFT ALLEY, except	Same as TOP HOLE, except
Same as 10 POINT	Switch,	Switch,
1000 POINT	1st ASW-R3-1	1st
Same as 10 POINT, except	2nd ASW-R1-1	2nd, 3rd ASW-R1-4
Switch,	Switch Plate (7) P-137-14	4th ASW-R1-1
Stack A		3RD COIN SWITCH
1st, 2nd, 3rd ASW-R1X-1	14 Bank (Mounting Board)	Armature P-7469
4th	Relays as illustrated, page 49,	Eyelet (2) M-122-19
Stack B	with variable components listed below	Frame P-7472-2
1st ASW-R1X-1	TOP HOLE	Grommet (2) R-111-29
2nd ASW-R1-1	Armature P-7469	Spring RetainerP-7491
NO. 1 SCORE RESET	Frame	Switch,
Armature P-7469	Spring RetainerP-7491	Stack A
Frame	Switch,	1st, 2nd, 3rd, 4th ASW-R1-3
Spring Retainer P-7491	1st, 2nd, 3rd, 4th ASW-R1-3	Stack B ASW-R1-1
Switch,	5th	2ND COIN SWITCH
Stack A	BONUS ZERO	Same as 3RD COIN SWITCH, except
1st, 2nd, 3rd, 4th ASW-R1X-1	Same as TOP HOLE, except	Switch,
Stack B	Switch,	1st, 2nd ASW-R1-3
Same as Stack A	1st	3rd ASW-R1-1
No. 2 SCORE RESET	2nd ASW-R1-3	COIN
Same as NO. 1 SCORE RESET	BONUS RESET	Same as 3RD COIN SWITCH, except
Switch Plate (10) P-137-14	Same as TOP HOLE, except	Switch,
	Switch,	Stack B
6 Bank (Playfield Panel)	1st, 2nd	1st, 2nd ASW-R1-3
Same as 6 Bank (Playfield Panel)	3rd ASW-R1-1	3rd
SEA RAY, page 54	BALL INDEX Same as TOP HOLE, except	LOCK
		Same as TOP HOLE, except
7 Bank (Mounting Board)	Switch, 1st ASW-R2-1	Switch,
Relays as illustrated, page 49,	2nd	1st ASW-R2-1
with variable components listed below	3rd ASW-R1-5	2nd, 3rd ASW-R1-3-7
LEFT ALLEY	EXTRA BALL	4th ASW-R1-5
Armature	Same as TOP HOLE, except	Switch Plate (17) P-137-14
Frame	Switch,	
Spring Retainer	1st ASW-R3-1	
Switch,	2nd ASW-R2-1	
1st, 2nd, 3rd, 4th, 5th ASW-R1-3	3rd ASW-R1-3	
UP POST	4th	
Same as LEFT ALLEY, except	RIGHT ALLEY	
Switch,	Same as TOP HOLE	
1st, 2nd ASW-R2-1	OUT HOLE	
ADVANCE BONUS	Same as TOP HOLE, except	
Same as LEFT ALLEY, except Switch,	Switch,	
1st ASW-R1-4	1st, 2nd ASW-R2-1	
2nd ASW-R1X-1	3rd, 4th, 5th ASW-R1-3	
3rd	6th	
=		

FIREBALL

Single Relays (Mounting Board)
GAME OVER
TARGET AS-2660-8
As illustrated, page 49,
with variable components listed below
Armature P-7469
Frame
Spring RetainerP-7491 Switch,
1st ASW-R1X-1
2nd, 3rd, 4th ASW-R1-4
5th ASW-R1-1
Switch Plate P-137-14
5 Bank (Back Cabinet Insert)
Same as 5 Bank (Back Cabinet Insert)
MARINER, page 55
7 Bank (Mounting Board)
Relays as illustrated, page 49,
with variable components listed below WOTAN
Armature P-7469
Frame
Spring Retainer P-7491
Switch.
1st, 2nd, 3rd, 4th, 5th ASW-R1-3
ODIN
Same as WOTAN, except
Switch,
1st ASW-R1X-1
2nd, 3rd, 4th, 5th, 6th ASW-R1-3
WOTAN EJECT
Same as WOTAN, except
Switch,
1st, 2nd ASW-R2-1
3rd, 4th ASW-R1-3
5th ASW-R1-1
ODIN EJECT
Same as WOTAN, except
Switch,
Stack A
1st, 2nd
3rd, 4th ASW-R1-3
Stack B
1st
2nd
3rd
WOTAN MUSHROOM BUMPER
Same as WOTAN, except
Switch,
1st, 2nd, 3rd, 4th ASW-R1-4
5th ASW-R1-1
CENTER MUSHROOM BUMPER
Same as WOTAN, except
Switch,
1st ASW-R1X-1 2nd, 3rd ASW-R1-4
4th ASW-R1-1 ODIN MUSHROOM BUMPER
Same as WOTAN MUSHROOM BUMPER
Switch Plate (8) P-137-14

FIREBALL

IINEDALL
7 Bank (Playfield Panel)
Relays as illustrated, page 49,
with variable components listed below
LIGHT YELLOW THUMPER BUMPER
Armature P-7469
Frame
Spring Retainer P-7491
Switch,
1st
2nd ASW-R1-3
3rd
LIGHT NO. 3 ROLLOVER
Same as
LIGHT YELLOW THUMPER BUMPER,
=
except
Switch,
1st ASW-R3-1
2nd
3rd ASW-R1-3
4th ASW-R1-5
LIGHT NO. 2 ROLLOVER
Same as LIGHT NO. 3 ROLLOVER
LIGHT NO. 1 ROLLOVER
Same as LIGHT NO. 3 ROLLOVER
BLUE THUMPER BUMPER
Same as
LIGHT YELLOW THUMPER BUMPER,
except
Switch,
1st ASW-R1-4
2nd ASW-R1X-
3rd ASW-R1-1
RIGHT YELLOW THUMPER BUMPER
Same as BLUE THUMPER BUMPER
LEFT YELLOW THUMPER BUMPER
Same as BLUE THUMPER BUMPER
Switch Plate (7) P-137-14
15 Bank (Mounting Board)
Relays as illustrated, page 49,
with variable components listed below
COIN
Armature P-7469
Eyelet (2) M-122-19
Frame
Grommet (2) R-111-29
Spring Retainer P-7491
Switch,
Stack A
1st, 2nd, 3rd, 4th ASW-R1-3
Stack B
1st, 2nd ASW-R1-3
3rd ASW-R1-1
2ND COIN CHUTE
Same as Stack B, COIN
3RD COIN CHUTE
Same as COIN, except
Switch,
Stack B ASW-R1-1
CREDIT
Armature P-7469
Frame
Spring Retainer P-7491
Switch,
1st ASW-R2-1
2nd, 3rd ASW-R1-4
Zila, 31a

FIREBALL

15 Bank (CONTINUED) LOCK
Same as CREDIT, except Switch,
1st ASW-R2-1
2nd, 3rd
4th
RESET
Same as CREDIT, except
Switch,
1st
2nd ASW-R2-1-
3rd
4th, 5th ASW-R1-3
6th ASW-R1-1
OUT HOLE
Same as CREDIT, except
Switch,
1st ASW-R3-1
2nd, 3rd ASW-R1-3
4th
BALL INDEX
Same as CREDIT, except
Switch,
1st ASW-R1-3
2nd ASW-R1-5
TILT
Same as CREDIT, except
Switch,
1st
2nd ASW-R2-1- 3rd, 4th ASW-R1-3
5th
3RD BALL
Same as CREDIT, except
Switch,
1st ASW-R2-1
2nd, 3rd ASW-R1-3
4th
BALL RELEASE
Same as CREDIT, except
Switch,
1st, 2nd, 3rd ASW-R1-3
4th ASW-R1-1
PLAYER RESET
Same as CREDIT, except
Switch
1st
2nd, 3rd ASW-R2-1
4th
5th ASW-R1-1

ON NEXT PAGE

FIREBALL

15 Bank (CONTINUED) OPEN FLIPPER
Same as CREDIT, except
Switch,
1st ASW-R1-3
2nd ASW-R1-1
EXIT ALLEY
Same as CREDIT, except
Switch,
1st
2nd
3rd
ON KICKER
Same as CREDIT, except
Switch,
1st, 2nd ASW-R1-3
3rd ASW-R1-1
Switch Plate (17) P-137-14
FI TORO

EL IUKU
4 Bank (Back Cabinet Insert)
Relays as illustrated, page 49,
with variable components listed below
10 POINT
Armature P-7469
Eyelet (2) M-122-19
Frame P-7472-2
Grommet (2) R-111-29
Spring RetainerP-7491
Switch,
Stack A
1st
2nd, 3rd ASW-R1X-1
4th ASW-R1-3
Stack B
1st
2nd ASW-R1-1
100 POINT
Same as 10 POINT, except
Switch, Stack B ASW-R1
1000 POINT
Same as 10 POINT, except
Switch.
Stack A
1st, 2nd, 3rd ASW-R1X-1
4th
SCORE RESET
Armature
Frame P-7472-1
Spring Retainer P-7491
Switch,
1st, 2nd, 3rd, 4th ASW-R1X-1
Switch Plate (7) P-137-14

FL TORO

EL IUKU
4 Bank (Playfield Panel)
Relays as illustrated, page 49,
with variable components listed below
LEFT GREEN THUMPER BUMPER
Armature P-7469
Frame P-7472-1
Spring RetainerP-7491
Switch,
1st ASW-R1-4
2nd ASW-R1X-1
3rd
YELLOW THUMPER BUMPER
Same as LEFT GREEN THUMPER BUMPER
RIGHT GREEN THUMPER BUMPER
Same as LEFT GREEN THUMPER BUMPER
GREEN THUMPER BUMPER LIGHT
Same as LEFT GREEN THUMPER BUMPER,
except Switch,
1st ASW-R3-1
2nd ASW-R1-3
3rd ASW-R1-5
Switch Plate (4) P-137-14
officer in the control of the contro
15 Bank (Mounting Board)
Relays as illustrated, page 49,
with variable components listed below
EXTRA BALL
Armature P-7469
Frame
Spring RetainerP-7491
Switch,
1st, 2nd
4th
NO. 3 ROLLOVER LIGHT
Same as EXTRA BALL, except
Switch,
1st ASW-R3-1
2nd ,
3rd ASW-R1-5
NO. 2 ROLLOVER LIGHT
Same as NO. 3 ROLLOVER LIGHT
NO. 1 ROLLOVER LIGHT
Same as NO. 3 ROLLOVER LIGHT
NO. 3 MUSHROOM BUMPER
Same as EXTRA BALL, except
Switch,
1st, 2nd ASW-R1-4
3rd ASW-R1-1 NO.2 MUSHROOM BUMPER
Same as NO. 3 MUSHROOM BUMPER
NO. 1 MUSHROOM BUMPER
Same as NO. 3 MUSHROOM BUMPER
BALL INDEX
Same as EXTRA BALL, except
Switch,
1st, 2nd ASW-R1-3
3rd ASW-R1-5
OUTHOLE
Same as EXTRA BALL, except
Switch,
1st, 2nd ASW-R2-1
3rd, 4th, 5th ASW-R1-3
6+b ASW-R1-1

EL TORO

15 Bank (CONTINUED)
RESET
Same as EXTRA BALL, except
Switch,
1st, 2nd
3rd
4th
CREDIT
Same as EXTRA BALL, except
Switch,
1st, 2nd ASW-R1-3
3rd ASW-R1-1
3RD COIN CHUTE
Armature
Eyelet (2) M-122-19
Frame
Grommet (2) R-111-29
Spring Retainer
Switch,
Same as CREDIT
2ND COIN CHUTE
Same as 3RD COIN CHUTE
COIN
Same as 3RD COIN CHUTE, except
Switch,
Stack A
1st, 2nd, 3rd, 4th ASW-R1-3
Stack B
1st
2nd
LOCK
Same as EXTRA BALL, except
Switch,
1st ASW-R2-1
2nd, 3rd ASW-R1-3-7
4th ASW-R1-5
Switch Plate (16) P-137-14

LITTLE IOF

LITTLE JUE
Single Relays (Mounting Board)
Relays as illustrated, page 49,
with variable components listed below
DELAY AS-2716
Lamp E-125-44
Lamp Socket E-120-43
Lockwasher M-1700-5
Relay AS-2659-110
Armature P-7469
Frame P-7472-1
Spring RetainerP-7491
Switch,
1st
2nd ASW-R1-1
Switch Plate P-137-14
GAME OVER AS-2651-18
Interlock Relay: see page 88

6th ASW-R1-1

LITTLE JOE

LITTLE JUE	
Single Relays (Playfield Panel)
Relays as illustrated, page 49,	
with variable components list	
DOWN POST	AS-2659-81
Armature	P-7469
Frame	P-7472-1
Spring Retainer	P-7491
Switch, 1st	ASW-R1-4
1st	ASW-R1-1
Switch Plate	P-137-14
GATE RELAY ASSY	AS-2308-14
Bracket	P-6015-1
Relay	
Same as DOWN POST, exce	ept
Switch,	
1st	
2nd	ASW-R1-4
3 Bank (Mounting Board)	
Relays as illustrated, page 49,	
with variable components list	ed below
EXTRA BALL TARGET	
Armature	P-7469
Frame	P-7472-1
Spring Retainer	P-7491
Switch,	1041504
1st	ASW-R2-1 ASW-R1-4
4th	ASW-R1-5
OPEN GATE TARGET	A377 111 3
Same as EXTRA BALL TAF	RGET
MUSHROOM BUMPER	
Same as EXTRA BALL TAF	RGET, except
Switch,	
1st	ASW-R2-1
2nd	ASW-R1-4 ASW-R1X-1
3rd	ASW-R1-5
Switch Plate (3)	P-137-14
5 Bank (Back Cabinet Insert)	
Relays as illustrated, page 49,	
with variable components liste	ed below
10 POINT Armature	D 7460
Eyelet (2)	P-7469 M-122-19
Frame	P-7472-2
Grommet (2)	
Spring Retainer	
Switch,	
Stack A	
1st, 2nd, 3rd	
4th	ASW-R1-3
Stack B	0.010/ 0.4.4
1st	ASW-R1-4 ASW-R1-1
100 POINT	ASW-RI-I
Same as 10 POINT, except	
Switch,	
Stack A	
1st	ASW-R1-4
2nd, 3rd	ASW-R1X-1
4th	ASW-R1-3
Stack B	ASW-R1-1
1000 POINT Same as 10 POINT, except	
Switch,	
Stack B	
1st	ASW-R2-1
	ΔSW-R1X-1

2nd ASW-R1X-1

LITTLE JOE

5 Bank (CONTINUED)	
NO. 1 SCORE RESET	
Armature	P-7469
Frame	P-7472-1
Spring Retainer	P-7491
Switch,	
Stack A	
1st, 2nd, 3rd, 4th	A SW- D 1 V -
Stack B	ASW-NIX-
Same as Stack A	
NO. 2 SCORE RESET	
Same as NO. 1 SCORE RESI	ĒΤ
Switch Plate (10)	P-137-14
7 Bank (Playfield Panel)	
Relays as illustrated, page 49,	
with variable components liste	nd halaw
•	
LEFT YELLOW THUMPER	
RIGHT YELLOW THUMPE	
RIGHT RED THUMPER BU	MPER
LEFT RED THUMPER BUN	IPER
Above 4 Relays are identical	
Armature	P-7469
Frame	P-7472-1
Spring Retainer	P-7491
	F-7491
Switch,	
1st	ASW-R1-4
2nd	ASW-R1X-
3rd	ASW-R1-1
RED THUMPER BUMPER L	IGHT
YELLOW THUMPER BUMP	
Above 2 Relays are identical	211 210711
•	
Same as	
LEFT YELLOW THUMPER	R BUMPER,
except	
Switch	
1st	ASW-R3-1
2nd	ASW-R1-5
LOWER GATE	
Same as	
LEFT YELLOW THUMPER	R BUMPER,
except	
Switch,	
1st	ASW-R2-1
2nd	ASW-R1X-
3rd	ASW-R1-5
	P-137-14
Switch Flate (7)	1-137-14
0.0 1.01	
8 Bank (Mounting Board)	
Relays as illustrated, page 49,	
with variable components liste	d below
1ST DICE NO. 1	
Armature	P-7469
Frame	P-7472-1
	P-7491
•	1 7 - 3 1
Switch,	A CIM G 4 C
1st, 2nd, 3rd, 4th, 5th	ASW-R1-3
6th	ASW-R1-5
1ST DICE NO. 2	
Same as 1ST DICE NO. 1, ex	cept
Switch,	
Stack A	
1st, 2nd, 3rd, 4th	ASW-R1-3
Stack B	HOW IN I-O
	10111 51 5
1st, 2nd	ASW-R1-3
3rd	ASW-R1-5

LITTLE JOE

8 Bank(CONTINUED)	
1ST DICE NO. 3	
Same as 1ST DICE NO. 2, e.	xcept
Switch,	
Stack B	
1st, 2nd, 3rd	ASW-R1-3
4th	ASW-R1-5
1ST DICE NO. 4	
Same as 1ST DICE NO. 2	
1ST DICE NO. 5	
Same as 1ST DICE NO. 2	
1ST DICE NO. 6	
Same as 1ST DICE NO. 1	
500 POINT	
Same as 1ST DICE NO. 1, e.	xcept
Switch,	
1st	ASW-R2-1
2nd, 3rd	
4th	
3000 POINT	A5# 111 7
Same as 500 POINT	
Switch Plate (12)	D.137 1/
Switch Flate (12)	F-137-14
16 Bank (Mounting Board)	
Relays as illustrated, page 49,	
with variable components liste	ed below
COIN	D 7460
Armature	P-7469
Eyelet (2)	M-122-19
Frame	P-7472-2
Grommet (2)	R-111-29
Spring Retainer	P-7491
Switch,	
Stack A	
1st, 2nd, 3rd, 4th	ASW-R1-3
Stack B	
1st, 2nd	ASW-R1-3
3rd	ASW-R1-1
2ND COIN CHUTE	
Same as Stack B , COIN	
3RD COIN CHUTE	
Same as COIN, except	
'Switch,	
	ASW-R1-1
CREDIT	
Armature , , , , , , , , , , , , , , ,	P-7469
Frame	P-7472-1
Spring Retainer	P-7491
Switch,	
1st	ASW-R2 1
2nd, 3rd	ASW-R1-4
	ASW-R1-1
LOCK	
Same as CREDIT, except	
Switch,	
	ASW-R2-1
	ASW-R1-3-7
	A\$W-R1-5

ON NEXT PAGE

LITTLE JOE	SPACE TIME	SPACE TIME
		JI ACL TIME
16 Bank (CONTINUED)	Single Relays	6 Bank (Mounting Board)
RESET	(Mounting Board)	(CONTINUED)
Same as CREDIT, except Switch,	GAME OVERAS-2651-8 Interlock Relay: see page 88	TUNNEL
Stack A	(Playfield Panel)	Same as PLAYER RESET, except Switch.
1st ASW-R3-1	GATE RELAY ASSY AS-2308-14	1st ASW-R2-1
2nd ASW-R1-3	Same as GATE RELAY ASSY.	2nd
3rd ASW-R1X-1	Single Relay (Playfield Panel),	3rd
4th	LITTLE JOE, page 58	START TARGETS
Stack B		Same as PLAYER RESET, except
1st ASW-R2-1-7	5 Bank (Back Cabinet Insert)	Switch,
2nd	Relays as illustrated, page 49,	1st
3rd ASW-R1-1 PLAYER RESET	with variable components listed below	2nd, 3rd ASW-R1-4
Same as CREDIT, except	10 POINT Armature P-7469	4th ASW-R1-5
Switch,	Eyelet (2) M-122-19	EXTRA BALL TARGET
1st	Frame	Same as START TARGETS COLLECT
2nd ASW-R1-1	Grommet (2) R-111-29	Same as PLAYER RESET, except
OUTHOLE	Spring RetainerP-7491	Switch
Same as CREDIT, except	Switch,	1st
Switch,	Stack A	2nd, 3rd ASW-R1-3
Stack A	1st, 2nd, 3rd ASW-R1X-1	4th ASW-R1-1
1st ASW-R2-1	4th ASW-R1-3	Switch Plate (6) P-137-14
2nd	Stack B	
3rd, 4th ASW-R1-3 Stack B	1st	6 Bank (Playfield Panel)
1st. 2nd ASW-R1-3	100 POINT	Relays as illustrated, page 49,
3rd ASW-R1-1	Same as 10 POINT, except	with variable components listed below
BALL INDEX	Switch,	RIGHT RED THUMPER BUMPER
Same as CREDIT, except	Stack A	RIGHT BLUE THUMPER BUMPER LEFT RED THUMPER BUMPER
Switch,	1st ASW-R1-4	LEFT BLUE THUMPER BUMPER
1st	2nd, 3rd ASW-R1X-1	Above 4 Relays are identical
2nd	4th	Armature
TILT	Stack B ASW-R1-1	Frame
Same as CREDIT, except Switch.	1000 POINT	Spring RetainerP-7491
1st	Same as 10 POINT, except	Switch,
2nd	Switch, Stack B	1st
3rd, 4th ASW-R1-3	1st ASW-R1X-1	2nd
5th ASW-R1-5	2nd ASW-R1-1	ALTERNATOR
EXTRA BALL	NO. 1 SCORE RESET	Same as
Same as CREDIT, except	Armature P-7469	RIGHT RED THUMPER BUMPER,
Switch,	Frame	except
1st, 2nd, 3rd ASW-R2-1	Spring Retainer	Switch,
4th	Switch,	1st, 2nd, 3rd ASW-R-3
5th	Stack A	DOWN POST
TOTAL 4	1st, 2nd, 3rd, 4th ASW-R1X-1	Same as
Same as CREDIT, except Switch,	Stack B Same as Stack A	RIGHT RED THUMPER BUMPER,
1st ASW-R3-1	NO. 2 SCORE RESET	except
2nd, 3rd ASW-R1-3	Same as NO. 1 SCORE RESET	Switch, 1stASW-R1X-1
TOTAL 8	Switch Plate (10) P-137-14	2nd
Same as TOTAL 4		Switch Plate (6) P-137-14
TOTAL 7 OR 11	6 Bank (Mounting Board)	
Same as CREDIT, except	Relays as illustrated, page 49,	13 Bank (Mounting Board)
Switch,	with variable components listed below	Relays as illustrated, page 49,
1st, 2nd ASW-R3-1	PLAYER RESET	with variable components listed below
3rd ASW-R1-3 TOP AREA EXIT	Armature	COIN
Same as CREDIT, except	Spring Retainer	Armature AS-7469
Switch,	Switch,	Eyelet (2) M-122-19
1st, 2nd, 3rd, 4th ASW-R1-3	1st ASW-R3-1	Frame
5th	2nd	Grommet (2) R-111-29 Spring Retainer
EJECT HOLE	DELAY AS-2716	Switch,
Same as CREDIT, except	Same as DELAY,	Stack A
Switch,	Single Relay (Mounting Board),	1st, 2nd, 3rd, 4th ASW-R1-3
1st, 2nd, 3rd ASW-R1-3	LITTLE JOE, page 57	Stack B
4th		1st, 2nd
Switch Plate (20) P-137-14		3rd ASW-R1-1

SPACE TIME	MONTE CARLO	MONTE CARLO
	·	
13 Bank (CONTINUED) 2ND COIN CHUTE	Single Relays (Mounting Board)	16 Bank (CONTINUED)
Same as Stack B, COIN	GAME OVERAS-2651-31	2ND COIN CHUTE Same as COIN, except
3RD COIN CHUTE	Interlock Relay: see page 88	Switch,
Same as COIN, except	(Playfield Panel)	1st, 2nd ASW-R1-3
Switch,	GATE RELAY ASSY AS-2308-15	3rd ASW-R1-1
Stack B ASW-R1-1	Bracket	3RD COIN CHUTE
CREDIT Armature P-7469	Relay AS-2656-4 As illustrated, page 49.	Same as COIN, except Switch,
Frame	with variable components listed below	Stack B ASW-R1-1
Spring RetainerP-7491	Armature	CREDIT
Switch,	Frame P-7472-1	Armature P-7469
1st ASW-R2-1	Spring RetainerP-7491	Frame
2nd, 3rd ASW-R1-4	Switch,	Spring RetainerP-7491 Switch,
4th ASW-R1-1 LOCK	1st	1st ASW-R2-1
Same as CREDIT, except	3rd	2nd, 3rd ASW-R1-4
Switch,	Switch Plate P-137-14	4th
1st ASW-R2-1		LOCK
2nd, 3rd ASW-R1-3-7	3 Bank (Back Cabinet Insert)	Same as CREDIT, except
4th ASW-R1-5	Interlock Relays: see page 88	Switch, 1st
RESET Same as CREDIT, except	E Barda (Burd O Line (Line)	2nd, 3rd
Switch,	5 Bank (Back Cabinet Insert) Same as 5 Bank (Back Cabinet Insert),	4th ASW-R1-5
Stack A	SPACE TIME, page 59	RESET
1st ASW-R2-1		Same as CREDIT, except
2nd, 3rd, 4th ASW-R1-3	6 Bank (Playfield Panel)	Switch,
Stack B	Relays as illustrated, page 49,	Stack A
1st, 2nd ASW-R1-3 3rd	with variable components listed below	1st ASW-R3-1 2nd, 3rd, 4th ASW-R1-3
OUTHOLE	LEFT THUMPER BUMPER CENTER THUMPER BUMPER	Stack B
Same as CREDIT, except	RIGHT THUMPER BUMPER	1st ASW-R2-1-
Switch,	Above 3 Relays are identical	2nd, 3rd ASW-R2-1
Stack A	Armature P-7469	4th ASW-R1-1
1st ASW-R2-1	Frame	DELAY
2nd, 3rd, 4th ASW-R1-3	Spring RetainerP-7491	Same as DELAY Single Relay (Mounting Board),
Stack B 1st, 2nd ASW-R1-3	Switch, 1st	LITTLE JOE, page 57
3rd ASW-R1-1	2nd ASW-R1X-1	OUTHOLE
BALL INDEX	3rd	Same as CREDIT, except
Same as CREDIT, except	LOWER GATE MUSHROOM BUMPER	Switch,
Switch,	TOP GATE MUSHROOM BUMPER	Stack A 1st
1st, 2nd	Above 2 Relays are identical	2nd, 3rd, 4th ASW-R1-3
3rd ASW-R1-5	Same as LEFT THUMPER BUMPER, except	Stack B
Same as CREDIT, except	Switch.	1st ASW-R2-1
Switch,	1st, 2nd ASW-R1-4	2nd, 3rd : ASW-R1-3
1st ASW-R3-1	3rd	4th ASW-R1-1
2nd ASW-R2-1-7	DOWN POST	BALL INDEX
3rd, 4th ASW-R1-3	Same as LEFT THUMPER BUMPER	Same as CREDIT, except Switch,
5th ASW-R1-5 EXTRA BALL	except Switch,	1st, 2nd ASW-R1-3
Same as CREDIT, except	1st ASW-R1X-1	3rd
Switch,	2nd	EXTRA BALL
1st ASW-R2-1	Switch Plate (6) P-137-14	Same as CREDIT, except
2nd		Switch, 1st, 2nd ASW-R2-1
3rd	16 Bank (Mounting Board)	3rd ASW-R1-3
Same as CREDIT, except	Relays as illustrated, page 49,	4th ASW-R1-5
Switch,	with variable components listed below COIN	BONUS SCORE
1st, 2nd, 3rd, 4th, 5th ASW-R1-3	Armature	Same as CREDIT, except
6th ASW-R1-1	Eyelet (2) M-122-19	Switch,
RIGHT HOLE	Frame	1st, 2nd, 3rd ASW-R1-3
Same as LEFT HOLE	Grommet (2) R-111-29	4th
LEFT ALLEY Same as CREDIT, except	Spring Retainer P-7491	
Switch,	Switch, Stack A	CONTINUED
1st, 2nd, 3rd ASW-R1-3	1st, 2nd, 3rd, 4th ASW-R1-3	ON
4th ASW-R1-1	Stack B	NEXT PAGE
Switch Plate (17) P-137-14	1st, 2nd, 3rd ASW-R1-3	NEATRAGE

MONTE CARLO	ODDS & EVENS	ODDS & EVENS
16 Bank (CONTINUED)	4 Bank (CONTINUED)	11 Bank (CONTINUED)
BONUS CONTROL	1000 POINT	3RD COIN CHUTE
Same as CREDIT, except	Same as 10 POINT, except	Same as 2ND COIN CHUTE
Switch, 1st	Switch, Stack B	CREDIT Armature P-7469
2nd	1st ASW-R1X-1	Frame
3rd ASW-R1-5	2nd ASW-R1-1	Spring RetainerP-7491
PLAYER RESET	SCORE RESET	Switch,
Same as CREDIT, except	Armature P-7469	Same as Stack B, COIN
Switch,	Frame	LOCK
1st	Spring RetainerP-7491	Same as CREDIT, except
ODDS HOLE	Switch, 1st, 2nd, 3rd, 4th ASW-R1X-1	Switch, 1st ASW-R2-1
Same as CREDIT, except	Switch Plate (7) P-137-14	2nd, 3rd
Switch,		4th
Stack A	7 Bank (Playfield Panel)	RESET
1st, 2nd, 3rd, 4th ASW-R1-3	Relays as illustrated, page 49,	Same as CREDIT, except
Stack B	with variable components listed below LEFT BLUE THUMPER BUMPER	Switch,
1st	RED THUMPER BUMPER	1st ASW-R2-1-7 2nd, 3rd, 4th ASW-R2-1
4th	RIGHT BLUE THUMPER BUMPER	5th ASW-R2-1
EVENS HOLE	Above 3 Relays are identical	6th ASW-R1-1
Same as ODDS HOLE	Armature P-7469	OUTHOLE
END SUPER BONUS	Frame	Same as CREDIT, except
Same as CREDIT, except	Spring RetainerP-7491	Switch,
Switch,	Switch, 1st	1st
1st	2nd	2nd
Switch Plate (22) P-137-14	3rd ASW-R1-1	3rd, 4th, 5th ASW-R1-3 6th
	OPEN LOWER GATE MUSHROOM BUMPER	BALL INDEX
ODDS & EVENS	Same as LEFT BLUE THUMPER BUMPER,	Same as CREDIT, except
	except	Switch,
Single Relays	Switch,	1st, 2nd ASW-R1-3
(Mounting Board) DELAYAS-2716	1st	3rd ASW-R1-5
Same as DELAY,	2nd, 3rd	5000 POINT
Single Relay (Mounting Board)	CLOSE LOWER GATE MUSHROOM BUMPER	Same as CREDIT ODDS HOLE
LITTLE JOE, page 57	Same as LEFT BLUE THUMPER BUMPER,	EVENS HOLE
GAME AS-2651-17	except	Above 2 Relays are identical
Interlock Relay: see page 89	Switch,	Same as Credit, except
(Playfield Panel) GATE RELAY ASSY AS-2308-14	1st, 2nd ASW-R2-1	Switch,
Same as GATE RELAY ASSY.,	3rd	Stack A
Single Relay (Playfield Panel)	4th ASW-R1-5 DOWN POST	1st
LITTLE JOE, page 58	Same as LEFT BLUE THUMPER BUMPER,	Stack B
	except	1st
4 Bank (Back Cabinet Insert)	Switch,	2nd, 3rd ASW-R1-3
Relays as illustrated, page 49,	1st ASW-R1X-1	4th
with variable components listed below 10 POINT	2nd ASW-R1-1	Switch Plate (14) P-137-14
Armature	Switch Plate (7) P-137-14	TIME TONE
Eyelet (2) M-122-19	11 Bank (Mounting Board)	TIME ZONE
Frame ,	Relays as illustrated, page 49,	Single Relays
Grommet (2) R-111-29	with variable components listed below	(Back Cabinet Insert)
Spring RetainerP-7491	COIN	2ND COIN AS-2651-2
Switch,	Armature P-7469	Interlock Relay: see page 89
Stack A	Eyelet (2) M-122-19	(Mounting Board) DELAY
1st, 2nd, 3rd ASW-R1X-1 4th ASW-R1-3	Frame	Same as DELAY,
Stack B	Spring Retainer P-7491	Single Relay (Mounting Board),
1st ASW-R1-4	Switch,	LITTLE JOE, page 57
2nd ASW-R1-1	Stack A	GAME OVER AS-2651-8
100 POINT	1st, 2nd, 3rd, 4th ASW-R1-3	Interlock Relay: see page 89
Same as 10 POINT, except	Stack B	(Playfield Panel)
Switch, Stack A	1st, 2nd	GATE RELAY ASSY AS-2308-14
1st ASW-R1-4	3rd	Same as GATE RELAY ASSY. Single Relay (Playfield Panel),
2nd, 3rd ASW-R1X-1	Same as COIN, except	LITTLE JOE, page 58
4th	Switch	
Stack B ASW-R1-1	Same as Stack B, COIN	

TIME ZONE	TIME ZONE	TIME ZONE
4 Bank (Mounting Board)	6 Bank (Back Cabinet Insert)	13 Bank (CONTINUED)
Relays as illustrated, page 49	(CONTINUED FROM COLUMN ONE)	RESET
with variable components listed below	PLAYER NO. 1	Same as CREDIT, except
TUNNEL	Same as SCORES RESET, except	Switch,
Armature , P-7469	Switch,	Stack A
Frame P-7472-1	1st, 2nd, 3rd ASW-R3	1st
Spring Retainer P-7491	4th	2nd, 3rd, 4th ASW-R1-3
Switch,	Same as SCORES RESET, except	Stack B
1st	Switch,	1st, 2nd ASW-R1-3
2nd	1st, 2nd, 3rd, 4th ASW-R3	3rd
Same as TUNNEL, except	Switch Plate (10) P-137-14	Same as CREDIT, except
Switch,		Switch,
1st, 2nd ASW-R1-4	6 Bank (Playfield Panel)	1st, 2nd ASW-R1-3
3rd	Same as 6 Bank (Playfield Panel),	3rd
EXTRA BALL TARGET	SPACE TIME, page 59	TILT
Same as START TARGETS		Same as CREDIT, except
COLLECT	13 Bank (Mounting Board)	Switch,
Same as TUNNEL, except	Relays as illustrated, page 49,	1st ASW-R3-1
Switch,	with variable components listed below	2nd ASW-R2-1-7
1st	COIN	3rd, 4th ASW-R1-3
2nd, 3rd ASW-R1-3	Armature	5th ASW-R1-5
4th	Eyelet (2) M-122-19	EXTRA BALL
Switch Plate (4) P-137-14	Frame	Same as CREDIT, except
	Grommet (2)	Switch,
6 Bank (Back Cabinet Insert)	Spring RetainerP-7491	1st
Relays as illustrated, page 49,	Switch, Stack A	2nd
with variable components listed below	1st, 2nd, 3rd, 4th ASW-R1-3	LEFT HOLE
10 POINT Armature P-7469	Stack B	Same as CREDIT, except
Eyelet (2)	1st ASW-R1-3	Switch,
Frame	2nd ASW-R1-1	1st, 2nd, 3rd, 4th, 5th ASW-R1-3
Grommet (2) R-111-29	2ND COIN CHUTE	6th
Spring Retainer R-7491	Same as COIN, except	RIGHT HOLE
Switch,	Switch,	Same as LEFT HOLE
Stack A	1st, 2nd ASW-R1-3	LEFT ALLEY
1st, 2nd, 3rd ASW-R1X-1	3rd ASW-R1-1	Same as CREDIT, except
4th	3RD COIN CHUTE	Switch,
Stack B	Same as 2ND COIN CHUTE	1st, 2nd, 3rd ASW-R1-3
1st ASW-R1-4	CREDIT	4th
2nd	Armature	Switch Plate (15) P-137-14
100 POINT	Frame	
Same as 10 POINT, except	Spring RetainerP-7491	NIP-IT
Switch,	Switch,	
Stack A	Same as 2ND COIN CHUTE	Single Relays (Mounting Board)
1st	LOCK Same as CREDIT, except	DELAY AS-2716
2nd, 3rd	Switch.	Same as DELAY
4th ASW-R1-3	1st ASW-R2-1	Single Relay (Mounting Board)
Stack B ASW-R1-1	2nd, 3rd ASW-R1-3-7	LITTLE JOE, page 57
1000 POINT	4th	GAME OVER AS-2651-24 Interlock Relays: see page 89
Same as 10 POINT, except	RESET	OPEN FLIPPERS AS-2659-115
Switch, Stack B	Same as CREDIT, except	As illustrated, page 49,
1st ASW-R1X-1	Switch,	with variable components listed below
2nd	1st	Armature P-7469
SCORES RESET	2nd ASW-R2-1-7	Frame P-7472-1
Armature P-7469	3rd	Spring Retainer
Frame	4th, 5th ASW-R1-3	Switch,
Spring RetainerP-7491	6th	1st
Switch,		2nd ASW-R1-1
Stack A		Switch Plate P-137-14
1st, 2nd, 3rd, 4th ASW-R1X-1		
Stack B		
Same as Stack A		CONTINUED

CONTINUED ON NEXT PAGE

 2nd
 ASW-R1-3

 3rd
 ASW-R1-5

NIP-IT NIP-IT NIP.IT 7 Bank (CONTINUED) 15 Bank (Mounting Board) 5 Bank (Back Cabinet Insert) Relays as illustrated, page 49, BALL GRABBER Relays as illustrated, page 49 with variable components listed below with variable components listed below LEFT YELLOW THUMPER BUMPER 10 POINT COIN Armature P-7469 Armature P-7469 except Switch Eyelet (2) M-122-19 Eyelet (2) M-122-19 1st, 2nd ASW-R1-3-7 Frame P-7472-2 Frame P-7472-2 3rd ASW-R1-5 Grommet (2) R-111-29 Grommet (2) R-111-29 Switch Plate (7) P-137-14 Spring Retainer..... P-7491 Spring Retainer P-7491 Switch. Switch 8 Bank (Mounting Board) Stack A Stack A Relays as illustrated, page 49. 1st, 2nd, 3rd ASW-R1X-1 1st, 2nd, 3rd, 4th ASW-R1-3 with variable components listed below Stack B 4th ASW-R1-3 OPEN GATE 1st, 2nd ASW-R1-3 Stack B Armature P-7469 3rd ASW-R1-1 1st ASW-R1-4 Frame P-7472-1 2ND COIN CHUTE 2nd ASW-R1-1 Spring Retainer P-7491 Same as Stack B, COIN 100 POINT Switch. 3RD COIN CHUTE Same as 10 POINT, except 1st ASW-R1X-1 Same as COIN, except Switch Switch. Stack A 500 POINT 1st ASW-R1-4 Stack B ASW-R1-1 Same as OPEN GATE, except 2nd, 3rd ASW-R1X-1 Armature P-7469 4th ASW-R1-3 Switch. Stack B ASW-R2-1 Frame P-7472-1 2nd, 3rd ASW-R1-3 Spring Retainer..... P-7491 1st ASW-R2-1 2nd ASW-R1-1 4th ASW-R1-1 Switch. BONUS SCORE 1000 POINT 2nd, 3rd ASW-R1-4 Same as 10 POINT, except Same as OPEN GATE, except Switch. ASW-R1-1 Switch, LOCK Stack A Stack B Same as CREDIT, except 1st ASW-R1X-1 1st, 2nd ASW-R2-1 2nd ASW-R1-1 3rd, 4th ASW-R1-3 Switch, NO. 1 SCORE RESET Stack B 2nd, 3rd ASW-R1-3-7 Armature P-7469 Same as 500 POINT 4th ASW-R1-5 Frame P-7472-1 GATE TARGET Same as OPEN GATE, except RESET Spring Retainer P-7491 Same as CREDIT, except Switch Switch. 1st, 2nd ASW-R1-4 Switch, Stack A ASW-R1-1 1st, 2nd, 3rd, 4th ASW-R1X-1 Stack A MUSHROOM BUMPER 1st ASW-R3-1 Same as OPEN GATE, except 2nd, 3rd, 4th ASW-R1-3 Same as Stack A Switch. Stack B NO. 2 SCORE RESET 1st ASW-R1X-1 1st ASW-R2-1 Same as NO. 1 SCORE RESET 2nd ASW-R1-4 2nd ASW-R2-1-7 Switch Plate (10) P-137-14 3rd ASW-R1-1 3rd ASW-R1-3 ADVANCE BONUS 7 Bank (Playfield Panel) Same as MUSHROOM BUMPER Relays as illustrated, page 49, OUT HOLE BONUS TARGET with variable components listed below Same as CREDIT, except Same as OPEN GATE, except LEFT YELLOW THUMPER BUMPER Switch 1st ASW-R3-1 Switch, RIGHT YELLOW THUMPER BUMPER 1st ASW-R1-4 2nd, 3rd ASW-R1-3 BOTTOM RED THUMPER BUMPER 2nd ASW-R1-1 4th ASW-R1-1 TOP RED THUMPER BUMPER **BONUS HOLE** Above 4 Relays are identical RALL INDEX Same as OPEN GATE, except Armature P-7469 Same as CREDIT, except Frame P-7472-1 1st, 2nd ASW-R3 1st, 2nd ASW-R2-1 Spring Retainer P-7491 3rd, 4th, 5th..... ASW-R1-3 3rd, 4th ASW-R1-3 Switch. 6th ASW-R1-5 ASW-R1-5 1st ASW-R1-4 5th Switch Plate (9) P-137-14 2nd ASW-R1X-1 TILT Same as CREDIT, except 3rd ASW-R1-1 LIGHT RED THUMPER BUMPERS Switch, LIGHT YELLOW THUMPER BUMPERS ASW-R2-1-7 2nd, 3rd, 4th, 5th ASW-R1-3 Above 2 Relays are identical ASW-R1-5 LEFT YELLOW THUMPER BUMPER Switch. 1st ASW-R3-1

WHEN ORDERING PART, SPECIFY PART NO. AND NAME OF GAME

NIP-IT	HI-LO ACE	HI-LO ACE
15 Bank (CONTINUED) 2ND BALL Same as CREDIT, except Switch, 1st, 2nd	14 Bank (Mounting Board) Relays as illustrated, page 49, with variable components listed below COIN Armature P-7469 Eyelet (2) M-122-19 Frame P-7472-2 Grommet (2) R-111-29 Spring Retainer P-7491 Switch, Stack A 1st, 2nd, 3rd, 4th ASW-R1-3 Stack B	14 Bank (CONTINUED) ALTERNATOR Same as CREDIT, except Switch, 1st, 2nd, 3rd, 4th, 5th ASW-R3 SPECIAL Same as CREDIT, except Switch, 1st, 2nd, 3rd ASW-R1-3 4th ASW-R1-1 TRIPLE TARGET Same as CREDIT, except Switch,
PLAYER RESET Same as CREDIT, except Switch, 1st	1st, 2nd	1st ASW-R1-4 2nd ASW-R1-1 Switch Plate (15) P-137-14
2nd, 3rd ASW-R2-1 4th ASW-R1-3	3RD COIN CHUTE Same as Stack B, COIN	CIRCUS
5th	CREDIT Armature	Single Relay (Mounting Board) GAME OVER
Same as BALL RELEASE 5000 SCORE Same as CREDIT, except	Switch Same as Stack B, COIN LOCK	4 Bank (Back Cabinet Insert) Interlock Relays: see page 89
Switch, 1st ASW-R2-1 2nd, 3rd, 4th ASW-R1-3 5th ASW-R1-1 Switch Plate (18) P-137-14	Same as CREDIT, except Switch, 1st	5 Bank (Back Cabinet Insert) Relays as illustrated, page 49, with variable components listed below Armature
HI-LO ACE	Same as CREDIT, except Switch,	Frame
Single Relays (Mounting Board) GAME	1st	Switch, Stack A 1st, 2nd, 3rd
7 Bank (Playfield Panel) Same as 7 Bank (Playfield Panel), LITTLE JOE, page 58	Same as CREDIT, except Switch, 1st, 2nd, 3rd ASW-R2-1 4th, 5th ASW-R1-3 6th ASW-R1-1 500 POINT Same as CREDIT, except	Stack B 1st ASW-R2-1 2nd ASW-R1X-1 3rd ASW-R1-1

CONTINUED ON NEXT PAGE

2nd, 3rd ASW-R1-3

Switch,

1st, 2nd, 3rd ASW-R1-3

CIRCUS CIRCUS CIRCUS 8 Bank (CONTINUED) 14 Bank (CONTINUED) 5 Bank (Back Cabinet Insert) (CONTINUED FROM PAGE 64) LEET LANE OUTHOLE Same as BONUS ADVANCE, except Same as CREDIT, except NO. 1 SCORE BESET Switch. Armature . . , . . . , P-7469 Switch 1st, 2nd. ASW-R1-4 Stack A 3rd ASW-R1-1 1st, 2nd ASW-R2-1 Spring Retainer P-7491 Switch. RIGHT LANE 3rd, 4th ASW-R1-3 Same as LEFT LANE Stack B Stack A LIGHT LEFT LANE 1st, 2nd, 3rd, 4th ASW-R1X-1 1st, 2nd ASW-R1-3 Same as BONUS ADVANCE, except 3rd ASW-R1-1 Stack B BALL INDEX Same as Stack A 1st ASW-R3-1 NO. 2 SCORE RESET Same as CREDIT, except 2nd, 3rd ASW-R1-3 Switch. Same as NO. 1 SCORE RESET 4th ASW-R1-5 1st ASW-R3-1 Switch Plate (10) P-137-14 LIGHT RIGHT LANE Same as LIGHT LEFT LANE 3rd ASW-R1-5 5 Bank (Mounting Board) Switch Plate (8) P-137-14 TILT Relays as illustrated, page 49. with variable components listed below Same as CREDIT, except 14 Bank (Mounting Board) DOUBLE BONUS Switch. Relays as illustrated, page 49. 1st ASW-R3-1 Armature P-7469 with variable components listed below 2nd ASW-R2-1-7 Frame P-7472-1 COIN Spring Retainer , P-7491 4th ASW-R1-3 Switch. Eyelet (2) M-122-19 1st, 2nd ASW-R1-4 Frame P-7472-2 EXTRA BALL 3rd, 4th ASW-R1-3 Grommet (2) R-111-29 Same as CREDIT, except 500 POINT Spring Retainer........... P-7491 Switch. Same as DOUBLE BONUS, except Switch. 1st, 2nd, 3rd ASW-R2-1 Switch. Stack A 4th ASW-R1-3 1st, 2nd ASW-R1-3 1st, 2nd, 3rd, 4th ASW-R1-3 3rd ASW-R1-1 Stack B BONUS SCORE EXTRA BALL 1st, 2nd ASW-R1-3 Same as Credit, except Same as DOUBLE BONUS, except 3rd ASW-R1-1 Switch. Switch. 2ND COIN CHUTE 1st, 2nd, 3rd ASW-R1-3 1st, 2nd, 3rd ASW-R1-3 Same as Stack B, COIN 4th ASW-R1-1 LEFT EXTRA BALL TARGET 3RD COIN CHUTE **BONUS ZERO** RIGHT EXTRA BALL TARGET Same as COIN, except Same as CREDIT, except Above 2 Relays are identical Switch. Same as DOUBLE BONUS, except Stack B ASW-R1-1 1st ASW-R3-1 Switch CREDIT 2nd..... ASW-R2-1 1st, 2nd, 3rd ASW-R1-4 Armature P-7469 3rd, 4th 5th ASW-R1-3 PLAYER RESET Switch Plate (5) P-137-14 Spring Retainer.....P-7491 Same as CREDIT, except Switch, 8 Bank (Playfield Panel) Switch. 1st ASW-R2-1 1st ASW-R3-1 Relays as illustrated, page 49. 2nd, 3rd ASW-R1-4 2nd ASW-R1-1 with variable components listed below 4th ASW-R1-1 Switch Plate (18) P-137-14 BONUS ADVANCE LOCK Armature P-7469 Same as CREDIT, except Frame P-7472-1 **BIG SHOW** Spring Retainer......... P-7491 1st ASW-R2-1 Switch, Single Relay (Mounting Board) 2nd, 3rd ASW-R1-3-7 1st ASW-R1X-1 GAME OVER AS-2651-31 2nd ASW-R1-1 Interlock Relay: see page 89 RESET THUMPER BUMPER Same as CREDIT, except Same as BONUS ADVANCE, except 3 Bank (Back Cabinet Insert) Switch. Switch, Interlock Relays: see page 89 1st ASW-R1-4 1st ASW-R3-1 5 Bank (Mounting Board) 2nd, 3rd, 4th ASW-R1-3 3rd ASW-R1-1 Same as 5 Bank (Mounting Board), Stack B ALTERNATOR CIRCUS, column 1, this page 1st, 2nd ASW-R2-1-7 Same as BONUS ADVANCE, except 3rd ASW-R2-1 Switch 4th ASW-R1-1 1st, 2nd ASW-R3-1 DELAY AS-2716 TOP CENTER LANE Same as DELAY. Same as BONUS ADVANCE, except

Single Relay (Mounting Board)
LITTLE JOE, page 57

BIG SHOW 6 Bank (Back Cabinet Insert) Relays as illustrated, page 49, with variable components listed below 10 POINT Armature P-7469 Eyelet (2) M-122-19 Stack A 1st, 2nd, 3rd ASW-R1X-1 4th ASW-R1-3 Stack B 1st ASW-R1-4 2nd ASW-R1-1 100 POINT Same as 10 POINT, except Switch. Stack A 1st ASW-R1-4 2nd, 3rd ASW-R1X-1 4th ASW-R1-3 Stack R 1st ASW-R2-1 2nd ASW-R1-1 1000 POINT Same as 10 POINT, except Switch. Stack B 1st ASW-R2-1 2nd ASW-R1X-1 3rd ASW-R1-1 SCORES RESET Armature P-7469 Frame P-7472-1 Spring Retainer P-7491 Switch Stack A 1st, 2nd, 3rd, 4th ASW-R1X-1 Stack B Same as Stack A 2ND PLAYER (A) Same as SCORES RESET, except Switch, 1st, 2nd, 3rd ASW-R3 4th ASW-R1-3 2ND PLAYER (B) Same as SCORES RESET, except 1st, 2nd, 3rd, 4th ASW-R3 Switch Plate (10) P-137-14 8 Bank (Playfield Panel) Same as 8 Bank (Playfield Panel), CIRCUS, page 65

BIG SHOW

DIA SUCAA	
13 Bank (Mounting Board)	
COIN	
Armature P-7469	
Eyelet (2) M-122-1	9
Frame P-7472-2	2
Grommet (2) R-111-29	9
Spring Retainer P-7491	
Switch,	
Stack A	
1st, 2nd, 3rd, 4th ASW-R1	-3
Stack B	•
1st	-3
2nd	
2ND COIN CHUTE	7
Same as COIN, except	
•	
Switch,	2
1st, 2nd	
3rd ASW-R1	- 1
3RD COIN CHUTE	
Same as 2ND COIN CHUTE	
CREDIT	
Armature P-7469	
Frame P-7472-1	ì
Spring RetainerP-7491	
Switch,	
1st, 2nd ASW-R1	-4
3rd ASW-R1	-1
LOCK	
Same as CREDIT, except	
Switch,	
1st ASW-R2	-1
2nd, 3rd ASW-R1	
4th ASW-R1	
RESET	
Same as CREDIT, except	
Switch,	
Stack A	
1st ASW-R3	-1
2nd	
3rd, 4th ASW-R1	
Stack B	
1st, 2nd ASW-R2	-17
3rd ASW-R1	
DELAY	
Same as DELAY,	
Single Relay (Mounting Board)	
LITTLE JOE, page 57	
OUTHOLE	
Same as CREDIT, except	
Switch,	
Stack A	
1st, 2nd ASW-R2	
3rd, 4th ASW-R1	i-3
Stack B	
1st, 2nd ASW-R1	
3rd ASW-R1	-1
BALL INDEX	
Same as CREDIT, except	
Switch,	
1st ASW-R3	3-1
2nd ASW-R1	-3
2rd A C1M P 1	

BIG SHOW

13 Bank (CONTINUED)
TILT
Same as CREDIT, except Switch,
1st ASW-R3-1
2nd ASW-R2-17
3rd ASW-R2-1
4th ASW-R3-1
5th ASW-R1-5
EXTRA BALL
Same as CREDIT, except
Switch,
1st, 2nd, 3rd ASW-R2-1
4th
5th
BONUS SCORE
Same as CREDIT, except
Switch,
1st, 2nd, 3rd ASW-R1-3
4th ASW-R1-1
BONUS ZERO
Same as CREDIT, except
Switch,
1st ASW-R3-1
2nd ASW-R2-1
3rd, 4th, 5th ASW-R1-3
Switch Plate (16) P-137-14
CHAMP
Single Relay (Mounting Board)
GAME OVER AS-2651-24
Interlock Relay: see page 89
4 Bank (Back Cabinet Insert)
Interlock Relays: see page 89
moneta moneyor ooo paga as
5 Bank (Back Cabinet Insert)
Same as 5 Bank (Back Cabinet Insert),
NIP-IT, page 63
5 Bank (Playfield Panel)
Relays as illustrated, page 49,
with variable components listed below
BONUS ADVANCE
Armature P-7469
Frame
Spring RetainerP-7491
Switch,
1st
2nd
YELLOW THUMPER BUMPER
GREEN THUMPER BUMPER

CONTINUED ON NEXT PAGE

Above 2 Relays are identical

Switch

Same as BONUS ADVANCE, except

 1st
 ASW-R1-4

 2nd
 ASW-R1X-1

 3rd
 ASW-R1-1

3rd ASW-R1-5

CHAMP	CHAMP	CHAMP
5 Bank (Playfield Panel)	14 Bank (CONTINUED)	14 Bank (CONTINUED)
(CONTINUED FROM PAGE 66)	2ND COIN CHUTE	BONUS ZERO
15,0 00 BONUS	Same as Stack B, COIN	Same as CREDIT, except
Same as BONUS ADVANCE, except	3RD COIN CHUTE	Switch,
Switch, 1st, 2nd, 3rd, 4th, 5th ASW-R1-3	Same as COIN, except Switch,	1st ASW-R3-1 2nd
SPINNER	Stack B ASW-R1-1	3rd, 4th, 5th ASW-R1-3
Same as BONUS ADVANCE, except	CREDIT	PLAYER RESET
Switch,	Armature P-7469	Same as CREDIT, except
1st	Frame	Switch,
2nd	Spring Retainer P-7491 Switch,	1st
4th	1st ASW-R2-1	2nd ASW-R1-1 Switch Plate (18) P-137-14
Switch Plate (5) P-137-14	2nd, 3rd ASW-R1-4	Switch Flate (18)
	4th	TWIN WIN
7 Bank (Mounting Board)	LOCK	TWIN WIN
Relays as illustrated, page 49,	Same as CREDIT, except	Single Relays (Mounting Board)
with variable components listed below DOUBLE BONUS	Switch, 1st ASW-R2-1	GAME OVER AS-2651-24
Armature P-7469	2nd, 3rd ASW-R2-1	Interlock Relays: see page 89
Frame	4th	GREEN SPECIAL LIGHT AS-2659-126
Spring Retainer	RESET	As illustrated, page 49, with variable components listed below
Switch,	Same as CREDIT, except	Armature
1st, 2nd ASW-R1-3	Switch,	Frame
SPECIAL SPECIA	Stack A	Spring RetainerP-7491
Same as DOUBLE BONUS, except Switch.	1st ASW-R3-1 2nd, 3rd, 4th ASW-R1-3	Switch,
1st ASW-R1X-1	Stack B	1st, 2nd
2nd	1st, 2nd ASW-R2-17	3rd
YELLOW LANE 500	3rd ASW-R2-1	SPECIAL CONTROL
GREEN LANE 500	4th	Same as GREEN SPECIAL LIGHT
Above 2 Relays are identical	DELAY AS-2716	except
Same as DOUBLE BONUS, except Switch,	Same as DELAY,	Switch,
1st ASW-R1-4	Single Relay (Mounting Board), LITTLE JOE, page 57	1st, 2nd ASW-R2-1
2nd, 3rd ASW-R1-3	OUTHOLE	3rd
4th	Same as CREDIT, except	4 Bank (Back Cabinet Insert)
LIGHT YELLOW LANE	Switch,	Relays as illustrated, page 49,
LIGHT GREEN LANE	Stack A	with variable components listed below
Above 2 Relays are identical	1st, 2nd ASW-R2-1	2ND COIN AS-2651-35
Same as DOUBLE BONUS, except Switch,	3rd, 4th ASW-R1-3 Stack B	Interlock Relays: see page 89
1st ASW-R3-1	1st, 2nd ASW-R1-3	2ND PLAYER (A)
2nd, 3rd ASW-R1-3	3rd ASW-R1-1	Armature
4th	BALL INDEX	Spring Retainer P-7491
TOP HOLE	Same as CREDIT, except	Switch,
Same as DOUBLE BONUS, except	Switch, 1stASW-R3-1	1st, 2nd, 3rd, 4th ASW-R3
Switch, 1st, 2nd, 3rd, 4th, 5th ASW-R1-3	2nd	5th, 6th ASW-R1-3
6th ASW-R1-5	3rd	2ND PLAYER (B)
Switch Plate (7) P-137-14	TILT	Same as 2ND PLAYER (A), except
	Same as CREDIT, except	Switch, 1st, 2nd, 3rd, 4th, 5th, 6th . ASW-R3
14 Bank (Mounting Board)	Switch,	2ND PLAYER (C)
Relays as illustrated, page 49, with variable components listed below	1st	Same as 2ND PLAYER (B)
COIN	3rd, 4th, 5th ASW-R1-3	Switch Plate (4) P-137-14
Armature P-7469	6th ASW-R1-5	
Eyelet (2) M-122-19	EXTRA BALL	
Frame P-7472-2	Same as CREDIT, except	
Grommet (2) R-111-29	Switch,	
Spring RetainerP-7491 Switch,	1st, 2nd ASW-R2-1 3rd ASW-R1-3	
Stack A	4th	
1st, 2nd, 3rd, 4th ASW-R1-3	BONUS SCORE	
Stack B	Same as CREDIT, except	
1st, 2nd	Switch,	
3rd	1st, 2nd, 3rd ASW-R1-3	
	4th ASW-R1-1	

TWIN WIN	TWIN WIN	TWIN WIN
7 Bank (Playfield Insert)	8 Bank (Mounting Board)	8 Bank (Playfield Panel)
Relays as illustrated, page 49,	(CONTINUED FROM COLUMN 1)	(CONTINUED FROM COLUMN 2)
with variable components listed below	EXTRA BALL	ALTERNATOR
10 POINT	Same as SPECIAL, except	Same as YELLOW THUMPER BUMPER,
Armature P-7469	Switch,	except
Eyelet (2) M-122-19	1st, 2nd, 3rd ASW-R2-1	Switch,
Frame P-7472-2	4th, 5th ASW-R1-3	1st, 2nd, 3rd, 4th ASW-R-3
Grommet (2) R-111-29	6th	Switch Plate (9) P-137-14
Spring Retainer P-7491	EXTRA BALL LIGHT	
Switch,	Same as SPECIAL, except	15 Bank (Mounting Board)
Stack A	Switch,	Relays as illustrated, page 49,
1st, 2nd, 3rd ASW-R1X-1	1st, 2nd, 3rd ASW-R1-3 YELLOW SPECIAL LIGHT	with variable components listed below
4th ASW-R1-3 Stack B	Same as SPECIAL, except	COIN
1st ASW-R1-4	Switch,	Armature
2nd ASW-R1-1	1st, 2nd ASW-R1-3	Frame
100 POINT	3rd	Grommet (2) R-111-29
Same as 10 POINT, except	YELLOW BONUS ZERO	Spring Retainer P-7491
Switch,	GREEN BONUS ZERO	Switch,
Stack A	Above 2 Relays are identical	Stack A
1st ASW-R1-4	Same as SPECIAL, except	1st, 2nd, 3rd, 4th ASW-R1-3
2nd, 3rd ASW-R1X-1	Switch,	Stack B
4th ASW-R1-3	1st, 2nd ASW-R2-1	1st ASW-R1-3
Stack B	3rd, 4th ASW-R1-3	2nd ASW-R1-1
1st ASW-R2-1	LEFT EXTRA BALL MUSHROOM BUMPER	2ND COIN CHUTE
2nd ASW-R1-1	RIGHT EXTRA BALL MUSHROOM BUMPER	Same as COIN, except
1000 POINT	Above 2 Relays are identical	Switch,
Same as 10 POINT, except	Same as SPECIAL, except	1st, 2nd ASW-R1-3
Switch,	Switch,	3rd ASW-R1-1
Stack B	1st, 2nd, 3rd ASW-R1-4	3RD COIN CHUTE
1st, 2nd ASW-R1X-1	4th	Same as 2ND COIN CHUTE
3rd ASW-R1-1	Switch Plate (8) P-137-14	CREDIT
NO. 1 SCORE RESET		Armature P-7469
Armature P-7469	8 Bank (Playfield Panel)	Frame
Frame P-7472-1	Relays as illustrated, page 49,	Spring Retainer P-7491
Spring Retainer P-7491	with variable components listed below	Switch,
Switch,	YELLOW THUMPER BUMPER	1st, 2nd ASW-R1-4
Stack A	GREEN THUMPER BUMPER	3rd ASW-R1-1
1st, 2nd, 3rd, 4th ASW-R1X-1	YELLOW CAR ADVANCE	LOCK
Stack B	GREEN CAR ADVANCE	Same as CREDIT, except
Same as Stack A	Above 4 Relays are identical Armature ASW-R-7469	Switch,
NO. 2 SCORE RESET	Frame	1st
Same as NO. 1 SCORE RESET, except	Spring Retainer ASW-P-7491	2nd, 3rd ASW-R1-37
Switch, Stack B	Switch,	4th
	1st ASW-R1-4	
1st, 2nd ASW-R1X-1 YELLOW LAPS ADVANCE	2nd ASW-R1X-1	Same as CREDIT, except Switch,
GREEN LAPS ADVANCE	3rd ASW-R1-1	Stack A
Above 2 Relays are identical	CAR ADVANCE	1st ASW-R3-1
Same as NO. 1 SCORE RESET, except	Same as YELLOW THUMPER BUMPER,	2nd
Switch,	except	3rd, 4th ASW-R1-3
1st, 2nd ASW-R1X-1	Switch,	Stack B
3rd	1st	1st
Switch Plate (12) P-137-14	2nd, 3rd ASW-R1X-1	2nd, 3rd ASW-R2-1
	4th	4th
8 Bank (Mounting Board)	3 CAR ADVANCE	DELAY AS-2716
Relays as illustrated, page 49,	Same as YELLOW THUMPER BUMPER,	Same as DELAY
with variable components listed below	except	Single Relay (Mounting Board)
SPECIAL	Switch,	LITTLE JOE, page 57
Armature P-7469	1st, 2nd, 3rd ASW-R1-3	
Frame	4th ASW-R1-1	
Spring Retainer P-7491	5 CAR ADVANCE	
Switch,	Same as YELLOW THUMPER BUMPER,	
1st, 2nd ASW-R1-3	except	1
3rd ASW-R1-1	Switch,	CONTINUED
	Stack A	ON
	1st, 2nd, 3rd, 4th ASW-R1-3	NEXT PAGE
	Stack B ASW-R1-1	[

TWIN WIN

15 Bank (Mounting Board)
(CONTINUED FROM PAGE 68)
OUTHOLE
Same as CREDIT, except
Switch,
Stack A
1st ASW-R2-1
2nd, 3rd, 4th ASW-R1-3
Stack B
1st, 2nd ASW-R2-1
3rd
BALL INDEX
Same as CREDIT, except
Switch,
1st ASW-R3-1
2nd ASW-R1-3
3rd
TILT
Same as CREDIT, except
Switch,
1st ASW-R3-1
2nd ASW-R2-17
3rd, 4th ASW-R1-3
5th
BALL SHOOTER
Same as CREDIT, except
Switch,
1st, 2nd ASW-R1-3
3rd ASW-R1-1
YELLOW HOLE
Same as CREDIT, except
Switch,
1st, 2nd, 3rd ASW-R1-3
4th ASW-R1-1
GREEN HOLE
Same as YELLOW HOLE
YELLOW BONUS
Same as CREDIT, except
Switch,
1st ASW-R2-1
2nd, 3rd, 4th, 5th ASW-R1-3
6th ASW-R1-1
GREEN BONUS
Same as YELLOW BONUS
Switch Plate (18) P-137-14

SKY KINGS

SKY KINGS

4 Bank (Back Cabinet Insert)
Relays as illustrated, page 49,
with variable components listed below
10 POINT
Armature
Eyelet (2)
Frame
Grommet (2)
Spring Retainer P-7491 Switch,
Stack A
1st, 2nd, 3rd ASW-R1X-1
4th
Stack B
1st ASW-R1-4
2nd ASW-R1-1
100 POINT
Same as 10 POINT, except
Switch,
Stack A
1st
2nd, 3rd ASW-R1X-1
4th ASW-R13 Stack B
1st ASW-R2-1
2nd ASW-R1-1
1000 POINT
Same as 10 POINT, except
Switch,
Stack B
1st ASW-R1X-1
2nd
SCORE RESET
Armature
Frame
Spring Retainer P-7491
Switch,
1st, 2nd, 3rd, 4th ASW-R1X-1
5 Bank (Playfield Panel)
Same as 5 Bank (Playfield Panel),
CHAMP, page 66
7 Bank (Mounting Board)
Relays as illustrated, page 49,
with variable components listed below
DOUBLE BONUS AS-2659-151
Armature
Frame
Switch,
1st, 2nd ASW-R1-3
3rd ASW-R1-5
SPECIAL
Same as DOUBLE BONUS, except
Switch,
1st ASW-R1X-1
2nd
YELLOW LANE 500 AS-2659-152
Same as DOUBLE BONUS, except
Switch,
1st
2nd, 3rd ASW-R1-3
4th
GREEN LANE 500 AS-2659-152

SKY KINGS

7 Bank (CONTINUED)
LIGHT YELLOW LANE AS-2659-153
Same as DOUBLE BONUS, except
Switch,
1st ASW-R3-1
2nd, 3rd ASW-R1-3
4th
LIGHT GREEN LANE ASW-2659-153
Same as LIGHT YELLOW LANE
TOP HOLE AS-2661-6
Same as DOUBLE BONUS, except
Switch,
1st, 2nd, 3rd, 4th, 5th ASW-R1-3
6th
Switch Plate (7) P-137-14
14 Bank (Mounting Board)
Relays as illustrated, page 49,
with variable components listed below
COIN AS-2662-135
Armature P-7469
Eyelet (2) M-122-19
Frame
Grommet (2) R-111-29
Spring Retainer P-7491
Switch.
Stack A
1st, 2nd, 3rd, 4th ASW-R1-3
Stack B
1st
2nd ASW-R1-1
2ND COIN CHUTE AS-2659-142
Same as COIN, except
Switch,
1st, 2nd ASW-R1-3
3rd
3RD COIN CHUTE AS-2659-142
Same as 2ND COIN CHUTE
CREDIT AS-2659-150
Armature
Frame
Spring RetainerP-7491
Switch,
Same as 2ND COIN CHUTE
LOCK AS-2659-140
Same as CREDIT, except
Switch,
1st ASW-R2-1
2nd, 3rd
4th
RESET
Same as CREDIT, except
Switch,
*
Stack A
1st ASW-R3-1
2nd ASW-R2-1
3rd, 4th ASW-R1-3
Stack B
1st ASW-R2-17
2nd
3rd ASW-R1-1
DELAY AS-2716
Same as DELAY,
Single Relay (Mounting Board)
LITTLE JOE, page 57
LITTLE JOE, page 5/

Same as YELLOW LANE 500

SKY KINGS	AMIGO	AMIGO
14 Bank (CONTINUED)	7 Bank (CONTINUED)	8 Bank (CONTINUED)
OUTHOLE AS-2662-136	EXTRA BALL LIGHT	HOLE
Same as CREDIT, except	Same as ADVANCE BONUS, except	Same as LIGHT LEFT
Switch,	Switch,	THUMPER BUMPER LANE,
Stack A	1st, 2nd ASW-R1-3	except
1st, 2nd ASW-R2-1	SPECIAL LIGHT	Switch,
3rd, 4th ASW-R1-3	Same as ADVANCE BONUS, except	Stack A
Stack B	Switch,	1st, 2nd, 3rd, 4th ASW-R1-3
1st, 2nd, 3rd ASW-R1-3	1st ASW-R1X-1	Stack B
4th ASW-R1-1	2nd	1st
BALL INDEX AS-2659-153	FREE BALL GATE	2nd
Same as LIGHT YELLOW LANE,	Same as ADV ANCE BONUS, except	Switch Plate (9) P-137-14
7 Bank (Mounting Board),	Switch,	AA Barala (tale and tale a)
SKY KINGS, page 69	1st	14 Bank (Mounting Board)
SINGLE EXTRA BALL AS-2659-149	Switch Plate (7) P-137-14	Relays as illustrated, page 49,
Same as CREDIT, except	Switch Flate (7)	with variable components listed below COIN
Switch,	8 Bank (Mounting Board)	Armature
1st, 2nd ASW-R2-1 3rd	Relays as illustrated, page 49,	Eyelet (2) M-122-19
4th	with variable components listed below	Frame
BONUS SCORE AS-2660-12	LIGHT LEFT	Grammet (2) R-111-29
Same as CREDIT, except	THUMPER BUMPER LANE	Spring Retainer P-7491
Switch,	LIGHT RIGHT	Switch,
1st, 2nd, 3rd, 4th ASW-R1-3	THUMPER BUMPER LANE	Stack A
5th ASW-R1-1	Above 2 Relays are identical	1st, 2nd, 3rd, 4th ASW-R1-3
BONUS ZERO AS-2660-15	Armature P-7469	Stack B
Same as CREDIT, except	Frame	1st, 2nd ASW-R1-3
Switch,	Spring RetainerP-7491	3rd
1st ASW-R3-1	Switch,	2ND COIN CHUTE AS-2659-142
2nd	1st	Same as 2ND COIN,
3rd, 4th, 5th ASW-R1-3	2nd ASW-R1-3	14 Bank (Mounting Board),
MULTIPLE EXTRA BALL AS-2659-148	3rd	SKY KINGS, page 69
Same as CREDIT, except	DOUBLE BONUS	CREDIT AS-2659-141
Switch,	Same as LIGHT LEFT	Armature
1st	THUMPER BUMPER LANE,	Frame
2nd	except	Spring Retainer P-7491
3rd	Switch,	Switch, 1st
5000 AS-2659-150	1st, 2nd ASW-R1-3 SPINNER LIGHT	2nd, 3rd ASW-R1-4
Same as CREDIT, 14 Bank (Mounting Board),	Same as LIGHT LEFT	4th
SKY KINGS, page 69	THUMPER BUMPER LANE	LOCK
Switch Plate (17) P-137-14	SPINNER	Same as LOCK,
Switch Flato (777	Same as LIGHT LEFT	14 Bank (Mounting Board),
44400	THUMPER BUMPER LANE,	SKY KINGS, page 69
AMIGO	except	RESET AS-2662-127
Single Relay (Mounting Board)	Switch,	Same as CREDIT, except
GAME OVER AS-2651-24	1st ASW-R1-4	Switch,
Interlock Relay: see page 89	2nd	Stack A
4 Bank (Back Cabinet Insert)	500 POINT	1st ASW-R3-1
Interlock Relays: see page 89	Same as LIGHT LEFT	2nd, 3rd, 4th ASW-R1-3
	THUMPER BUMPER LANE,	Stack B
5 Bank (Back Cabinet Insert)	except	1st, 2nd ASW-R2-17
Same as 5 Bank (Back Cabinet Insert)	Switch,	3rd ASW-R2-1
NIP-IT, page 63	1st ASW-R2-1	4th
7 Bank (Playfield Panel)	2nd, 3rd	DELAY AS-2716
Relays as illustrated, page 49,	4th ASW-R1-1	Same as DELAY,
with variable components listed below	EXTRA BALL TARGET	Single Relay (Mounting Board)
ADVANCE BONUS	Same as LIGHT LEFT	LITTLE JOE, page 57
LEFT THUMPER BUMPER	THUMPER BUMPER LANE,	OUTHOLE AS-2662-153
CENTER THUMPER BUMPER	except	Same as CREDIT, except
RIGHT THUMPER BUMPER	Switch, 1st, 2nd	Switch, Stack A
Above 4 Relays are identical	3rd	1st
Armature	31d	2nd, 3rd, 4th ASW-R1-3
Frame		Stack B
Spring Retainer P-7491		1st, 2nd ASW-R1-3
Switch, 1st ASW-R1-4		3rd ASW-R1-1
2nd		
ZIIGI		

CONTINUED ON NEXT PAGE

AMIGO 14 Bank (CONTINUED)	DELTA QUEEN 5 Bank (CONTINUED)	DELTA QUEEN 8 Bank (CONTINUED)
BALL INDEX AS-2661-7	4×	"A"
Same as CREDIT, except Switch,	Same as 2X, except Switch,	Same as ADVANCE BONUS, except Switch.
1st	1st, 2nd ASW-R1-3	1st
2nd	3rd ASW-R1-5	2nd, 3rd ASW-R1-3
3rd, 4th, 5th ASW-R1-3	SPECIAL	4th
	Same as 2X, except	"B"
6th	Switch,	Same as "A"
TILT AS-2661-8	1st ASW-R3-1	TOP CENTER LANE
Same as CREDIT, except		
Switch,	2nd	Same as ADVANCE BONUS, except
1st ASW-R2-17	3rd ASW-R1-1	Switch,
2nd, 3rd, 4th, 5th ASW-R1-3	Switch Plate (5) ASW-137-14	Stack A
6th ASW-R1-5		1st, 2nd ASW-R1-4
EXTRA BALL AS-2659-49	6 Bank (Mounting Board)	3rd, 4th ASW-R1-3
Same as EXTRA BALL,	Relays as illustrated, page 49,	Stack B
Single Relay (Mounting Board),	with variable components listed below	1st ASW-R1-4
EXPRESSWAY, page 52	LIGHT LEFT THUMPER BUMPER	2nd ASW-R1-1
	LIGHT RIGHT THUMPER BUMPER	Switch Plate (9) P-137-14
BONUS SCORE AS-2659-135	Above 2 Relays are identical	
Same as CREDIT, except	•	14 Bank (Mounting Board)
Switch,	Armature	
1st, 2nd, 3rd ASW-R1-3	Frame	Relays as illustrated, page 49,
4th ASW-R1-1	Spring RetainerP-7491	with variable components listed below
BONUS ZERO AS-2659-168	Switch,	500 POINT
Same as CREDIT, except	1st ASW-R3-1	Armature
Switch,	2nd	Frame
1st ASW-R3-1	3rd ASW-R1-5	Spring Retainer P-7491
2nd ASW-R2-1	CREDIT	Switch,
3rd, 4th ASW-R1-3	Same as	1st, 2nd ASW-R1-3
DOWN POST	LIGHT LEFT THUMPER BUMPER,	3rd
Same as CREDIT, except	except	5,000 POINT
		Same as 500 POINT, except
Switch,	Switch, 1st, 2nd ASW-R1-3	
1st		Switch,
2nd ASW-R1-4	3rd ASW-R1-1	1st ASW-R3-1
PLAYER RESET AS-2659-136	3RD COIN SWITCH	2nd, 3rd ASW-R2-1
Same as CREDIT, except	Armature P-7469	4th, 5th ASW-R1-3
Switch,	Eyelet (2) M-122-19	6th ASW-R1-1
1st ASW-R3-1	Frame P-7472-2	BONUS SCORE
2nd	Grommet (2) R-111-29	Same as 500 POINT, except
Switch Plate (16) P-137-14	Spring Retainer P-7491	Switch,
	Switch,	Stack A
BEITA ALIBERT	Same as CREDIT	1st, 2nd ASW-R2-1
DELTA QUEEN	2ND COIN CHUTE	3rd, 4th ASW-R1-3
Single Relays	Same as 3RD COIN CHUTE	Stack B
• •	COIN	1st, 2nd ASW-R1-3
(Back Cabinet Insert)		3rd ASW-R1-1
100,000 POINT AS-2651-28	Same as 3RD COIN CHUTE, except	
Interlock Relay: see page 89	Switch,	ALTERNATOR
(Mounting Board)	Stack A	Same as 500 POINT, except
GAME OVER AS-2651-6	1st, 2nd, 3rd, 4th ASW-R1-3	Switch,
Interlock Relay: see page 89	Stack B	1st, 2nd, 3rd, 4th ASW-R3
, , , , , , , , , , , , , , , , , , , ,	1st ASW-R1-3	5th ASW-R1-3
4 Bank (Back Cabinet Insert)	2nd ASW-R1-1	LOCK
	Switch Plate (7) P-137-14	Same as 500 POINT, except
Same as 4 Bank (Back Cabinet Insert),	Switch Flate (7)	Switch,
ODDS & EVENS, page 61	0 Parts (0) ((a) 1 Parts))	1st ASW-R2-1
	8 Bank (Playfield Panel)	2nd, 3rd ASW-R1-37
5 Bank (Mounting Board)	Relays as illustrated, page 49,	
Relays as illustrated, page 49,	with variable components listed below	4th ASW-R1-5
with variable components listed below	ADVANCE BONUS	RESET
GAME AS-2651-17	LEFT THUMPER BUMPER	Same as 500 POINT, except
TILT AS-2651-38	CENTER THUMPER BUMPER	Switch,
Above 2 Relays are Interlock Relays:	RIGHT THUMPER BUMPER	Stack A
see page 89	ROLLOVER BUTTON	1st ASW-R3-1
, ,	Above 5 Relays are identical	2nd
2X	Armature P-7469	3rd, 4th ASW-R1-3
Armature		Stack B
Frame	Frame	1st
Spring Retainer P-7491	Spring Retainer P-7491	
Switch,	Switch,	2nd
1st, 2nd ASW-R2-1	1st ASW-R1-4	3rd
3rd ASW-R1-5	2nd	

3rd ASW-R1-1

DELTA QUEEN	ROGO	ROGO
14 Bank (CONTINUED)	5 Bank (Back Cabinet Insert)	6 Bank (Playfield Panel)
DELAY AS-2716	Same as 5 Bank (Back Cabinet Insert),	(CONTINUED FROM COLUMN 2)
Same as DELAY,	NIP-IT, page 63	TOP HORSE SHOE AS-2659-132
Single Relay (Mounting Board),		Same as
LITTLE JOE, page 57	6 Bank (Mounting Board)	RIGHT THUMPER BUMPER,
OUTHOLE	Relays as illustrated, page 49,	except
Same as 500 POINT, except	with variable components listed below	Switch,
Switch, Stack A	LIGHT RIGHT THUMPER BUMPER . AS-2659-139	1st
1st ASW-R2-1	LIGHT LEFT THUMPER BUMPER AS-2659-139	2nd, 3rd ASW-R1-3
2nd, 3rd, 4th ASW-R1-3	Above 2 Relays are identical	4th
Stack B	Armature	Same as
1st ASW-R2-1	Spring Retainer P-7491	RIGHT THUMPER BUMPER,
2nd ASW-R1-3	Switch,	except
3rd ASW-R1-1	1st ASW-R3-1	Switch,
BALL INDEX	2nd	1st, 2nd, 3rd ASW-R1-4
Same as 500 POINT, except	3rd	4th ASW-R1X-1
Switch,	EXTRA BALL TARGET AS-2659-137	5th
1st	Same as	Switch Plate (6) P-137-14
2nd, 3rd, 4th ASW-R1-3	LIGHT RIGHT THUMPER BUMPER	
5th ASW-R1-1	except	14 Bank (Mounting Board)
EXTRA BALL	Switch,	Relays as illustrated, page 49,
Same as 500 POINT, except	1st, 2nd	with variable components listed below
Switch,	3rd	COIN AS-2662-128
1st, 2nd, 3rd ASW-R2-1 4th	Same as PLAYER RESET,	Same as COIN,
5th	14 Bank (Mounting Board),	14 Bank (Mounting Board),
CONTROL	AMIGO, page 71	AMIGO, page 70
Same as 500 POINT, except	BONUS SCORE AS-2659-135	2ND COIN CHUTE AS-2659-142 Same as 2ND COIN CHUTE,
Switch.	Same as BONUS SCORE,	14 Bank (Mounting Board),
1st ASW-R3-1	14 Bank (Mounting Board),	SKY KINGS, page 69
2nd, 3rd, 4th ASW-R2-1	AMIGO, page 71	3RD COIN CHUTE AS-2662-129
5th	BONUS ZERO AS-2662-123	Armature P-7469
6th ASW-R1-1	Same as	Eyelet (2) M-122-19
OUT BONUS	LIGHT RIGHT THUMPER BUMPER,	Frame P-7472-2
Same as 500 POINT, except	except	Grommet (2) R-111-29
Switch,	Switch,	Spring RetainerP-7491
1st, 2nd	Stack A	Switch,
3rd ASW-R1-1	1st	Stack A
BONUS HOLE Same as 500 POINT, except	2nd ASW-R2-1	1st, 2nd, 3rd, 4th ASW-R1-3
Switch,	3rd, 4th ASW-R1-3 Stack B	Stack B
1st, 2nd, 3rd ASW-R1-3	1st ASW-R2-1	Same as CREDIT
4th	2nd, 3rd	14 Bank (Mounting Board),
CENTER HOLE	Switch Plate (7)	AMIGO, page 70
Same as 500 POINT, except	Switch Flate (77 FFFFFFFFFFFFFFFFFFFFFFFFFFFFFFFFFF	LOCK
Switch,	6 Bank (Playfield Panel)	Same as LOCK,
1st, 2nd, 3rd, 4th ASW-R1-3	Relays as illustrated, page 49,	14 Bank (Mounting Board),
5th ASW-R1-1	with variable components listed below	SKY KINGS, page 67
Switch Plate (17) P-137-14	RIGHT THUMPER BUMPER. AS-2659-134	RESET AS-2662-127
	LEFT THUMPER BUMPER AS-2659-134	Same as RESET,
ROGO	Above 2 Relays are identical	14 Bank (Mounting Board),
NOOO	Armature P-7469	AMIGO, page 70
Single Relays	Frame P-7472-1	DELAY AS-2716
(Mounting Board)	Spring RetainerP-7491	Same as DELAY,
GAME OVER AS-2651-1	Switch,	Single Relay (Mounting Board),
Interlock Relay: see page 90	1st ASW-R1-4	LITTLE JOE, page 57
(Playfield Panel)	2nd	
GATE RELAY ASSY AS-2308-14	5000 POINT AS-2660-12	
Same as GATE RELAY ASSY. Single Relay (Mounting Board),	Same as BONUS SCORE,	
LITTLE JOE, page 58	14 Bank (Mounting Board),	
LITTLE JOE, page 56	SKY KINGS, page 70	
4 Bank (Back Cabinet Insert)	ADVANCE AS-2659-133	
Interlock Relays: see page 90	Same as	
micoook maraya. ada paga ad	RIGHT THUMPER BUMPER,	
	except	
	Switch,	
	1st, 2nd ASW-R1-4	
	3rd ASW-B1X-1	

BON VOYAGE ROGO 5 Bank (CONTINUED) 14 Bank (CONTINUED) 4 Bank (Back Cabinet Insert) HOLE AS-2659-135 OUTHOLE AS-2662-126 Relays as illustrated, page 49, Same as BONUS SCORE, Armature P-7469 with variable components listed below 14 Bank (Mounting Board) 10 POINT AS-2662-122 Frame P-7472-1 AMIGO, page 71 Armature P-7469 Spring Retainer P-7491 Switch Plate (5) P-137-14 Eyelet (2) M-122-19 Switch. Stack A 14 Bank (Mounting Board) 1st, 2nd ASW-R2-1 Relays as illustrated, page 49, 3rd, 4th ASW-R1-3 Spring Retainer P-7491 with variable components listed below Stack B Switch COIN AS-2662-128 1st. 2nd ASW-R1-3 Stack A Same as COIN 3rd ASW-R1-1 1st, 2nd, 3rd ASW-R1X-1 14 Bank (Mounting Board), BALL INDEX AS-2659-139 4th ASW-R1-3 AMIGO, page 70 Same as Stack B 2ND COIN CHUTE AS-2659-142 LIGHT RIGHT THUMPER BUMPER, 1st ASW-R1-4 Same as 2ND COIN CHUTE, 6 Bank (Mounting Board). 2nd ASW-R1-1 14 Bank (Mounting Board) ROGO, page 72 100 POINT AS-2662-168 SKY KINGS, page 69 TILT AS-2661-4 Same as 10 POINT, except 3RD COIN CHUTE AS-2659-142 Switch Same as OUTHOLE, except Same as 2ND COIN CHUTE Switch. Stack A CREDIT AS-2659-150 1st ASW-R2-17 Same as CREDIT. 2nd ASW-R2-1 2nd, 3rd ASW-R1X-1 14 Bank (Mounting Board) 3rd, 4th, 5th ASW-R1-3 4th ASW-R1-3 SKY KINGS, page 69 6th ASW-R1-5 LOCK AS-2659-140 EXTRA BALL AS-2659-146 1000 POINT AS-2662-120 Same as LOCK, Same as OUTHOLE, except Same as 10 POINT, except 14 Bank (Mounting Board) Switch, SKY KINGS, page 69 1st, 2nd ASW-R2-1 Stack B RESET AS-2662-170 3rd ASW-R1-3 1st ASW-R1X-1 Armature P-7469 4th ASW-R1-5 Frame P-7472-1 LEFT HOLE AS-2662-124 SCORE RESET AS-2659-154 Spring Retainer........... P-7491 Same as OUTHOLE, except Armature P-7469 Switch. Frame P-7472-1 Switch. Stack A Stack A Spring Retainer......P-7491 1st ASW-R3-1 1st, 2nd, 3rd, 4th ASW-R1-3 Switch 2nd ASW-R2-1 Stack B 1st, 2nd, 3rd, 4th ASW-R1X-1 3rd ASW-R1-3 1st, 2nd ASW-R1-3 Switch Plate (7) P-137-14 3rd ASW-R1-1 Stack B 1st ASW-R2-17 RIGHT HOLE AS-2662-124 4 Bank (Mounting Board) 2nd ASW-R2-1 Same as LEFT HOLE Relays as illustrated, page 49, 3rd ASW-R1-1 LEFT ALLEY AS-2661-5 with variable components listed below OUTHOLE AS-2662-169 Same as OUTHOLE, except TILT AS-2651 Same as RESET, except Switch Interlock Relay: see page 90 Switch, 1st, 2nd, 3rd, 4th, 5th . . . ASW-R1-3 BON AS-2659-184 Stack A 6th ASW-R1-1 VOY..... AS-2659-184 1st, 2nd, 3rd ASW-R2-1 Switch Plate (20) P-137-5 AGE AS-2659-184 3rd ASW-R1-3 Above 3 Relays are identical Stack B **BON VOYAGE** Armature P-7469 3rd ASW-R1-1 Single Relays Spring Retainer........ P-7491 BALL INDEX AS-2660-16 (Back Cabinet Insert) Same as RESET, except 100,000 AS-2651-41 1st, 2nd, 3rd, 4th ASW-R1-3 Switch, Interlock Relay: see page 90 Switch Plate (4) P-137-14 1st ASW-R3-1 (Mounting Board) 2nd, 3rd, 4th ASW-R1-3 GAME AS-2651-17 5 Bank (Playfield Panel) Interlock Relay: see page 90 SPINNER AS-2659-167 DELAY AS-2716 Same as DOWN POST. Same as DELAY 14 Bank (Mounting Board), Single Relay (Mounting Board), AMIGO, page 71 LITTLE JOE, page 57 LEFT THUMPER BUMPER . . . AS-2659-134 NO. 1 BONUS AS-265-135 RIGHT THUMPER BUMPER. . AS-2659-134 Same as BONUS SCORE, Above 2 Relays are identical 14 Bank (Mounting Board), Same as RIGHT THUMPER BUMPER, AMIGQ, page 71 6 Bank (Playfield Panel), NO. 2 BONUS AS-2659-132 ROGO, page 72 Same as TOP HORSE SHOE. 500 POINT AS-2659-150 6 Bank (Playfield Panel),

BON VOYAGE

ROGO, page 72

Same as CREDIT,

14 Bank (Mounting Board). SKY KINGS, page 69

BON VOYAGE	BOOMERANG	BOOMERANG
14 Bank (CONTINUED)	8 Bank (CONTINUED)	13 Bank (CONTINUED)
SPOT AS-2660-12	15,000 BONUSAS-2659-175	EXTRA BALL AS-2659-146
Same as BONUS SCORE,	Same as SPINNER, except	Same as EXTRA BALL,
14 Bank (Mounting Board),	Switch,	14 Bank (Mounting Board),
SKY KINGS, page 70	1st, 2nd, 3rd, 4th ASW-R1-3	ROGO, page 73
3000 POINT AS-2659-195	"A" AS-2659-174	BONUS SCORE AS-2659-135
Same as RESET, except	"B" AS-2659-174	Same as BONUS SCORE,
Switch,	"C" AS-2659-174	14 Bank (Mounting Board),
1st ASW-R2-1	"D" AS-2659-174	AMIGO, page 71
2nd, 3rd ASW-R1-3	Above 4 Relays are identical	BONUS ZERO AS-2660-15
4th	Same as SPINNER, except	Same as BONUS ZERO,
SPECIAL AS-2660-12	Switch,	14 Bank (Mounting Board),
Same as SPOT	1st, 2nd ASW-R3-1	SKY KINGS, page 70
Switch Plate (17) P-137-14	3rd ASW-R1-3 4th ASW-R1-5	Switch Plate (17) P-137-14
DOOMEDANG	THUMPER BUMPER	
BOOMERANG	Same as RIGHT THUMPER BUMPER,	FLICKER
Single Relay (Mounting Board)	6 Bank (Playfield Panel),	Single Relay (Mounting Board)
•	ROGO, page 72	GAME OVER AS-2651-24
GAME OVER AS-2651-24 Interlock Relay: see page 90	Switch Plate (8) P-137-14	Interlock Relay: see page 90
4 Bank (Back Cabinet Insert)	13 Bank (Mounting Board)	3 Bank (Back Cabinet Insert)
Interlock Relays: see page 90	COIN	Interlock Relays: see page 90
	14 Bank (Mounting Board),	4 Bank (Mounting Board)
5 Bank (Back Cabinet Insert)	AMIGO, page 70	SPECIAL AS-2659-117
Same as 5 Bank (Back Cabinet Insert),	2ND COIN CHUTE AS-2659-142	Same as SPECIAL,
NIP-IT, page 63	Same as 2ND COIN CHUTE,	7 Bank (Mounting Board),
	14 Bank (Mounting Board),	SKY KINGS, page 69
5 Bank (Mounting Board)	SKY KINGS, page 69	DOUBLE BONUS AS-2659-179
Relays as illustrated, page 49,	3RD COIN CHUTE AS-2662-129	Same as DOUBLE BONUS,
with variable components listed below	Same as 3RD COIN CHUTE,	5 Bank (Mounting Board),
SPECIAL AS-2659-117	14 Bank (Mounting Board),	BOOMERANG, column 1, this page
Same as SPECIAL,	ROGO, page 72	500 POINT AS-2659-150
7 Bank (Mounting Board),	CREDIT AS-2659-141	Same as CREDIT,
SKY KINGS, page 69		14 Bank (Mounting Board)
DOUBLE BONUS AS-2659-179	Same as CREDIT,	SKY KINGS, page 69
Armature	14 Bank (Mounting Board),	TOP HOLE AS-2659-178
Frame	AMIGO, page 70	Same as TOP HOLE,
Spring Retainer P-7491	LOCK AS-2659-140	5 Bank (Mounting Board),
Switch,	Same as LOCK,	BOOMERANG, column 1, this page
1st, 2nd	14 Bank (Mounting Board),	Switch Plate (4) P-137-14
CREDIT AS-2659-150	SKY KINGS, page 69	Switch Flate (4)
Same as CREDIT,	RESET AS-2662-127 Same as RESET,	6 Bank (Back Cabinet Insert)
14 Bank (Mounting Board),		Relays as illustrated, page 49,
SKY KINGS, page 69	14 Bank (Mounting Board),	with variable components listed below
PLAYER RESET AS-2659-136	AMIGO, page 70	10 POINT
Same as RESET,	DELAY AS-2716 Same as DELAY,	Same as 10 POINT,
14 Bank (Mounting Board),	Single Relay (Mounting Board),	4 Bank (Back Cabinet Insert),
AMIGO, page 71	LITTLE JOE, page 57	
TOP HOLE		BON VOYAGE, page 73
Same as DOUBLE BONUS, except	OUTHOLE AS-2662-126	
Switch,	Same as OUTHOLE,	
1st, 2nd, 3rd ASW-R1-3	14 Bank (Mounting Board),	
4th ASW-R 1 - 5	ROGO, page 72	
Switch Plate (5) P-137-14	BALL INDEX AS-2659-139 Same as	
8 Bank (Playfield Panel)	LIGHT RIGHT THUMPER BUMPER	
Relays as illustrated, page 49,	6 Bank (Mounting Board),	
with variable components listed below	ROGO, page 72	
SPINNER AS-2659-147	TILT	
Armature P-7 4 69	As illustrated, page 49,	
Frame	with variable components listed below	CONTINUED
Spring Retainer P-7491	Armature	1
Switch,	Frame P-7472-1	ON
1st ASW-R1-4	Spring RetainerP-7491	NEXT PAGE
2nd ASW-R1X-1	Switch,	ł <u>-</u>
3rd	1st	
4th	2nd	
	3rd	

WHEN ORDERING PART, SPECIFY PART NO. AND NAME OF GAME

 3rd
 ASW-R2-1

 4th, 5th
 ASW-R1-3

 6th
 ASW-R1-5

Bank (CONTINUED) 13 Bank (CONTINUED) 5 Bank (CONTINUED) 100 POINT A \$2-262-162 Amature P-7469 Same at DELAY AS 2011 P-7469 Same at DELAY AS 2011 P-7469 P-7469 Same at DELAY P-7469 P-746	FLICKER	FLICKER	AIR ACES
Armsure	6 Bank (CONTINUED)	13 Bank (CONTINUED)	5 Bank (CONTINUED)
Eyelet 12	100 POINT AS-2662-162	DELAY AS-2716	
Frame		Same as DELAY,	
South South Stack A 111 19 Stack A 112 19 Stack A 113 ASW R13 120 ASW R13 ASW R1		Single Relay (Mounting Board),	
Same as DUTHOLE Same as OUTHOLE Same as South			· -
Stack A 1st		OUTHOLE AS-2662-72	
Stack A 1st ASW R12 1 2nd ASW R13 1 3 3 3 4 4 ASW R13 1 3 3 3 4 ASW R13 1 3 3 3 4 ASW R13 3 3 3 3 3 3 3 3 3	Spring RetainerP-7491		
Stack A			
ASW RIA1 ASW RIA1 ASW RIA ASW RIA ASW RIA ASW RIA BOMERANG, page 74 BOUMERANG, page 74 BALL INDEX AS 2699-138 Same as 1000 POINT AS 2682-129 AFRICAN ASW RIA			
Stack B 1st			
Stack B 1st			
Same as 1000 POINT			
2nd			SWITCH Flate (6)
Light Right Thumpers Bumpers Special			6 Bank (Mounting Poard)
Same as 1000 POINT 4 Bank (Mounting Board) ROOD page 72			-
4 Bank (Back Cabinett Insert), BON VOYAGE, page 73			
SON OVYAGE, page 73		_	
SOME S.RESET			_ · · · · · · · · · · · · · · · · · · ·
Armsture P-1469 Frame P-1472-1 Spring Retainer P-7491 Stack A 1st. 2nd. 3rd. 4th ASW-R1X-1 Stack B 2ma as Stock A 2ma as Stock			·
Frame			
Spring Retainer P.7491 Switch Stack A Stack B			
Stack A Stack A Stack B Stack A Stack B Stac		., •	
Same A 14 Bank (Mounting Board) Same as Stock A 14 Bank (Mounting Board) AMIGO, page 71 Same as Stock A ASW-R1X-1 Same as SONUS ZERO AS 2660-15 Same as SONUS ZERO AS 2660-15 Same as SONUS ZERO ASW-R2-1 ASW-R1-3 ASW-R1-3 ASW-R1-1 ASW-R1-3 ASW-R1-1 ASW-R1-3 ASW-R1-1 ASW-R1-3 ASW-R1-1 ASW-R1-3 ASW-R1-1 ASW-R1-3 A	-		
Stack B Same as Stack A Same as Stack A Same as Stack A Same as Stack A Same as SCORES RESET, except Switch, 1st, 2nd, 3rd, ASW-R3 4th ASW-R13 ASW-R13 ASW-R14 ASW-R13 ASW-R14 ASW-R15 ASW-R			
Stack B Same as Stack A Shous ZERO As-2660-15 Same as BONUS ZERO As-2660-15 Same as SUD-14 Same as BONUS ZERO As-2660-15 Same as BONUS ZERO S		•	
Same as Stack A 2ND PLAYER (A)	• • •	* * *	•
Same as BUNUS ZEHD, Same as BUNUS ZEHD, Same as BUNUS ZEHD, Same as SORES RESET, except Switch, SkY KINGS, page 70 Switch Plate (16) P-137-14 SVINCE, Same as ZDAP LAYER (A), except Switch, St. 2nd, 3rd, 4th ASW.R3 Switch Plate (10) P-137-14 Switch, Sky KINGS, page 80 Switch Plate (10) P-137-14 Switch Plate (10) P-137-14 Switch Plate (10) P-137-14 Same as ZDAP LAYER (A), except Switch Plate (10) P-137-14 Swit			· ·
Same as SCORES RESET, except SWY KINGS, page 70	-		
Switch AsW-R3			
Same as RIGHT THUMPER BUMPER Same as BUTHOLE TARGETS DOWN AS-2662-153 Same as SUTHOLE TARGETS DOWN AS-2662-153 Same as BUTHOLE TARGETS DOWN AS-2669-139 Same as BUTHOLE TARGETS DOWN			
## ASW-R1-3 2ND PLAYER (B) AS-2659-177 Same as 2ND PLAYER (A), except Switch, 1st, 2nd, 3rd, 4th ASW-R3 Switch Plate (10) P-137-14 ## Bank (Playfield Panel) Same as 3 Bank (Playfield Panel) Same as 3 Bank (Playfield Panel) BOME RANG, page 74 ## P. 1469-6		Switch Plate (16) P-137-14	
AS A S		456	
Same as 2ND PLAYER (A), except		AIR ACES	
Switch			
Stite Plate 100		-	
Switch Plate (10)			
8 Bank (Playfield Panel) 5 Bank (Back Cabinet Insert) DOUBLE BONUS AS 2659-139 5 Bank (Playfield Panel) Relays as illustrated, page 49, with variable components listed below Same as 8 Bank (Playfield Panel) LIGHT RIGHT THUMPER BUMPER, 8 Bank (Mounting Board) Colon (Mounting Board) Colon (Mounting Board) Colon (Mounting Board) Eyelet (2) M-192-19 6 Bank (Mounting Board) 7 Bank (Mounting Board) 8 Bank (Bank (Bank Cable) 8 Bank (Bank (Ba		Mitoriook Holay / 555 pags 55	
Same as S Bank (Playfield Panel) Relays as illustrated, page 49, with variable components listed below BOOME RANG, page 74 10 POINT	Switch Flate (10) 107 14	5 Bank (Back Cabinet Insert)	
Same as 8 Bank (Playfield Panel) With variable components listed below BOOMERANG, page 74 10 POINT AS-2662-253 6 Bank (Mounting Board) ROGO, page 72 SPECIAL LIGHT AS-2659-151 SPECIAL LIGHT AS-2659-151 SPECIAL LIGHT AS-2659-151 SPECIAL LIGHT AS-2659-151 AS-2659-142 Spring Retainer P-1552 SPECIAL LIGHT AS-2659-151 SPECIAL LI	8 Rank (Playfield Panel)		Same as
BOOMERANG, page 74			LIGHT RIGHT THUMPER BUMPER,
Armature		10 POINT AS-2662-253	6 Bank (Mounting Board),
13 Bank (Mounting Board)	500	Armature P-7469-6	ROGO, page 72
COIN	13 Bank (Mounting Board)		SPECIAL LIGHT AS-2659-151
Second Coln Chute		Frame P-7472-10	Same as DOUBLE BONUS
SPRING COUNCHUTE			7 Bank (Mounting Board),
Note		Spring Retainer P-1552	SKY KINGS, page 69
Stack A AS-2659-140 Above 5 Relays 1st, 2nd, 3rd ASW-R1X-1 Relays as illustrated, page 49, with variable components listed below SKY KINGS, page 69 1st ASW-R1-3 ASW-R1-6 AS-2659-203 As-2662-163 As-2662-163 As-2662-445 Asw-R1-6 As-2659-203 As-2662-445 Asw-R1-6 As-2659-203 As-2662-445 Asw-R1-6 Asy-R1-6 Asy-R1-6 Asy-R1-6 Asy-R1-6 Asy-R1-6 Asy-R1-6 Asy-R1-6 Asy-R1-6 Asy-R1-7 Asy-		Switch,	Switch Plate (7) P-137-14
same as first 5 Relays, 4th ASW-R1-3 Relays as illustrated, page 49, with variable components listed below. SKY KINGS, page 69 1st ASW-R1-3 LIGHT TOP LEFT HOLE AS-2659-203 RESET AS-2662-163 2nd ASW-R1-6 LIGHT TOP LEFT HOLE AS-2659-203 As illustrated, page 49, 100 POINT AS-2662-445 Above 2 Relays are identical As illustrated, page 49, 100 POINT AS-2662-445 Above 2 Relays are identical As illustrated, page 49, 100 POINT AS-2662-445 Above 2 Relays are identical Armature P-7469 Switch, Switch, Frame P-7469 Frame P-7472-1 Stack A Switch, Spring Retainer P-7491 Stack A Switch, Switch, 1st ASW-R1-3 Switch, 1st ASW-R1-3 Switch, 1st ASW-R1-3 ASW-R1-3 Switch, 1st ASW-R1-3 ASW-R1-3 LEFT TOP HOLE AS-2660-12 Same as 10 POINT, except Same as 10 POINT, except Sky K KINGS, page 70 RIGHT TOP HOLE Stack B Switch,	LOCK AS-2659-140		
At Bank (Mounting Board), Stack B with variable components listed below SKY KINGS, page 69 1st ASW-R1-3 LIGHT TOP LEFT HOLE AS-2659-203 RESET AS -2662-163 2nd ASW-R1-6 LIGHT TOP RIGHT HOLE AS-2659-203 As illustrated, page 49, 100 POINT AS-2662-445 Above 2 Relays are identical Armature P-7469 Switch, Frame P-7472-1 Frame P-7472-1 Stack A Spring Retainer P-7491 Switch, 2nd, 3rd ASW-R1-3 Switch, Stack A 2nd, 3rd ASW-R1X-1 1st ASW-R1-3 1st ASW-R3-1 Stack B ASW-R1-6 LEFT TOP HOLE AS-2660-12 2nd ASW-R1-3 Same as 10 POINT, except Same as BONUS SCORE 14 Bank (Mounting Board) 3rd, 4th ASW-R1-3 Same as 10 POINT, except SKY KINGS, page 70 RIGHT TOP HOLE Stack B 3rd ASW-R1-1 ASW-R1-1 ASW-R1X-1 Same as LEFT TOP HOLE	Above 5 Relays	1st, 2nd, 3rd ASW-R1X-1	7 Bank (Playfield Panel)
SKY KINGS, page 69	same as first 5 Relays,	4th	
Second	14 Bank (Mounting Board),	Stack B	•
As illustrated, page 49, with variable components listed below Armature P-7469 Frame P-7472-1 Spring Retainer P-7491 Switch, Switch, Stack A Stack A 1st ASW-R1-3 1st ASW-R3-1 2nd ASW-R2-1 3rd, 4th ASW-R1-3 Stack B 1st, 2nd ASW-R2-17 3rd ASW-R1-1 100 POINT AS-2662-445 Above 2 Relays are identical Armature P-7469 Frame P-7469 Frame P-7472-1 Spring Retainer P-7491 Stack A Switch, Switch, Switch, Switch, Switch, Switch, Switch, Switch, Switch, Stack B ASW-R1-3 Stack B Switch, Same as 10 POINT AS-2662-251 Same as BONUS SCORE 14 Bank (Mounting Board) SKY KINGS, page 70 RIGHT TOP HOLE Same as LEFT TOP HOLE Same as LEFT TOP HOLE Same as LEFT TOP HOLE SKY KINGS, page 70 RIGHT TOP HOLE	SKY KINGS, page 69	1st	
Same as 10 POINT, except Armature P-7469 Same as 10 POINT, except Switch, Frame P-7472-1 Stack A Spring Retainer P-7491 Stack A Switch, Switch, Switch, Stack A Switch, Switch, Stack A Switch, Switch, Switch, Stack A Switch, Switch, Stack A Switch, Switch, Switch, Stack A Switch, Switch, Switch, Stack A Switch, Switch, Switch, Stack B ASW-R1-3 Switch, Stack B ASW-R1-5 Same as BONUS SCORE Same as BONUS SCORE Stack B Switch, Switch, Switch, Switch, Switch, Switch, Switch, Switch, Sky Kings, page 70 Right Top Hole Same as LEFT TOP Hole Same	RESET	2nd	
Armature P-7469 Switch, Spring Retainer P-7472-1 Frame P-7472-1 Stack A Spring Retainer P-7491 Spring Retainer P-7491 1st ASW-R1-3 Switch, Switch, Switch, Switch, Switch, Stack A 4th ASW-R1-3 2nd ASW-R1-5 1st ASW-R3-1 Stack B ASW-R1-6 LEFT TOP HOLE AS-2660-12 2nd ASW-R2-1 1000 POINT AS-2662-251 Same as BONUS SCORE 3rd, 4th ASW-R1-3 Switch, Switch, Switch, Switch, Switch, Switch, Sky KINGS, page 70 Stack B Switch ASW-R2-17 Stack B Side B Switch, Sky KINGS, page 70 RIGHT TOP HOLE Same as LEFT TOP HOLE 3rd ASW-R1-1 1st ASW-R1-1 Same as LEFT TOP HOLE	As illustrated, page 49,	100 POINT AS-2662-445	•
Stack A Spring Retainer P-7491 Stack A Spring Retainer P-7491 Switch, Switch, Switch, Switch, Stack A Switch, Switch, Stack A Switch, Switch, Stack A Switch, Stack A Switch, Stack B Switch, Stack B Switch, Stack B Switch, Same as 10 POINT AS-2662-251 Same as BONUS SCORE Stack B Switch, Sky KINGS, page 70 RIGHT TOP HOLE Same as LEFT TOP Score Same as LEFT TOP HOLE Same as LEFT TOP Score Same as LEFT TOP HOLE	with variable components listed below	Same as 10 POINT, except	
Spring Retainer P-7491 1st ASW-R1-3 Switch, Switch, 2nd, 3rd ASW-R1X-1 1st ASW-R1-3 Stack A 4th ASW-R1-3 2nd ASW-R1-5 1st ASW-R3-1 Stack B ASW-R1-6 LEFT TOP HOLE AS-2660-12 2nd ASW-R2-1 1000 POINT AS-2662-251 Same as BONUS SCORE 3rd, 4th ASW-R1-3 Same as 10 POINT, except 14 Bank (Mounting Board) Stack B Switch, SKY KINGS, page 70 1st, 2nd ASW-R1-1 1st ASW-R1X-1 3rd ASW-R1-1 1st ASW-R1X-1	Armature P-7469	Switch,	
Switch, 2nd, 3rd ASW-R1X-1 1st ASW-R1-3 Stack A 4th ASW-R1-3 2nd ASW-R1-5 1st ASW-R3-1 Stack B ASW-R1-6 LEFT TOP HOLE AS-2660-12 2nd ASW-R2-1 1000 POINT AS-2662-251 Same as BONUS SCORE 3rd, 4th ASW-R1-3 Same as 10 POINT, except 14 Bank (Mounting Board) SKY KINGS, page 70 Stack B Switch, SKY KINGS, page 70 RIGHT TOP HOLE 3rd ASW-R1-1 1st ASW-R1-1 Same as LEFT TOP HOLE	Frame P-7472-1	Stack A	
Stack A 4th ASW-R1-3 2nd ASW-R1-5 1st ASW-R3-1 Stack B ASW-R1-6 LEFT TOP HOLE AS-2660-12 2nd ASW-R2-1 1000 POINT AS-2662-251 Same as BONUS SCORE 3rd, 4th ASW-R1-3 Same as 10 POINT, except 14 Bank (Mounting Board) Stack B Switch, SKY KINGS, page 70 1st, 2nd ASW-R1-1 Stack B 3rd ASW-R1-1 1st ASW-R1X-1 Same as LEFT TOP HOLE	Spring Retainer P-7491	1st ASW-R1-3	
Stack B ASW-R3-1 Stack B ASW-R1-6 LEFT TOP HOLE AS-2660-12 2nd ASW-R2-1 1000 POINT AS-2662-251 Same as BONUS SCORE 3rd, 4th ASW-R1-3 Same as 10 POINT, except 14 Bank (Mounting Board) Stack B Switch, SKY KINGS, page 70 1st, 2nd ASW-R2-17 Stack B 3rd ASW-R1-1 1st ASW-R1X-1 Same as LEFT TOP HOLE Same as LEFT TOP HOLE	Switch,	2nd, 3rd ASW-R1X-1	
2nd ASW-R2-1 1000 POINT AS-2662-251 Same as BONUS SCORE 3rd, 4th ASW-R1-3 Same as 10 POINT, except 14 Bank (Mounting Board) Stack B Switch, SKY KINGS, page 70 1st, 2nd ASW-R2-17 Stack B RIGHT TOP HOLE 3rd ASW-R1-1 1st ASW-R1X-1 Same as LEFT TOP HOLE	Stack A	4th ASW-R1-3	
3rd, 4th ASW-R1-3 Same as 10 POINT, except 14 Bank (Mounting Board) Stack B Switch, SKY KINGS, page 70 1st, 2nd ASW-R2-17 Stack B RIGHT TOP HOLE 3rd ASW-R1-1 1st ASW-R1X-1 Same as LEFT TOP HOLE	1st	Stack B ASW-R1-6	
Stack B Switch, SKY KINGS, page 70 1st, 2nd ASW-R2-17 Stack B RIGHT TOP HOLE 3rd ASW-R1-1 1st ASW-R1X-1 Same as LEFT TOP HOLE	2nd	1000 POINT AS-2662-251	
1st, 2nd ASW-R2-17 Stack B RIGHT TOP HOLE 3rd ASW-R1-1 1st ASW-R1X-1 Same as LEFT TOP HOLE	3rd, 4th ASW-R1-3	Same as 10 POINT, except	
3rd	Stack B	Switch,	
Stutter Aswerster Stutter Aswerster	1st, 2nd ASW-R2-17	Stack B	
2nd	3rd	1st	Same as LEFT TOP HOLE
		2nd	

AIR ACES

7 Bank (CONTINUED) LEFT THUMPER BUMPER AS-2659-202
RIGHT THUMPER BUMPER AS-2659-202
Above 2 Relays are identical
Same as LIGHT TOP LEFT HOLE,
except Switch,
1st ASW-R1-4
2nd, 3rd ASW-R1X-1
4th
ALTERNATOR AS-2659-177
Same as 2ND PLAYER (A),
6 Bank (Back Cabinet Insert),
FLICKER, page 75
Switch Plate (7) P-137-14
14 Bank (Mounting Board)
COIN
14 Bank (Mounting Board),
AMIGO, page 70
2ND COIN CHUTE AS-2659-142
Same as 2ND COIN CHUTE,
14 Bank (Mounting Board),
SKY KINGS, page 69
3RD COIN CHUTE AS-2662-129
Same as 3RD COIN CHUTE,
14 Bank (Mounting Board),
ROGO, page 72 CREDIT AS-2659-141
Same as CREDIT,
14 Bank (Mounting Board),
AMIGO, page 70
LOCK AS-2659-140
Same as LOCK,
14 Bank (Mounting Board)
SKY KINGS, page 69
RESET AS-2662-191
As illustrated, page 49, with variable components listed below
Armature P-7469
Frame
Spring RetainerP-7491
Switch,
Stack A
1st
2nd, 3rd, 4th ASW-R1-3 Stack B
1st ASW-R2-17
2nd ASW-R2-1
3rd
OUTHOLE AS-2662-136
Same as OUTHOLE,
14 Bank (Mounting Board),
SKY KINGS, page 70
BALL INDEX AS-2659-153
Same as BALL INDEX,
7 Bank (Mounting Board), SKY KINGS, page 69
TILT AS-2661-4
Same as TILT,
14 Bank (Mounting Board),
ROGO, page 73

AIR ACES

14 Bank (CONTINUED) EXTRA BALL AS-2660-21 Same as RESET, except Switch,
1st, 2nd, 3rd ASW-R2-1 4th ASW-R1-3 5th ASW-R1-5 BONUS SCORE AS-2659-135 Same as BONUS SCORE, 14 Bank (Mounting Board),
AMIGO, page 71 BONUS ZERO AS-2660-15 Same as BONUS ZERO, 14 Bank (Mounting Board), SKY KINGS, page 70
PLAYER RESET AS-2659-136 Same as PLAYER RESET, 14 Bank (Mounting Board), AMIGO, page 71
Switch Plate (18) P-137-14
KNOCKOUT
Single Relays (Mounting Board) GAME OVER
SPECIAL AS-2659-211 As illustrated, page 49,
with variable components listed below
Armature P-7469
Frame P-7472-1
Spring RetainerP-7491
Switch,
1st ASW-R1-3
2nd ASW-R1-1
Switch Plate P-137-14
(Playfield Panel)
ALTERNATOR AS-2659-212
Same as SPECIAL, above, except
Switch,
1st
2nd
3rd ASW-R1-3
3 Bank (Back Cabinet Insert) Interlock Relays: see page 90
6 Bank (Back Cabinet Insert)
10 POINT AS-2662-199
As illustrated, page 49,
with variable components listed below
Armature
Eyelet (2) M-122-19
Frame
Grommet (2) R-111-29
Spring RetainerP-7491
Switch,
Stack A
1st, 2nd, 3rd ASW-R1X-1
4th ASW-R1-3
Stack B
1st ASW-R1X-1
2nd ASW-R1-4
3rd ASW-R1-1

KNOCKOUT

6 Bank (Back Cabinet Insert)
(CONTINUED FROM COLUMN 2)
100 POINT AS-2662-168
1000 POINT AS-2662-128
ABove 2 Relays
same as Relays with same names,
4 Bank (Back Cabinet Insert)
BON VOYAGE, page 73
SCORES RESET AS-2662-119
2ND PLAYER (A) AS-2659-126
2ND PLAYER (B) AS-2659-177
Above 3 Relays
same as Relays with same names,
6 Bank (Back Cabinet Insert)
FLICKER, page 75
Switch Plate (10) P-137-14
6 Bank (Mounting Board
Relays as illustrated, page 49,
with variable components listed below
DOUBLE BONUS AS-2659-151
Same as DOUBLE BONUS,
· · · · · · · · · · · · · · · · · · ·
7 Bank (Mounting Board)
SKY KINGS, page 69
500 POINT AS-2662-200
Armature P-7469
Frame P-7472-1
Spring Retainer P-7491
Switch,
Stack A
1st ASW-R2-1
2nd, 3rd, 4th ASW-R1-3
Stack B ASW-R1-1
TOP ROLLOVER BUTTON. AS-2659-134
Same as RIGHT THUMPER BUMPER,
6 Bank (Playfield Panel).
ROGO, page 72
LEFT TARGET AS-2659-213
Same as 500 POINT, except
Switch,
1st, 2nd ASW-R1-4
3rd ASW-R1-1
RIGHT TARGET AS-2659-213
Same as LEFT TARGET
HOLE AS-2662-201
Same as 500, except
Switch,
Stack A
1st, 2nd, 3rd, 4th ASW-R1-3
Switch Plate (8) P-137-14

ON NEXT PAGE

KNOCKOUT	KNOCKOUT	WIZARD
8 Bank (Playfield Panel)	14 Bank (CONTINUED)	Single Relays
BONUS ADVANCE AS-2659-117	3RD COIN CHUTE AS-2659-232	(Mounting Board)
Same as SPECIAL,	Same as 2ND COIN SET UP, except	GAME OVER AS-2651-50
7 Bank (Mounting Board),	Switch,	Interlock Relay: see page 90
SKY KINGS, page 69	1st, 2nd, 3rd ASW-R1-3	(Playfield Panel)
RIGHT THUMPER BUMPER . AS-2659-134	4th	RIGHT AND LEFT
LEFT THUMPER BUMPER AS-2659-134	CREDIT AS-2659-150	THUMPER BUMPERS AS-2659-13-
Above 2 Relays are identical	LOCK AS-2659-140	Same as RIGHT THUMPER BUMPER,
Same as RIGHT THUMPER BUMPER,	Above 2 Relays	6 Bank (Playfield Panel),
6 Bank (Playfield Panel),	Same as 2 Relays with same names,	ROGO, page 72
ROGO, page 72	14 Bank (Mounting Board),	4 Bank (Back Cabinet Insert)
TOP CENTER LANE AS-2662-197	SKY KINGS, page 69 RESET	Interlock Relays: see page 90
As illustrated, page 49,	Same as RESET,	Title lock Helays. See page 90
with variable components listed below	14 Bank (Mounting Board),	5 Bank (Back Cabinet Insert)
Armature	AMIGO, page 70	Same as 5 Bank (Back Cabinet Insert)
Frame	DELAY AS-2716	AIR ACES, page 75
Switch,	Same as DELAY,	, ,,,,,,,,,,,,,,,,,,,,,,,,,,,,,,,,,,,,
Stack A	Single Relay (Mounting Board),	6 Bank (Playfield Panel)
1st, 2nd, 3rd, 4th ASW-R1-3	LITTLE JOE, page 57	WITH INTERLOCK RELAYS
Stack B ASW-R1-3	OUTHOLE AS-2662-204	BONUS ADVANCE AS-2659-113
LEFT LANE AS-2659-134	Armature P-7469	Same as SPECIAL,
RIGHT LANE AS-2659-134	Frame P-7 472 -1	7 Bank (Mounting Board),
Above 2 Relays are identical	Spring RetainerP-7491	SKY KINGS, page 69
Same as RIGHT THUMPER BUMPER,	Switch,	FLIP RESET AS-2662-197
6 Bank (Playfield Panel),	Stack A	Same as TOP CENTER LANE,
ROGO, page 72	1st ASW-R3-1	8 Bank (Playfield Panel),
LIGHT LEFT LANE AS-2662-198	2nd ASW-R2-1	KNOCKOUT, column 1, this page
Same as TOP CENTER LANE, except	3rd, 4th ASW-R1-3	NO. 1 FLIP AS-2651-45
Switch,	Stack B	NO. 2 FLIP AS-2651-45
Stack A	1st, 2nd ASW-R1-3	NO. 3 FLIP AS-2651-45
1st, 2nd, 3rd ASW-R3-1 4th ASW-R1-3	3rd	NO. 4 FLIP
Stack B	Same as OUTHOLE, except	Above 4 Relays are Interlock Relays see page 90
1st	Switch,	Switch Plate (7) P-137-14
2nd	1st ASW-R3-1	5W115W1 74C6 (7)
LIGHT RIGHT LANE	2nd	6 Bank (Playfield Panel)
Same as LIGHT LEFT LANE	3rd	WITHOUT INTERLOCK RELAYS
Switch Plate (11) P-137-14	4th	NO. 1
	TILT AS-2662-203	NO. 2
14 Bank (Mounting Board)	Same as OUTHOLE, except	NO. 3 AS-2659-219
Relays as illustrated, page 49,	Switch,	NO. 4
with variable components listed below	Stack A	Above 4 Relays are identical
2ND COIN SET UP AS-2659-231	1st ASW-R3-1	As illustrated, page 49,
Armature P-7469	2nd	with variable components listed below
Eyelet (2) M-122-19	3rd, 4th ASW-R1-3	Armature P-7469
Frame P-7472-2	Stack B	Frame
Grommet (2) R-111-29	EXTRA BALL AS-2659-148	Spring Retainer, P-7491
Spring Retainer R-7491	Same as EXTRA BALL, 14 Bank (Mounting Board),	Switch,
Switch,	ROGO, page 73	1st, 2nd
1st	BONUS SCORE AS-2659-135	3rd
2nd	Same as BONUS SCORE,	4th
COIN AS-2662-135	14 Bank (Mounting Board),	TOP THUMPER BUMPER AS-2659-134 Same as RIGHT THUMPER BUMPER.
Same as COIN, 14 Bank (Mounting Board)	AMIGO, page 71	6 Bank (Playfield Panel),
SKY KINGS, page 69	BONUS ZERO AS-2662-202	ROGO, page 72
, , , ,	Same as OUTHOLE, except	LIGHT SPINNER AS-2659-139
2ND COIN CHUTE AS-2659-131	Switch,	Same as
Same as 2ND COIN SET UP, except	Stack A	LIGHT RIGHT THUMPER BUMPER,
Switch, 1st ASW-R2-1	1st ASW-R3-1	6 Bank (Mounting Board),
2nd, 3rd ASW-R1-3	2nd, 3rd, 4th ASW-R1-3	ROGO, page 72
4th	Stack B	Switch Plate (6) P-137-14
The state of the s	1st ASW-R2-1	

WIZARD

7 Bank (Mounting Board)
LIGHT THUMPER BUMPER . AS-2659-139
Same as LIGHT RIGHT THUMPER BUMPER,
6 Bank (Mounting Board),
ROGO, page 72
DOUBLE BONUS AS-2659-126
Same as GREEN SPECIAL LIGHT,
Single Relay (Mounting Board),
TWIN WIN, page 67 500
50 0 0
CENTER TARGET AS-2659-135
Above 3 Relays are identical
Same as BONUS SCORE,
14 Bank (Mounting Board),
AMIGO, page 71
LIGHT CENTER TARGET . AS-2659-139
Same as LIGHT RIGHT THUMPER BUMPER,
6 Bank (Mounting Board), ROGO, page 72
RIGHT LANE AS-2662-217
As illustrated, page 49,
with variable components listed below
Armature P-7469
Frame P-7472-1
Spring RetainerP-7491
Switch,
Stack A
1st, 2nd, 3rd, 4th ASW-R1-3 Stack B
1st, 2nd, 3rd ASW-R1-3
4th ASW-R1-1
Switch Plate (8) P-137-14
15 Bank (Mounting Board)
2ND COIN SET UP AS-2659-231
2ND COIN SET UP AS-2659-231 Same as 2ND COIN SET UP,
2ND COIN SET UP AS-2659-231 Same as 2ND COIN SET UP, 14 Bank (Mounting Board),
2ND COIN SET UP AS-2659-231 Same as 2ND COIN SET UP, 14 Bank (Mounting Board), KNOCKOUT, page 77
2ND COIN SET UP AS-2659-231 Same as 2ND COIN SET UP, 14 Bank (Mounting Board), KNOCKOUT, page 77 COIN AS-2662-218
2ND COIN SET UP AS-2659-231 Same as 2ND COIN SET UP, 14 Bank (Mounting Board), KNOCKOUT, page 77
2ND COIN SET UP AS-2659-231 Same as 2ND COIN SET UP, 14 Bank (Mounting Board), KNOCKOUT, page 77 COIN AS-2662-218 As illustrated, page 49,
2ND COIN SET UP AS-2659-231 Same as 2ND COIN SET UP, 14 Bank (Mounting Board), KNOCKOUT, page 77 COIN
2ND COIN SET UP AS-2659-231 Same as 2ND COIN SET UP, 14 Bank (Mounting Board), KNOCKOUT, page 77 COIN AS-2662-218 As illustrated, page 49, with variable components listed below Armature P-7469
2ND COIN SET UP AS-2659-231 Same as 2ND COIN SET UP, 14 Bank (Mounting Board), KNOCKOUT, page 77 COIN
2ND COIN SET UP AS-2659-231 Same as 2ND COIN SET UP, 14 Bank (Mounting Board), KNOCKOUT, page 77 COIN
2ND COIN SET UP AS-2659-231 Same as 2ND COIN SET UP, 14 Bank (Mounting Board),
2ND COIN SET UP AS-2659-231 Same as 2ND COIN SET UP, 14 Bank (Mounting Board), KNOCKOUT, page 77 COIN
2ND COIN SET UP AS-2659-231 Same as 2ND COIN SET UP, 14 Bank (Mounting Board), KNOCKOUT, page 77 COIN
2ND COIN SET UP

14 Bank (Mounting Board), SKY KINGS, page 69

WIZARD

5 Bank (CONTINUED)
RESET AS-2662-127
Same as RESET,
14 Bank (Mounting Board),
AMIGO, page 70
DELAY AS-2716
Same as DELAY,
Single Relay (Mounting Board),
LITTLE JOE, page 57
OUTHOLE AS-2662-219
Same as COIN, column 1, except
Armature P-7469
Frame
Spring RetainerP-7491
Switch,
Stack A
1st, 2nd
3rd, 4th
BALL INDEX AS-2659-229
Same as BALL INDEX,
14 Bank (Mounting Board),
KNOCKOUT, page 77
TILT AS-2662-220 Same as OUTHOLE, above, except
Switch,
Stack A
1st ASW-R2-17
2nd, 3rd, 4th ASW-R1-3
Stack B ASW-R1-5
EXTRA BALL AS-2659-207
Same as OUTHOLE, above, except
Switch,
1st ASW-R2-1
2nd
3rd ASW-R1-5
BONUS SCORE
Same as BONUS SCORE,
14 Bank (Mounting Board),
AMIGO, page 71
BONUS ZERO AS-2662-202
Same as BONUS ZERO,
14 Bank (Mounting Board),
KNOCKOUT, page 77
PLAYER RESETAS-2659-136
Same as PLAYER RESET,
14 Bank (Mounting Board)
AMIGO, page 71
HOLE AS-2662-201
Same as HOLE,
6 Bank (Mounting Board),
KNOCKOUT, page 76
Switch Plate (23) P-137-14
II-DEAL

HI-DEAL

4 Bank (Mounting Board)
Relays as illustrated, page 49
with variable components listed below
SPECIAL AS-2659-291
Armature
Frame
Spring Retainer
Switch, 1st, 2nd ASW-R1-3
3rd ASW-R1-5
DOUBLE BONUS AS-2659-292
Same as SPECIAL, except
Switch,
1st, 2nd ASW-R3-6
3rd
4th
500 AND ADVANCE BONUS . AS-2659-293
Same as SPECIAL, except
Switch,
1st ASW-R3-6
2nd, 3rd ASW-R1-3
4th ASW-R1-6
SERIES AS-2662-295
Same as SPECIAL, except
Switch,
Stack A
1st
2nd ASW-R2-5
3rd, 4th
Stack B
Switch Plate (5) P-137-14
5 Bank (Back Cabinet Insert)
Relays as illustrated, page 49,
with variable components listed below
10 POINT AS-2662-253
Same as 10 POINT,
5 Bank (Back Cabinet Insert),
AIR ACES, page 75
100 POINT AS-2662-252
Armature P-7469-6
Eyelet (2) M-122-19
Frame
Grommet (2), R-111-29
Spring RetainerP-1552
Switch,
Stack A
1st, 2nd
3rd, 4th
Stack B ASW-R1-6
1000 POINT AS-2662-251
Same as 1000 POINT,
5 Bank (Back Cabinet Insert),
AIR ACES, page 75
SCORE RESET AS-2659-300
Armature
Frame
Spring Retainer P-1552
Switch,

ON ON NEXT PAGE

1st, 2nd, 3rd, 4th ASW-R1X-1

Single Relays (Mounting Board)

see page 90

HI-DEAL	HI-DEAL	BOW AND ARROW
5 Bank (Back Cabinet Insert)	13 Bank (CONTINUED)	Single Relay (Mounting Board)
(CONTINUED FROM PAGE 78)	LOCK	GAME OVER AS-2651-55
100,000 POINT AS-2659-290	Same as CREDIT, except	Interlock Relay: see page 90
Same as SCORE RESET, except	Switch,	4 Bank (Back Cabinet Insert)
Switch,	1st	Interlock Relays: see page 90
1st	2nd, 3rd ASW-R1-37	5 Bank (Back Cabinet Insert)
2nd A\$W-R2-5	RESET AS-2662-286	10 POINT AS-2662-292
3rd ASW-R1-3	Same as CREDIT, except	As illustrated, page 49,
4th	Switch,	with variable components, listed below
Switch Plate (as required) P-137-14	Stack A	Armature P-7469-6
	1st, 2nd ASW-R2-5	Eyelet (2) M-122-19
5 Bank (Playfield Panel)	3rd, 4th ASW-R1-3	Frame P-7472-10
Relays as illustrated, page 49,	Stack B 1st	Grommet (2) R-111-29
with variable components, listed below	2nd	Spring RetainerP-1552
ACE	3rd	Switch,
KING AS-2662-293 QUEEN AS-2662-293	DELAY	Stack A
JACK	Lamp E-125-44	1st, 2nd ASW-R1X-1
TEN	Lamp Socket E-120-43	3rd, 4th ASW-R1-3
Above 5 Relays are identical	Relay AS-2659-259	Stack B
Armature P-7469-6	Same as CREDIT, except	1st
Frame P-7472-9	Switch,	2nd
Spring Retainer P-1552	1st ASW-R2-17	Same as 10 POINT,
Switch,	2nd	5 Bank (Back Cabinet Insert),
Stack A	OUTHOLE AS-2662-296	AIR ACES, page 75
1st ASW-R3-6	Same as CREDIT, except	1000 POINT AS-2662-251
2nd ASW-R2-5	Switch,	Same as 1000 POINT,
3rd, 4th ASW-R1-3	Stack A	5 Bank (Back Cabinet Insert),
Stack B ASW-R1-5	1st, 2nd ASW-R2-5	AIR ACES, page 75
Switch Plate (as required) P-137-14	3rd, 4th ASW-R1-3	NO. 1 SCORE RESET AS-2662-250
42 Danis (Adams dan Barasi)	Stack B	Same as NO. 1 SCORE RESET,
13 Bank (Mounting Board)	1st, 2nd ASW-R1-3 3rd ASW-R1-6	5 Bank (Back Cabinet Insert),
Relays as illustrated, page 49, with variable components listed below	BALL INDEX AS-2662-300	AIR ACES, page 75
2ND COIN SET UP AS-2659-251	Same as CREDIT, except	NO. 2 SCORE RESET AS-2662-250
Armature	Switch,	Same as NO. 1 SCORE RESET
Eyelet (2) M-122-19	Stack A	Switch Plate (as required) P-137-14
Frame	1st ASW-R2-5	5 Bank (Mounting Board)
Grommet (2) R-111-29	2nd, 3rd, 4th ASW-R1-3	500 POINT AS-2659-285
Spring Retainer P-1552	Stack B	Same as CREDIT,
Switch,	TILT AS-2662-301	13 Bank (Mounting Board),
1st ASW-R3-6	Same as CREDIT, except	HI-DEAL, column 1, this page
2nd	Switch,	BONUS HOLE SCORE AS-2662-285
COIN AS-2662-258	Stack A	Same as BONUS SCORE,
Same as 2ND COIN SET UP, except	1st	13 Bank (Mounting Board),
Switch,	2nd	HI-DEAL, column 2, this page
Stack A	3rd, 4th	5000 BONUS HOLE A\$-2662-289
1st, 2nd, 3rd, 4th ASW-R1-3	Stack B	As illustrated, page 49,
Stack B ASW-R1-6	1st	with variable components listed below
2ND COIN CHUTE AS-2659-253	2nd	Armature P-7469-6
Same as 2ND COIN SET UP, except	Same as CREDIT, except	Frame
Switch,	Switch,	Spring Retainer P-1552
1st	Stack A	Switch,
4th ASW-R1-6	1st ASW-R3-6	Stack A
3RD COIN CHUTE AS-2659-261	2nd, 3rd, 4th ASW-R1-3	1st, 2nd ASW-R2-5
Same as 2ND COIN SET UP, except	Stack B	3rd, 4th ASW-R1-3
Switch,	1st ASW-R2-5	Stack B 1st
1st, 2nd, 3rd ASW-R1-3	2nd, 3rd ASW-R1-3	2nd
4th ASW-R1-6	4th	PLAYER RESET AS-2659-286
CREDIT	BONUS SCORE AS-2662-285	Same as 5000 BONUS HOLE, except
Armature P-7469-6	Same as CREDIT, except	Switch,
Frame	Switch,	1st
Spring RetainerP-1552	Stack A	2nd ASW-R1-6
Switch,	1st ASW-R2-5	TOP HOLE
1st, 2nd ASW-R1-3	2nd, 3rd, 4th ASW-R1-3	AND CENTER TARGET AS-2662-259
3rd ASW-R1-6	Stack B ASW-R1-6	Same as 5000 BONUS HOLE, except
	Switch Plate (as required) P-137-14	Switch,
		Stack A
		1st ASW-R2-5
		2nd, 3rd, 4th ASW-R1-3
		Stack B
		1st

2nd ASW-R1-6 Switch Plate (as required) P-137-14

BOW AND ARROW	BOW AND ARROW	FLIP-FLOP
5 Bank (Playfield Panel)	14 Bank (CONTINUED)	6 Bank (Mounting Board)
Relays as illustrated, page 49,	DELAY AS-2716-2	Relays as illustrated, page 49,
with variable components listed below	Same as DELAY,	with variable components listed below
DOUBLE BONUS AS-2659-287	13 Bank (Mounting Board),	LEFT AND RIGHT HOLES. AS-2659-260
Armature P-7469-6	HI-DEAL, page 79	FLIP RESET AS-2659-260
Frame	OUTHOLE AS-2662-290	Above 2 Relays are identical
Spring Retainer	Same as CREDIT, except	Armature
Switch, 1st, 2nd ASW-R3-6	Switch, Stack A	Spring RetainerP-1552
3rd	1st, 2nd	Switch,
A AS-2662-288	3rd. 4th ASW-R1-3	1st, 2nd, 3rd ASW-R1-3
B AS-2662-288	Stack B	4th ASW-R1-6
CAS-2662-288	1st ASW-R2-5	PLAYER RESET AS-2659-286
D	2nd, 3rd ASW-R1-3	Same as PLAYER RESET
Above 4 Relays are identical	4th ASW-R1-6	5 Bank (Mounting Board),
Same as DOUBLE BONUS, except	BALL INDEX AS-2659-257	BOW AND ARROW, page 79
Switch,	Same as CREDIT, except	500 POINT AS-2659-256
Stack A	Switch,	Same as CREDIT,
1st, 2nd, 3rd ASW-R3-6	1st	14 Bank (Mounting Board), BOW AND ARROW,
4th	2nd, 3rd	column 1, this page
Stack B	4th	MUSHROOM BUMPER AS-2662-433
Switch Plate (as required) P-137-14		Same as LEFT AND RIGHT HOLES,
14 Bank (Mounting Board)	Same as CREDIT, except	except
Relays as illustrated, page 49,	Switch, Stack A	Switch,
with variable components listed below	1st ASW-R2-17	Stack A
2ND COIN SET UP AS-2659-251	2nd ASW-R2-5	1st, 2nd, 3rd, 4th ASW-R1-3
Same as 2ND COIN SET UP,	3rd, 4th ASW-R1-3	Stack B ASW-R1-6
13 Bank (Mounting Board),	Stack B	CAM AS-2662-503
HI-DEAL, page 79	1st ASW-R2-5	Same as LEFT AND RIGHT HOLES,
COIN AS-2662-257	2nd ASW-R1-5	except
Armature	EXTRA BALL AS-2659-255	Switch, Stack A
Eyelet (2) M-122-19	Same as CREDIT, except	1st, 2nd, 3rd, 4th ASW-R3-6
Frame	Switch,	Stack B ASW-R3-6
Spring Retainer	1st	Switch Plate (as required) P-137-14
Switch,	3rd	
Stack A	OUT BONUS SCORE AS-2662-285	8 Bank (Playfield Panel)
1st, 2nd, 3rd, 4th ASW-R1-3	Same as BONUS SCORE,	Relays as illustrated, page 49,
Stack B	13 Bank (Mounting Board),	with variable components listed below
1st	HI-DEAL, page 79	NO. 1 TARGET AS-2659-438
2nd	3000 AS-2662-254	NO. 2 TARGET AS-2659-438
2ND COIN CHUTE AS-2659-253	Same as CREDIT, except	NO. 3 TARGET AS-2659-438
Same as 2ND COIN CHUTE,	Switch,	NO. 4 TARGET AS-2659-438
13 Bank (Mounting Board),	Stack A	Above 4 Relays are identical Armature
HI-DEAL, page 79	1st, 2nd ASW-R2-5 3rd, 4th ASW-R1-3	Frame
3RD COIN CHUTE AS-2662-257 Same as COIN, above	Stack B	Spring Retainer
CREDIT	Switch Plate (as required) P-137-14	Switch,
Armature	Ownton Field (an Federal Pay 11)	1st
Frame	FLID FLAD	2nd, 3rd ASW-R1X-1
Spring RetainerP-1552	FLIP-FLOP	4th
Switch,	Single Relay (Mounting Board)	NO. 1 FLIP AS-2662-277
1st ASW-R2-5	GAME OVER AS-2651-63	NO. 2 FLIP AS-2662-277
2nd, 3rd ASW-R1-3	Interlock Relay: see page 91	NO. 3 FLIP
4th ASW-R1-6		Above 4 Relays are identical
LOCK AS-2659-258	4 Bank (Back Cabinet Insert)	Same as NO. 1 TARGET, except
Same as LOCK,	Interlock Relays: see page 91	Switch,
13 Bank (Mounting Board), HI-DEAL, page 79		Stack A
RESET	5 Bank (Back Cabinet Insert)	1st, 2nd, 3rd ASW-R3-6
Same as CREDIT, except	Same as 5 Bank (Back Cabinet Insert),	4th
Switch,	AIR ACES, page 75	Stack B
Stack A		Switch Plate (as required) P-137-14
1st		
2nd, 3rd, 4th ASW-R1-3		CONTINUED
Stack B		CONTINUED

ON NEXT PAGE

FLIP-FLOP

LFIL-LFOL
14 Bank (Mounting Board)
COIN AS-2662-257
Same as COIN,
14 Bank (Mounting Board), BOW AND ARROW, page 80
2ND COIN CHUTE AS-2659-253
Same as 2ND COIN CHUTE,
13 Bank (Mounting Board),
HI-DEAL, page 79
CREDIT AS-2659-256
Same as CREDIT, 14 Bank (Mounting Board)
BOW AND ARROW, page 80
LOCK AS-2659-258
Same as LOCK,
13 Bank (Mounting Board),
HI-DEAL, page 79
RESET AS-2662-283
Same as RESET, 14 Bank (Mounting Board),
BOW AND ARROW, page 80
DELAY AS-2716-2
Same as DELAY,
13 Bank (Mounting Board),
HI-DEAL, page 79
OUTHOLE AS-2662-255 As illustrated, page 49,
with variable components listed below
Armature P-7469-6
Frame
Spring Retainer P-1552
Switch,
Stack A
1st ASW-R2-5 2nd, 3rd, 4th ASW-R1-3
Stack B
1st, 2nd ASW-R1-3
3rd ASW-R1-6
BALL INDEX AS-2659-452
Same as OUTHOLE, except
Switch, 1st ASW-R3-6
2nd
3rd ASW-R1-3
4th
TILT AS-2662-492
Same as OUTHOLE, except Switch,
Stack A
1st ASW-R2-17
2nd, 3rd, 4th ASW-R1-3
Stack B
1st ASW-R2-5
2nd
EXTRA BALL AS-2659-255 Same as EXTRA BALL,
14 Bank (Mounting Board),
BOW AND ARROW, page 80
BONUS SCORE AS-2659-260
Same as LEFT AND RIGHT HOLES,
6 Bank (Mounting Board),
FLIP FLOP, page 80
BONUS ZERO AS-2662-295 Same as SERIES,
4 Bank (Mounting Board),
HI-DEAL, page 78
5000 AS-2659-256
Same as CREDIT,
14 Bank (Mounting Board),
BOW AND ARROW, page 80

FLIP-FLOP

14 Bank (CONTINUED)
SPECIAL AS-2659-285
Same as CREDIT,
13 Bank (Mounting Board),
HI-DEAL, page 79
Switch Plate (as required) P-137-14

HOKUS POKUS

HUKUS PUKUS
HOKUS POKUS Single Relays (Back Cabinet Insert) 2ND COIN
(Playfield Panel)
FREE GATE, RELAY ASSY.AS-2308-18 Base Plate-Bearing Assy A-3789 Hub-Roll Pin Assy A-3788 Relay AS-2656-6 As illustrated, page 49,
with variable components listed below
Armature Assy A-3509-2 Frame
1st ASW-R3-6 2nd ASW-R1-6 Switch Plate P-137-14 Retaining Ring P-6316-6 Set Screw M-1369 Shaft S-737-58
4 Bank (Playfield Panel)
A
As illustrated, page 49,
with variable components listed below Armature
Switch, 1st ASW-R3-6 2nd ASW-R1-3 3rd ASW-R1-5 Switch Plate (4) P-137-14
5 Bank (Back Cabinet Insert)

1000 POINT AS-2662-251

10 POINT AS-2662-253

100 POINT AS-2662-252

HOKUS POKUS

WHEN ORDERING PART, SPECIFY PART NO. AND NAME OF GAME

Same as 10 POINT, 5 Bank (Back Cabinet Insert) AIR ACES, page 75

Same as 100 POINT, 5 Bank (Back Cabinet Insert), HI-DEAL, page 79

Same as 1000 POINT,

AIR ACES, page 75

CONTINUED ON NEXT PAGE

13 Bank (Mounting Board HI-DEAL, page 79

Stack B

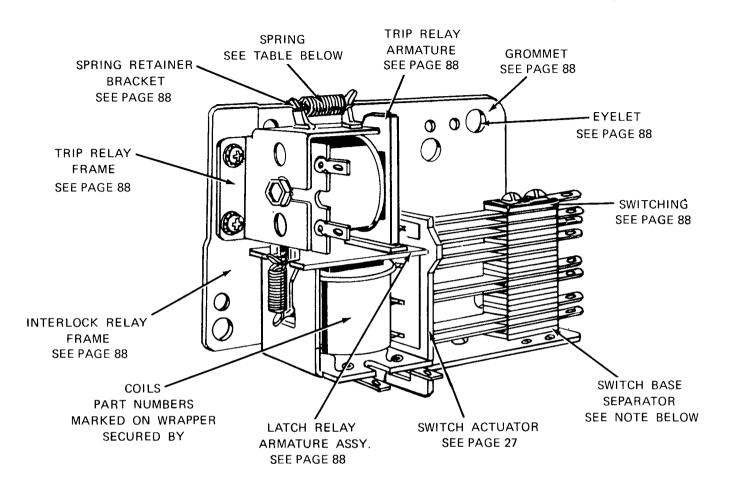
Switch Plate (4) P-137-14

HOWIE DOWIE	OLD CHICACO	OLD CHICACO
HOKUS POKUS	OLD CHICAGO	OLD CHICAGO
11 Bank (Mounting Board)	4 Bank (Playfield Panel)	7 Bank (Mounting Board)
RESET AS-2662-287	Relays as illustrated, page 49,	Relays as illustrated, page 49,
As illustrated, page 49,	with variable components listed below	with variable components listed below
with variable components listed below	SPINNER AS-2659-252	BONUS HOLE SCORE AS-2662-501
Armature P-7469-6	Armature P-7 4 69-6	Armature P-7469-6
Frame P- 74 72-9	Frame P-7472-9	Frame P-7472-9
Spring Retainer P-1552	Spring Retainer P-1552	Spring Retainer P-1552
Switch,	Switch,	Switch,
Stack A	1st, 2nd ASW-R1X-1	Stack A
1st ASW-R3-6	3rd	1st ASW-R2-5
2nd ASW-R2-3	DROP TARGET SPECIAL . AS-2659-260	2nd, 3rd, 4th ASW-R1-3
3rd, 4th ASW-R1-3	Same as LEFT AND RIGHT HOLES,	Stack B ASW-R1-6
Stack B	6 Bank (Mounting Board),	5000 BONUS HOLE AS-2662-263
1st ASW-R2-17	FLIP FLOP, page 80	Same as BONUS HOLE SCORE,
2nd ASW-R1-6	ALTERNATOR AS-2662-256	except
DELAY AS-2716-2	Same as SPINNER, except	Switch,
Same as DELAY,	Switch,	Stack B
13 Bank (Mounting Board),	Stack A	1st ASW-R2-5
HI-DEAL, page 79	1st, 2nd, 3rd, 4th ASW-R3-6	2nd ASW-R1-6
OUTHOLE AS-2662-290	Stack B	PLAYER RESET AS-2659-262
BALL INDEX AS-2659-257	1st, 2nd, 3rd ASW-R3-6	Same as BONUS HOLE SCORE,
Above 2 Relays	TOP HOLE AS-2662-259	except
same as 2 Relays with same names,	Same as	Switch,
14 Bank (Mounting Board),	TOP HOLE AND CENTER TARGET,	1st
BOW AND ARROW, page 80	5 Bank, (Mounting Board)	2nd ASW-R1-3
TILT AS-2659-456	BOW AND ARROW, page 79	3rd
Same as RESET, except	Switch Plate (as required) P-137-14	Lamp E-125-44
Switch,		Lamp Socket E-120-43
1st	5 Bank (Back Cabinet Insert)	Relay
2nd ASW-R2-17	Relays as illustrated, page 49,	Same as BONUS HOLE SCORE.
3rd ASW-R1-3	with variable components listed below	except
4th ASW-R1-5	10 POINT AS-2662-294	Spacer
EXTRA BALL AS-2662-312	Armature P-7469-6	(Between Frame, Socket) M-1700-5
Same as RESET, except	Eyelet (2) M-122-19	Switch,
Switch,	Frame P-7472-8	1st ASW-R1-3
Stack A	Grommet (2) R-111-29	2nd ASW-R1-6
1st	Spring Retainer P-1552	500 POINT AS-2662-254
2nd, 3rd, 4th ASW-R1-3	Switch,	Same as 3000
Stack B	Stack A	14 Bank (Mounting Board),
1st	1st, 2nd, 3rd ASW-R1X-1	BOW AND ARROW, page 80
2nd ASW-R1-5	4th ASW-R1-3	TARGETS DOWN AS-2662-255
BONUS SCORE AS-2662-313	Stack B	Same as OUTHOLE,
Same as ABCD SERIES,	1st ASW-R1-3	14 Bank (Mounting Board),
5 Bank (Mounting Board),	2nd ASW-R1-6	FLIP FLOP, page 81
HOKUS POKUS, page 81	100 POINT AS-2662-524	GAME OVER AS-2651-61
ALD CHICACA	Same as 10 POINT, except	Interlock Relay: see page 91
OLD CHICAGO	Switch,	Switch Plate (as required) P-137-14
	Stack A	
4 Bank (Back Cabinet Insert)	1st, 2nd ASW-R1X-1	
IST PLAYER 1000,000 AS-2662-543	3rd 4th	
2ND PLAYER 100,000 AS-2662-543	Stack B	
3RD PLAYER 100,000 AS-2662-543 4TH PLAYER 100,000 AS-2662-543		
Above 4 Relays are identical	Same as 10 POINT, except	
	Switch,	
As illustrated, page 49, with variable components listed below	Stack B 1st ASW-R1X-1	
Armature P-7469-6	2nd ASW-R1-6	
Frame P-7405-0	NO. 1 SCORE RESET AS-2662-250	
Spring Retainer P-1552	NO. 1 SCORE RESET AS-2662-250	
Switch,	Above 2 Relays are identical	
Stack A	Same as NO. 1 SCORE RESET,	CONTINUED
1st ASW-R2-5		ON
2nd, 3rd, 4th ASW-R1-3	5 Bank (Back Cabinet Insert), AIR ACES, page 75	NEXT PAGE
Stack B	Switch Plate (as required) P-137-14	NEXTRAGE

Switch Plate (as required) . . . P-137-14

CAPT. FANTASTIC Single Relay (Playfield Panel)	CAPT. FANTASTIC 7 Bank (CONTINUED)	CAPT. FANTASTIC 14 Bank (CONTINUED)
As illustrated, page 49, with variable components listed below ALTERNATOR AS-2662-533 Armature P-7469-6 Frame P-7472-7 Spring Retainer P-1552 Switch,	A	COIN AS-2662-511 Armature P-7469-6 Eyelet (2) M-122-19 Frame P-7472-10 Grommet (2) R-111-29 Spring Retainer P-1552 Switch,
Stack A 1st, 2nd, 3rd ASW-R3-6 4th ASW-R1-3	Stack B ASW-R2-5 2nd ASW-R1-5	Stack A 1st, 2nd, 3rd, 4th ASW-R1-3 Stack B
Stack B 1st, 2nd ASW-R3-6 3rd ASW-R2-5	B AS-2662-528 Same as ALTERNATOR, column one, except	1st
4th	Switch, Stack A 1st, 2nd	Same as BONUS SCORE, 13 Bank (Mounting Board), HI-DEAL, page 79
Same as ALTERNATOR, except Frame	3rd ASW-R2-5 4th ASW-R1-3 Stack B ASW-R1-5 500 AS-2662-529	LOCK AS-2659-411 Armature P-7469-6 Frame P-7472-9 Spring Retainer P-1552
1st	Same as ALTERNATOR, column one, except Frame P-7472-9 Switch,	Switch
1st, 2nd, 3rd ASW-R1-3 4th ASW-R1-6 TARGET NO. 1 SEQUENCE . AS-2659-427 Same as ALTERNATOR, except	Stack A ASW-R3-6 2nd, 3rd ASW-R2-5	Stack A 1st, 2nd
Switch, 1st, 2nd, 3rd ASW-R1-3 4th ASW-R1-5	Stack B 1st ASW-R2-5 2nd ASW-R1-6	Stack B 1st
Switch Plate (1) P-137-14 TARGET NO. 2 SEQUENCE . AS-2662-531 Same as ALTERNATOR, except Eyelet (2) M-122-19	OVER THE TOP DELAY . AS-2716-3 Same as OVER THE TOP DELAY, 7 Bank (Mounting Board), OLD CHICAGO, page 82	3rd
Grommet (2) R-111-29 Frame P-7472-8 Switch,	GAME OVER AS-2651-61 Interlock Relay: see page 91 14 Bank (Mounting Board)	HI-DEAL, page 79 OUTHOLE AS-2662-530 Same as LOCK, above, except
Stack A 1st, 2nd, 3rd, 4th ASW-R1-3 Stack B	Relays as illustrated, page 49, with variable components listed below ASSYS. USED AS REQUIRED	Switch, Stack A 1st, 2nd ASW-R3-6 3rd, 4th ASW-R1-3
4 Bank (Back Cabinet Insert) Same as 4 Bank (Back Cabinet Insert) OLD CHICAGO, page 82	2ND COIN CHUTE ASSY AS-2865-2 Molex Connectors Plug E-660-1200 Terminal E-661-0001	Stack B ASW-R2-5 3rd ASW-R1-3
5 Bank (Back Cabinet Insert), Same as 5 Bank (Back Cabinet Insert), OLD CHICAGO, page 82 7 Bank (Mounting Board)	Relay AS-2659-253 Same as 2ND COIN CHUTE 13 Bank (Mounting Board),	4th
Relays as illustrated, page 49, with variable components listed below 300 & 3 ADVANCE AS-2659-293	HI-DEAL, page 79 3RD COIN CHUTE ASSY AS-2865-3 Same as 2ND COIN CHUTE ASSY., above except	BOW AND ARROW, page 80 TILT
Same as 500 AND ADVANCE BONUS, 4 Bank (Mounting Board), HI-DEAL, page 78 BOTTOM LINE GATE 300 . AS-2662-526 Same as ALTERNATOR, above, except	Relay AS-2662-258 Same as COIN, 13 Bank (Mounting Board), HI-DEAL, page 79	Switch, 1st ASW-R2-17 2nd, 3rd ASW-R1-3 4th ASW-R1-5 EXTRA BALL AS-2659-255
Frame P-7472-9 Switch, Stack A	2 COIN-3 PLAY ASSY AS-2865 Same as 2ND COIN CHUTE, above, except Relay AS-2659-251	Same as EXTRA BALL, 14 Bank (Mounting Board), BOW AND ARROW, page 80
1st ASW-R3-6 2nd ASW-R2-5 3rd, 4th ASW-R1-3 Stack B ASW-R1-6	Same as 2ND COIN SET UP 13 Bank (Mounting Board), HI-DEAL, page 79	BONUS SCORE AS-2662-259 Same as TOP HOLE AND CENTER TARGET, 5 Bank (Mounting Board), BOW AND ARROW, page 79 PLAYER RESET AS-2659-250
		Same as LOCK, above, except, Frame
		2nd

Other "G" Type Relays shown on page 49



SWITCH BASE SEPARATORS

Switch Base Separators, used only as required, are 9/16 in. by 5/16 in. with 2 holes for switch screw.

1/32 in. thick (approximately) . . . SMB-1 1/16 in. thick (approximately) . . . SMB-2

SPRING T	ABLE
COLOR	PART NO.
Natural (not dyed)	SP-199-28
Red	SP-199-29
Green	SP-199-30

WHEN ORDERING PART, SPECIFY PART NO. AND NAME OF GAME

KEY TO SWITCH LISTING

Switches are listed below in numerical order, commencing with Switch Plate end of each switch-stack.

When 2 switch-stacks are used, stack nearest to Relay Mounting Board is Stack A. Second stack is Stack B.

FASTENERS

Order nuts, screws, washers by name or description with reference to (a) name of game, (b) name of Relay, (c) part fastener secures.

SKYROCKET

Single Relays (Back Cabinet Insert) 2ND COIN AS-2651-2 As illustrated, page 87, with variable components listed below Armature Latch Relay A-3518 Frame Relay (basic) P-7471 Trip Relay P-7473 Spring Retainer (2) P-7491 1st, 2nd ASW-R3-1 3rd ASW-R2-1 4th ASW-R1-3 Switch Plate P-137-12 (Mounting Board) GAME OVER AS-2651-1 Same as 2ND COIN, except Switch. ASW-R3-1 1st . . . 2nd, 3rd ASW-R2-1 4th ASW-R1-3-7

FOUR MILLION B.C.

Single Relay

Used in 5 bank (Mounting Board), FOUR MILLION B.C., page 51

Stack A1st, 2nd ASW-R3-1

 3rd, 4th
 ASW-R2-1

 Stack B
 1st
 ASW-R3-1

 2nd
 ASW-R2-1

 3rd, 4th
 ASW-R1-3

EXPRESSWAY

Used in 14 Bank (Mounting Board), EXPRESSWAY, page 53 GAME OVER AS-2651-5 Same as 2ND COIN Single Relay (Back Cabinet Insert), SKYROCKET, column 1, except Switch. 1st ASW-R3-1 2nd ASW-R2-1 3rd ASW-R1-3-7 4th ASW-R1-3 Switch Plate P-137-14 TILT AS-2651-4 Same as 2ND COIN. Single Relay (Back Cabinet Insert), SKYROCKET, column 1, except Switch, 1st, 2nd, 3rd ASW-R2-1 4th, 5th ASW-R1-3 Switch Plate P-137-14

SEA RAY

Single Relays
(Back Cabinet Insert)
2ND COIN AS-2651-2
Same as 2ND COIN,
Single Relay (Back Cabinet Insert),
SKYROCKET, column 1
(Mounting Board)
GAME OVER AS-2651
Same as 2ND COIN,
Single Relay (Mounting Board)
SKYROCKET, column 1, except
Switch,
1st ASW-R3-1
2nd, 3rd, 4th ASW-R2-1
5th

MARINER FIREBALL

Single Relay
(Mounting Board)
GAME OVER AS-2651
Same as GAME OVER,
SEA RAY, above

LITTLE JOE

Single Relay (Mounting Board)
GAME OVER AS-2651-18
Same as 2ND COIN,
Single Relay (Back Cabinet Insert)
SKYROCKET, column 1, except
Switch,
1st ASW-R3-1
2nd, 3rd ASW-R2-1
4th ASW-R1-3
5th ASW-R1-3-7
Switch Plate P-137-14

SPACE TIME

Single Relay (Mounting Board)
GAME OVER AS-2651-8
Same as 2ND COIN,
Single Relay (Back Cabinet Insert),
SKYROCKET, column 1, except
Switch,
1st
2nd, 3rd ASW-R2-1
4th ASW-R1-3
5th
Switch Plate P-137-14

MONTE CARLO

Single Relay (Mounting Board)

GAME OVER AS-2651-31
Same as 2ND COIN,
Single Relay (Back Cabinet Insert),
SKYROCKET, column 1, except
Switch,
1st
2nd, 3rd ASW-R2-1
4th, 5th ASW-R1-3-7
Switch Plate P-137-14
3 Bank (Back Cabinet Insert)
4TH PLAYER 100,000 AS-2651-28
3RD PLAYER 100,000 AS-2651-28
2ND PLAYER 100,000 AS-2651-28
Above 3 Relays are identical
Same as 2ND COIN,
Single Relay (Back Cabinet Insert),
SKYROCKET, column 1, except
Switch,
1st, 2nd, 3rd ASW-R2-1
4th
Switch Plate P-137-14

ODDS & EVENS

CONTINUED ON NEXT PAGE

TIME ZONE

Single Relays
(Back Cabinet Insert)
2ND COIN AS-2651-2
Same as 2ND COIN,
Single Relay (Back Cabinet Insert),
SKYROCKET, page 88
(Mounting Board)
GAME OVER AS-2651-8
Same as GAME OVER,
Single Relay (Mounting Board),
SPACE TIME, page 88

NIP-IT

Single Relay (Mounting Board)
GAME OVER AS-2651-24
Same as 2ND COIN,
Single Relay (Back Cabinet Insert)
SKYROCKET, page 88, except
Switch,
1st ASW-R3-1
2nd, 3rd ASW-R2-1
4th, 5th ASW-R1-3-

HI-10 ACF

III-FA VÆ
Single Relays (Mounting Board)
GAME AS-2651-33
Same as 2ND COIN,
Single Relay (Back Cabinet Insert),
SKYROCKET, page 88, except
Switch,
1st
2nd, 3rd ASW-R2-1
4th, 5th, 6th ASW-R1-3
Switch Plate P-137-14
TILT AS-2651-25
Same as 2ND COIN,
Single Relay (Back Cabinet Insert),
SKYROCKET, page 88, except
Switch,
1st, 2nd, 3rd ASW-R2-1
4th ASW-R1-3-7
5th, 6th ASW-R1-3
Switch Plate P-137-14

CIRCUS

Single Relay (Mounting Board)
GAME OVER AS-2651-31
Same as GAME OVER,
Single Relay (Mounting Board)
MONTE CARLO, page 88
4 Bank (Back Cabinet Insert)
4TH PLAYER 100,000 AS-2651-28
3RD PLAYER 100,000 AS-2651-28
2ND PLAYER 100,000 AS-2651-28
!ST PLAYER 100,000 AS-2651-28
Above 4 Relays are identical
Same as 4TH PLAYER 100,000 POINT,
3 Bank (Back Cabinet Insert),

BIG SHOW

MONTE CARLO, page 88

Single Relay (Mounting Board)
GAME OVER , AS-2651-31
Same as GAME OVER,
Single Relay (Mounting Board),
MONTE CARLO, page 88

BIG SHOW

3 Bank (Back Cabinet Insert)
2ND COIN AS-2651-2
Same as 2ND COIN,
Single Relay (Back Cabinet Insert)
SKYROCKET, page 88
1ST PLAYER 100,000 AS-2651-28
2ND PLAYER 100,000 AS-2651-28
Above 2 Relays are identical
Same as 4TH PLAYER 100,000,
3 BANK (Back Cabinet Insert),
MONTE CARLO, page 88
· -

CHAMP

4 Bank (Back Cabinet Insert) Same as 4 Bank (Back Cabinet Insert), CIRCUS, column 1, this page

TWIN WIN

Single Relay (Mounting Board)
GAME OVER AS-2651-24
Same as GAME OVER,
Single Relay (Mounting Board)
NIP-IT, column 1, this page
Used in 4 Bank (Back Cabinet Insert),
TWIN WIN, page 67

1 44114 44114, page of			
2ND COIN AS-2651-35			
Same as 2ND COIN,			
Single Relay (Back Cabinet Insert),			
SKYROCKET, page 88, except			
Switch,			
1st, 2nd ASW-R3-1			
3rd ASW-R2-1			
4th 5th 6th ASW-81-3			

SKY KINGS

Single Relay (Back Cabinet Insert)
100,000 POINT AS-2651-28
Same as 4TH PLAYER 100,000,
3 Bank (Back Cabinet Insert),
MONTE CARLO, page 88
Single Relays (Mounting Board)
GAME
Same as GAME,
Single Relay (Mounting Board),
ODDS & EVENS, page 88
GAME OVER A\$-2651-39
Same as 2ND COIN,
Single Relay (Back Cabinet Insert),
SKYROCKET, page 88, except
Switch,
1st ASW-R3-1
2nd ASW-R2-1
3rd ASW-R1-3
4th, 5th ASW-R1-37
Switch Plate P-137-14

SKY KINGS

TILT AS-2651-40 Same as 2ND COIN,
Single Relay (Back Cabinet Insert),
SKY ROCKET, page 88, except Switch.
1st, 2nd, 3rd, 4th ASW-R2-1
5th
6th
Switch Plate P-137-14

AMIGO

Same as in CHAMP, column 2, this page

DELTA QUEEN

DEPIN MORPH
Single Relays
(Back Cabinet Insert)
100,000 POINT AS-2651-28
Same as 4TH PLAYER 100,000,
3 Bank (Back Cabinet Insert),
MONTE CARLO, page 88
(Mounting Board)
GAME OVER AS-2651-6
Same as 2ND COIN,
Single Relay (Back Cabinet Insert),
SKYROCKET, page 88, except
Switch,
1st ASW-R3-1
2nd
3rd ASW-R1-3
4th ASW-R1-3-7
Switch Plate
Used in 5 Bank (Mounting Board),
DELTA QUEEN, page 71
Game
Same as GAME,
Single Relay (Mounting Board),
ODDS & EVENS, page 88
TILT AS-2651-38
Same as 2ND COIN,
Single Relay (Back Cabinet Insert),
SKYROCKET, page 88, except
Switch,
1st, 2nd ASW-R3-1
3rd, 4th ASW-R2-1
5th
6th
Switch Plate P-137-14

ROGO

11.000
Single Relay (Mounting Board),
GAME OVER AS-2651-1
Same as GAM€ OVER,
Single Relay (Mounting Board),
SKYROCKET, page 88

4 Bank (Back Cabinet Insert)
Same as 4 Bank (Back Cabinet Insert),
CIRCUS, column 1, this page

BON VOYAGE

Single Relays
(Back Cabinet Insert)
100,000 AS-2651-41
Same as 2nd COIN,
Single Relay (Back Cabinet Insert),
SKYROCKET, page 88, except
Switch,
Stack A
1st, 2nd, 3rd, 4th ASW-R2-1
Stack B
1st
2nd ASW-R1-3
Switch Plate (2) P-137-14
(Mounting Board)
GAME AS-2651-17
Same as GAME,
Single Relay (Mounting Board),
ODDS & EVENS, page 88
Used in 4 Bank (Mounting Board),
BON VOYAGE, page 73
TILT AS-2651-25
Same as TILT,
Single Relay (Mounting Board),

BOOMERANG

HI-LO ACE, page 89

FLICKER

AIR ACES

Single Relay (Mounting Board),
GAME OVER AS-2651
Same as GAME OVER
Single Relay (Mounting Board),
SEA RAY, page 88

KNOCKOUT

Single Relay (Mounting Board)
GAME OVER AS-2651-3
Same as GAME OVER,
Single Relay (Mounting Board),
MONTE CARLO, page 88

KNOCKOUT

3 Bank (Back Cabinet Insert)
2ND COIN AS-2651-2
Same as 2ND COIN,
Single Relay (Back Cabinet Insert),
SKYROCKET, page 88
1ST PLAYER 100,000 AS-2651-4
2ND PLAYER 100,000 AS-2651-4
Above 2 Relays are identical
Same as 2ND COIN,
Single Relay (Mounting Board),
SKYROCKET, page 88, except
Switch,
Stack A
1st, 2nd, 3rd, 4th ASW-R2-1
Stack B
1st, 2nd ASW-R2-1
3rd ASW-R1-3
Switch Plate (2) P-137-14

WIZARD

Single Relay (Mounting Board)		
GAME OVER A\$-2651-50		
As illustrated, page 87,		
with variable components listed below		
Armature,		
Latch		
Trip P-7469-7		
Frame		
Relay (basic) P-7471-1		
Trip P-7473-1		
Spring Retainer (2) P-1552		
Switch,		
1st ASW-R3-6		
2nd, 3rd ASW-R2-5		
4th, 5th ASW-R3-7		
Switch Plate		
4 Bank (Back Cabinet Insert)		
4TH PLAYER 100,000 AS-2651-52		
3RD PLAYER 100,000 AS-2651-52		
2ND PLAYER 100,000 AS-2651-52		
1ST PLAYER 100,000 AS-2651-52		
Above 4 Relays are identical		
Same as GAME OVER, above, except		
Switch,		
1st, 2nd, 3rd, 4th, 5th ASW-R2-5		
6th ASW-R1-3		
Switch Plate P-137-14		
Head in C. Barte (Barte California Inc. 1)		

Used in 6 Bank (Back Cabinet Insert) WITH INTERLOCK RELAYS,

WIZARD, page 77

HI-DEAL

Single Relays (Mounting Board)
GAME AS-2651-53
Same as GAME OVER,
Single Relay (Mounting Board),
WIZARD, column 2, except
Switch,
1st
2nd, 3rd ASW-R2-5
4th, 5th ASW-R1-3
GAME OVER AS-2651-54
Same as GAME, above, except
Switch,
1st
2nd
3rd
4th, 5th ASW-R1-37

BOW AND ARROW

Single Relay (Mounting Board)
GAME OVER AS-2651-55
Same as GAME OVER,
Single Relay (Mounting Board),
WIZARD, column 2, except
Switch,
1st ASW-R3-6
2nd, 3rd ASW-R2-5
4th, 5th ASW-R1-37
4 Bank (Back Cabinet Insert),
Same as 4 Bank (Back Cabinet Insert),

FLIP FLOP

WIZARD, column 2

TLIP TLOP	
Single Relay (Mounting Board)
GAME OVER	AS-2651-63
Same as GAME OVER,	
Single Relay (Mounting Board	d),
WIZARD, Column 2, except	
Switch,	
1st	ASW-R3-6
2nd, 3rd	ASW-R2-5
4th	ASW-R1-37
4 Bank Back Cabinet Insert) Same as 4 Bank (Back Cabinet	Insert),

WIZARD, Column 2

HOKUS POKUS

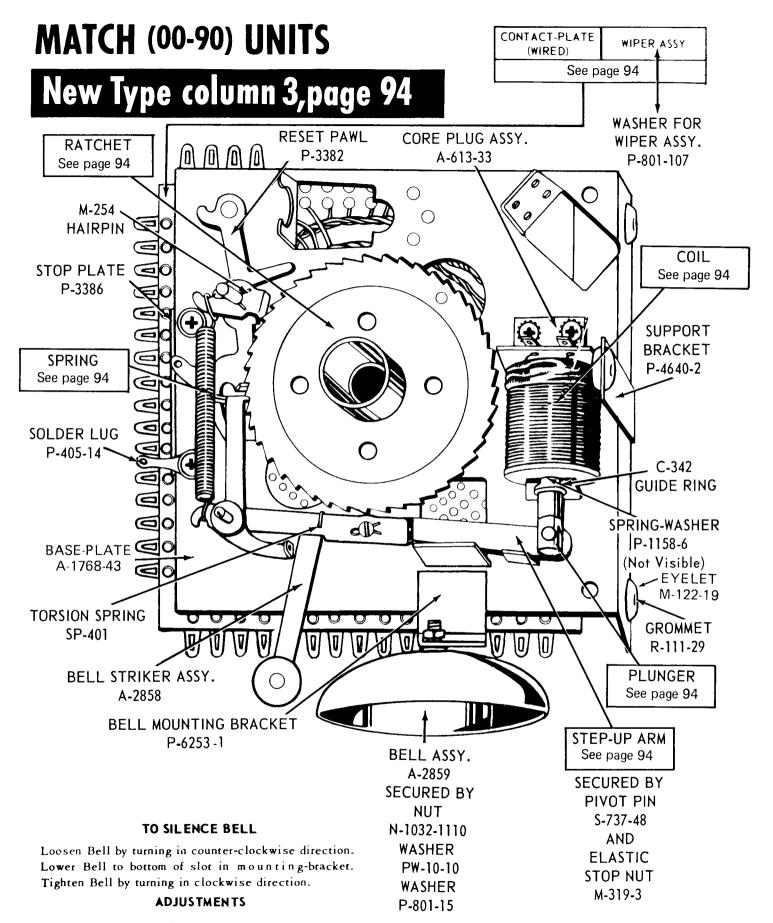
Single Relays	
(Back Cabinet Insert)	
2ND COIN	AS-2651-56
Same as GAME OVER,	
Single Relay (Mounting Boar	d),
WIZARD, page 90, except	
Switch, Column 2, except	
1st, 2nd	ASW-R3-6
3rd, 4th	ASW-R2-5
5th	ASW-R1-3
(Mounting Board)	
GAME OVER	AS-2651-55
Same as GAME OVER,	
Single Relay (Mounting Boar	d),
BOW AND ARROW above	

CONTINUED ON NEXT PAGE

OLD CHICAGO

Included in 7Bank (Mounting Board) OLD CHICAGO, page 82 GAME OVER AS-2651-61 Same as GAME OVER, Single Relay (Mounting Board), WIZARD, page 90, except Frame Latch (basic relay) P-7471-2 Switch, Stack A 1st, 2nd ASW-R3-6 3rd, 4th ASW-R2-5 Stack B 1st ASW-R2-5 2nd, 3rd ASW-R1-37 Switch Plate (2) P-137-14

CAPT. FANTASTIC



See adjustment instructions, page 97.

MATCH (00-90) UNITS

FASTENERS

Order nuts, screws, washers by name or description with reference to (a) name of game, (b) name of Unit, (c) part fastener secures.

SKYROCKET

FOUR MILLION B.C.

Match Unit
Same as in SKYROCKET, except
Contact Plate (wired) W-1034-9
Wiper Assy

EXPRESSWAY

Match Unit
Same as in SKYROCKET, except
Contact Plate (wired) W-1123-10

SEA RAY MARINER

Match Unit AS-827-456
Same as in SKYROCKET, except
Contact Plate (wired) W-1123-12
Plunger S-496-162
Ratchet & Shaft C-1060
Step-up Arm Assy A-1765-19
Wiper Assy AS-1046-654

FIREBALL

Same as in FOUR MILLION B.C.

EL TORO

Match Unit	AS-827-464
Same as in SKYROCKET, ex	
Bell Components	
Contact Plate (wired)	W-1034-14

LITTLE JOE

Match Unit	AS-827-490
Same as in EL TORO, except	
Contact Plate (wired)	W-1034-9
Milman Assur	AC 1046 FO

SPACE TIME

Match Unit	9
Same as in EL TORO, except	
Contact Plate (wired) W-1034-16	
Wiper Assy AS-1046-50) 1

MONTE CARLO

Match Unit	AS-827-516
Same as in EL TORO, except	
Coil	B-27-1300
Contact Plate (wired)	W-1123-17
Plunger	S-496-162
Ratchet & Shaft	C-1060
Spring, Extension (black)	SP-100-120
Step-up Arm. Assy	A-1765-19
Wiper Assy	AS-1046-614

ODDS & EVENS

Match Unit
Same as in MONTE CARLO, except
Coil
Contact Plate (wired) W-1123-14
Spring, Extension (red) SP-100-125
Wiper Assy AS-1046-682

TIME ZONE

Match Unit	AS-827-498
Same as in MONTE CARLO, e	xcept
Contact Plate (wired)	W-1123-16
Plunger	S-496-100
Ratchet & Shaft	C-1050
Step-up Arm Assy	A-1765-28
Wiper Assy	AS-1046-627

NIP-IT

Match Unit
Same as in MONTE CARLO, except
Contact Plate (wired) W-1034-17
Plunger S-496-100
Ratchet & Shaft C-1050
Step-up Arm Assy A-1765-18
Wiper Assy AS-1046-50

HI-LO ACE

Match Unit
Same as in MONTE CARLO, except
Contact Plate (wired) W-1034-12
Plunger S-496-100
Ratchet & Shaft C-1050
Step-up Arm Assy A-1765-18
Wiper Assv AS-1046-627

CIRCUS

Match Unit AS-827-530
Same as in MONTE CARLO, except
Contact Plate (wired) W-1034-18
Plunger
Ratchet & Shaft C-1050
Step-up Arm Assy A-1765-18
Wiper Assy AS-1046-501

BIG SHOW

Same as in HI-LO ACE

CHAMP

Same as in MONTE CARLO, except
Match Unit AS-827-549
Contact Plate (wired) W-1034-9
Plunger S-496-100
Ratchet & Shaft C-1050
Spring, Extension
Black SP-100-120
RedSP-100-125
Step-up Arm Assy A-1765-18
Wiper Assy

TWIN WIN

Match Unit AS-827-551
Same as in MONTE CARLO, except
Contact Plate (wired) W-1034-19
Plunger S-496-100
Ratchet & Shaft C-1050
Spring, Extension
Black
Red SP-100-125
Step-up Arm Assy A-1765-18
Wiper, Assy

SKY KINGS

Match Unit
Base Plate Assy A-2214-30
Bracket Mounting P-6512-1
Bushing
(Used with Shoulder Stud) . S-231-730
Contact Plate (wired)
Attached to Base Plate W-999-28
Opposite W-999-28 W-999-29
Elastic Stop Nut
(Used with Shoulder Stud) . M-319-28
Eyelet (3) M-122-22
Grommet (3) R-111-29
Reel Lock
Shoulder Stud
Spacer (black)
(Between 2 Contact Plates), M-1514-32
,
Stop Plate P-5222-1
Switch NOT USED
Wiper Assy.
Used with W-999-28 A-1618-3
Used with W-999-29 A-1618-4

MATCH (00-90) UNITS

AMIGO

Same as in CHAMP, page 94

DELTA QUEEN

 Match Unit
 AS-1900-159

 Same as in SKY KINGS,

 page 94, except

 Ratchet
 C-704-2

 Switch
 ASW-M100-2

Switch Plate .,.... P-137-13

ROGO

 Match Unit
 AS-1900-168

 Same as in SKY KINGS,

 page 94, except

 Ratchet
 C-704-2

 Switch
 ASW-M200-2

Switch Plate P-137-13

BON VOYAGE BOOMERANG

FLICKER

AIR ACES

 Match Unit
 AS-1900-175

 Same as in SKY KINGS, page 94, except
 A-2214-24

 Base Plate Assy.
 A-2214-24

 Rocker Arm.
 C-703-1

 Several minor components
 NOT USED

 Switch
 ASW-M100-2

 Switch Plate
 P-137-13

KNOCKOUT WIZARD

WIZARD
Same as in BON VOYAGE

HI-DEAL

 Match Unit
 AS-827-611

 Same as in EL TORO,
 page 94, except

 Coil
 B-27-1300

 Contact Plate (wired)
 W-1034-20

 Spring, Extension (black)
 SP-100-120

BOW AND ARROW

FLIP-FLOP

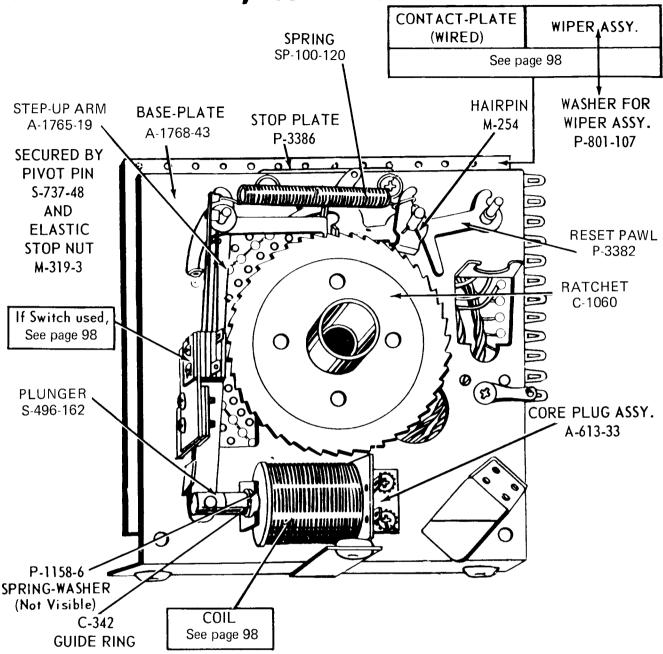
Same as in BON VOYAGE

HOKUS POKUS through* CAPT. FANTASTIC

Same as in AIR ACES

*See chronological list of games, pages 1, 2

STEPPING UNITS, CONTINUOUS



Check unit manually by operating Plunger. After Index Pawl drops into position at base of ratchet-tooth (point at which straight and angular edges of tooth meet), Step-up Arm should over-ride approximately 1/64 in. before being stopped by Step-up Arm Stop ("ear" formed in Base Plate). Bend Stop one way or another to reduce or increase over-ride to approximately 1/64 in. Index Pawl should then properly drop into base of tooth, without binding, when Plunger is lightly operated (without pushing Plunger all the way in). Adjust Stop-Plate against top of Step-up Arm so that unit will step when Step-up Arm is operated manually.

STEPPING UNITS, CONTINUOUS

FASTENERS

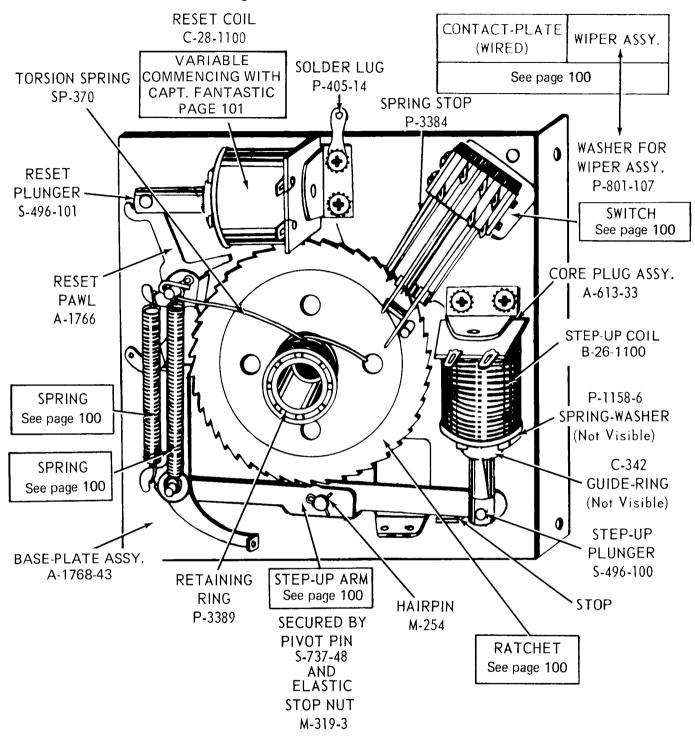
Order nuts, screws, washers by name or description with reference to (a) name of game, (b) name of Unit, (c) part fastener secures.

LITTLE JOE

2nd Dice Unit	AS-827-489
As illustrated, page 97, with	
Coil	B-26-1100
Contact Plate (wired)	W-1123-15
Switch	ASW-U20
Wiper Assy	AS-1046-689

KNOCKOUT

Center Lane Unit	AS-827-592
As illustrated, page 97, with	
Coil	B-27-1300
Contact Plate (wired) , .	W-1123-18
Wiper Assy	AS-1046-78



Operate Reset Plunger by hand until Ratchet resets to zero position, i.e., until resetting movement stops. Then operate Step-up Plunger, and while holding Step-up Plunger in, check to see that Reset Pawl rests at base of ratchet-tooth (point at which straight and angular edges of tooth meet). If Reset Pawl is not at base of tooth, adjust Spring-Stop (P-3384) until Ratchet moves into position to permit Pawl properly to engage tooth, as described. Then check unit

manually by operating Step-Up Plunger. After Reset Pawl drops into position described above. Step-Up Arm should over-ride approximately 1/64 in. before being stopped by Step-Up Arm Stop ("ear" formed in Base Plate). Bend Stop one way or another to reduce or increase over-ride to approximately 1/64 in. Reset Pawl should then properly drop into base of tooth, without binding, when Reset Plunger is lightly operated (without pushing Plunger all the way in).

FASTENERS

Order nuts, screws, washers by name or description with reference to (a) name of game, (b) name of Unit, (c) part fastener secures.

SKYROCKET

Ball Count Unit AS-827-437 As illustrated, page 99, with
Contact Plate (wired) W-1043-13
Ratchet & Shaft C-1050-10
Spring, Extension,
Black SP-100-120
Green SP-100-113
Step-up Arm Assy A-1765-8
Switch,
End of stroke (Make) ASW-U10
Zero,
Break
Transfer ASW-U30
Switch Mounting Bracket P-126-247
Switch Plate,
Flat P-126-154
Spring
Wiper Assy AS-1046-618

Wiper Assy
FOUR MILLION B.C.
Ball Count Unit AS-827-439
Same as Ball Count Unit, SKYROCKET,
except
Contact Plate (Wired) W-1043-17
Ratchet & Shaft C-1050-6
Wiper Assy AS-1046-648
Coin Unit AS-827-417
Same as Ball Count Unit, SKYROCKET,
except
Contact Plate (wired) W-923-208
Ratchet & Shaft C-1050-3-34
Ratchet Pin M-740
Spring, Extension (2) SP-100-120
Step-up Arm Assy A-1765-4
Switch, Limit (Break) ASW-U2-5
Wiper Assy
Player-up Unit
Same as Ball Count Unit, SKYROCKET,
except
Bushing (with Contact Strip). S-231-332
Contact Plate (wired) W-923-207
Contact Strip Assy A-1119-77
Ratchet & Shaft C-1050-3
Spring, Retaining SP-433
Switch,
Build-up (no blade) ASW-U0
End of Stroke (Break) ASW-U20
Zero (Break) ASW-U2
Wiper Assy AS-1046-620

EXPRESSWAY

Ball Count Unit AS-827-427
Same as Ball Count Unit, SKYROCKET,
except
Contact Plate (wired) W-1043-15
Ratchet & Shaft C-1050-5
Switch, Zero,
Break ASW-U2
Make ASW-∪1-1
Wiper Assy
Name Unit
Same as Ball Count Unit, SKYROCKET,
except
Contact Plate (wired) W-1077-7
Switch, End of stroke ASW-U20
Wiper Assy

SEA RAY

Ball Count Unit
Same as Ball Count Unit, SKYROCKET

Ball Count Unit AS-827-463

MARINER

Dali Coulit Offit
Same as Ball Count Unit, SKYROCKET,
except
Contact Plate (wired) W-1043-17
Ratchet & Shaft C-1050-600
Switch,
Break-Break ASW-U22
End of stroke ASW-U10
Wiper Assy
Coin Unit AS-827-460
Same as Ball Count Unit, SKYROCKET,
except
Contact Plate (wired) W-923-260
Ratchet & Shaft C-1050-334
Ratchet Pin
Spring Extension (2) SP-100-120
Step-up Arm Assy A-1765-4
Switch, Limit (Break) ASW-U2-5
Wiper Assy AS-1024-108
Player-up Unit AS-827-461
Same as Ball Count Unit, SKYROCKET,
except
Bushing (with Contact Strip), S-231-332
Contact Plate (wired) W-923-207
Contact Strip Assy A-1119-77
Ratchet & Shaft C-1050-300
Spring, Retaining SP-433
Switch, Break-Break ASW-U22
Wiper Assy

FIREBALL

Ball Count Unit

Coin Unit
Above 2 Units same as in MARINER
Player-up Unit AS-827-467
Same as Ball Count Unit, SKYROCKET,
except
Bushing (with Contact Strip). S-231-332
Contact Plate (wired) W-923-207
Contact Strip Assy A-1119-77
Ratchet & Shaft C-1050-300
Spring, Retaining SP-433
Switch,
Break-Break ASW-U22
End of stroke ASW-U20
Wiper Assy AS-1046-62

EL TORO

Ball Count Unit AS-827-407
Same as Ball Count Unit, SKYROCKET,
except
Contact Plate (wired) W-1043-15
Ratchet & Shaft C-1050-5
Switch,
Build-up (no blade) ASW-U0
Zero (Break) ASW-U2
Wiper Assy

LITTLE JOE SPACE TIME MONTE CARLO

Units same as in MARINER

TIME ZONE

ball Count Unit
Same as Ball Count Unit, SKYROCKET,
except
Ratchet & Shaft C-1050-1000
Switch,
Break-Break ASW-U22
End of stroke ASW-U10

CONTINUED ON NEXT PAGE

NIP-IT

Ball Count Unit Same as in Mariner Same as Ball Count Unit, SKYROCKET, page 100, except Contact Plate (wired) W-1072-26 Ratchet & Shaft C-1050-1000 Spring, Extension (2) SP-100-120 Switch End of Stroke ASW-U20 Zero. Break ASW-U2 Wiper Assy. AS-1046-698 Same as in MARINER, page 100 Player-up Unit

Same as in FIREBALL, page 100

CIRCUS

Ball Count Unit	AS-827-531
Same as Ball Count Unit, SKY	ROCKET,
page 100, except	
Contact Plate (wired)	W-1043-21
Ratchet & Shaft	C-1050-600
Switch,	
Break-Break	ASW-U22
End of Stroke	ASW-U10
Wiper Assy	AS-1046-727
Coin Unit	
Player-up Unit	
Above 2 Units same as in MAF	RINER,
page 100	

BIG SHOW

Ball Count Unit AS-827-546	
Same as Ball Count Unit, SKYROCKET,	
page 100, except	
Contact Plate (wired) W-1043-22	
Ratchet & Shaft C-1050-100	
Switch,	
Break-Break ASW-U22	
End of stroke ASW-W10	
Wiper Assy AS-1046-738	3

CHAMP

Ball Count Unit	AS-827-5 4 7
Same as Ball Count Unit, SKY	ROCKET,
page 100, except	
Contact Plate (wired)	W-827-547
Ratchet & Shaft	C-1050-600
Switch,	
Break-Break	ASW-U22
End of stroke	ASW-U10
Wiper Assy	AS-1046-727
Coin Unit	
Player-up Unit	
Above 2 Units same as in MAF	RINER,
page 100	

TWIN WIN

Ball Count Unit Same as TIME ZONE

AMIGO

Ball Count Unit Same as in CIRCUS Coin Unit Player-Up Unit Above 2 Units same as in MARINER, page 100

DELTA QUEEN

Same as Ball Count Unit, SKY	ROCKET,
page 100, except	
Bracket	P-5052-30
Contact Plate (wired)	W-1072-37
Eyelet (3 used)	M-122-19
Grommet (3 used)	R-111-29
Plate, Shock Mounting	P-4640-2
Ratchet & Shaft	C-1050-941
Spring, Extension (2)	SP-100-120
Switch,	
End of stroke	ASW-U20
Limit (Break)	ASW-U1-11
Wiper Assy,	AS-1046-750

Bonus Unit AS-827-562

ROGO BOOMERANG

Units same as in MARINER, page 100

FLICKER

Ball Count Unit Same as in TIME ZONE, page 100

AIR ACES

Units same as in MARINER, page 100

KNOCKOUT

Ball Count Unit
Same as in TIME ZONE,
page 100
Hole Unit
Same as Ball Count Unit, SKYROCKET,
page 100, except
Contact Plate (wired) W-1072-43
Ratchet & Switch C-1050-200
Switch NOT USED
Wiper Assy AS-1046-782

WIZARD

BOW AND ARROW

Units same as in MARINER, page 100

FLIP FLOP

Ball Count Unit	AS-827-604
Same as Ball Count Unit, SKY	ROCKET,
page 100, except	
Contact Plate (wired)	W-1043-27
Ratchet & Shaft	C-1050-600
Switch,	
Break-Break	ASW-U22
End of stroke	ASW-U10
Wiper Assy	AS-1046-791
Coin Unit	
Player-Up Unit	
Above 2 Units same as in MAF	RINER.
page 100	

HOKUS POKUS

Ball Count Unit AS-827-616
Same as Ball Count Unit, SKYROCKET,
Page 100, except
Contact Plate (wired) W-1043-28
Switch,
Break-Break ASW-U22
End of stroke ASW-U10
Wiper Assy AS-1046-80

OLD CHICAGO

Ball Count Unit	AS-827-622
Same as Ball Count Unit, SKY	ROCKET,
page 100, except	
Contact Plate (wired)	W-1043-29
Ratchet & Shaft	C-1050-600
Soldering Terminal	P-405-14
Switch,	
Break-Break	ASW-U22
End of stroke	ASW-U10
Wiper Assy	AS-1046-802
Coin Unit	
Player-up Unit	
Above 2 Units same as in MAF	RINER,
page 100	

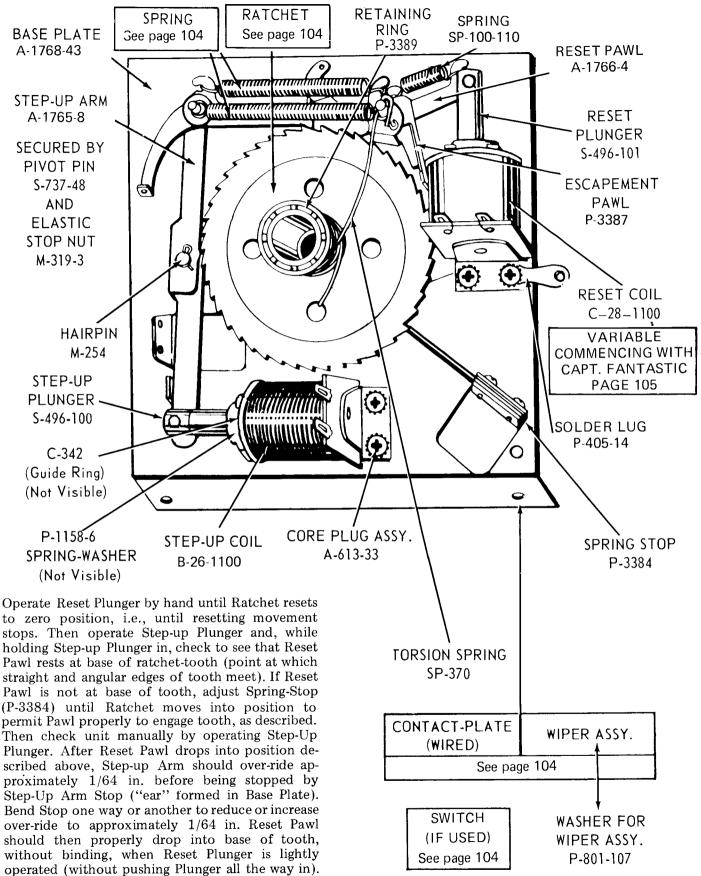
CAPT. FANTASTIC

Ball Count Unit	AS-827-629
Same as Ball Count Unit, SKY	ROCKET,
page 100, except	
Coil, Reset	CD-29-1600
Contact Plate (wired)	W-1043-31
Ratchet & Shaft	C-1050-0600
Switch,	
Break-Break	ASW-22
End of Stroke	ASW-U10
Wiper Assy	AS-1046-809

CAPT. FANTASTIC

	
Coin Unit	AS-827-626
Same as Ball Count Unit, SKY	ROCKET,
page 100, except	
Coil, Reset	CD-29-1600
Contact Plate (wired)	W-923-260
Ratchet & Shaft	C-1050-334
Ratchet Pin	M-740
Spring, Extension (2)	SP-100-120
Step-up Arm Assy	A-1765-4
Switch	ASW-U2-5
Wiper Assy	AS-1024-108
Player-up Unit	AS-827-624
Same as Ball Count Unit, SKY	ROCKET,
page 100,eexcept	
Bushing	S-231-332
Coil, Reset	CD-29-1600
Contact Plate (wired)	W-923-440
Contact Strip Assy	A-1119-84
Spring, Retaining	SP-433
Switch	ASW-U22
Wiper Assy	AS-1046-805

STEPPING UNITS, SINGLE-STEP RESET



WHEN ORDERING PART, SPECIFY PART NO. AND NAME OF GAME

STEPPING UNITS, SINGLE STEP RESET

FASTENERS

Order nuts, screws, washers by name or description with reference to (a) name of game, (b) name of Unit, (c) part fastener secures.

EXPRESSWAY

Bonus Unit AS-827-444
As illustrated, page 103, with
Bracket,
Support P-4640-2
Unit Mounting P-5052-30
Contact Plate (wired) W-1072-20
Eyelet (3 used) M-129-19
Grommet (3 used) R-111-29
Ratchet & Shaft C-1050-10
Spring, Extension
Black
Green SP-100-113
Switch,
End of Stroke ASW-U20
Zero,
Break ASW-U2-24
Transfer ASW-U3-9
Switch Mounting Bracket P-126-247
Switch Plate,
Flat
Spring
Wiper Assy AS-1046-629

SEA RAY MARINER

Bonus Unit AS-827-455
Same as Bonus Unit, EXPRESSWAY,
except
Contact Plate (wired) W-1072-16
Switch,
End of Stroke ASW-U20
Zero
Winer Assy AS-1046-630

ODDS & EVENS

Ball Count Unit AS-827-486 Same as Bonus Unit, EXPRESSWAY,
except
Contact Plate (wired) W-1043-19
Ratchet & Shaft C-1050-800
Switch,
Break
Make ASW-∪1-9
Zero,
Make
Transfer ASW-U3-2
AS-1046-68

HI-LO ACE

Ball Count Unit AS-827-517
Same as Bonus Unit , EXPRESSWAY,
except
Contact Plate (wired) W-1043-19
Ratchet & Shaft C-1050-800
Switch, Zero,
Make
Transfer ASW-U3-2

CIRCUS

BIG SHOW

Bonus Unit AS-827-529
Same as Bonus Unit, EXPRESSWAY,
except
Contact Plate (wired) W-1072-27
Ratchet & Shaft C-1050-190
Switch,
End of stroke ASW-U20
Limit ASW-U1-11
Zero,
Break
Build-up (no blade) ASW-U0
Wiper Assy

CHAMP

Bonus Unit AS-827-548
Same as Bonus Unit, EXPRESSWAY,
except Contact Plate (wired) W-1072-28
Ratchet & Shaft C-1050-1547
Switch,
End of stroke ASW-U20
Limit
Zero,
Break ASW-U2-19
Build-up (no blade) ASW-U0
Wiper Assy AS-1046-739

TWIN WIN

Bonus Unit AS-827-552 Same as Bonus Unit, EXPRESSWAY, except
Contact Plate (wired) W-1072-32
Ratchet & Shaft C-1050-1000 Switch, Zero
Break
Build-up (no blade) ASW-U0
Wiper Assy AS-1046-704

SKY KINGS

Ball Count Unit	. AS-827-568
Same as Bonus Unit, EXPRES	SWAY,
except	
Contact Plate (wired)	. W-1 04 3-24
Ratchet & Shaft	. C-1050-800
Spring, Extension (2 used) .	. SP-100-120
Switch,	
End of stroke	. ASW-U20
Zero,	
Make	. ASW-U1
Transfer	. ASW-U3-2
Wiper Assy	. AS-1046-756
Bonus Unit	. AS-827-569
Same as Bonus Unit, EXPRES	SSWAY,
except	
Contact Plate (wired)	, W-1 0 79-39
Ratchet & Shaft	. C-1050-1547
Switch,	
End of stroke	
Limit	. ASW-U1-11
Zero,	
Break	. ASW-U2-19
Build-up (no blade)	
Wiper Assy	. AS-1046-739

AMIGO

Amioo
Bonus Unit
Same as Bonus Unit, EXPRESSWAY,
except
Contact Plate (wired) W-1072-33
Ratchet & Shaft C-1050-19
Switch,
End of stroke ASW-U20
Zero,
Break ASW-U2-19
Build-up (no blade) ASW-U0
Wiper Assy AS-1046-728

DELTA QUEEN

Ball Count Unit AS-827-561
Same as Bonus Unit, EXPRESSWAY,
except
Contact Plate (wired) W-1043-19
Ratchet & Shaft C-1050-800
Switch,
Make
Zero,
Make
Transfer ASW-U3-2
Wiper Assv AS-1046-68

ON NEXT PAGE

STEPPING UNITS, SINGLE STEP RESET

ROGO

Bonus Unit	
page 104, except	
Contact Plate (wired)	W-1072-38
Ratchet & Shaft	C-1050-2002
Switch,	
End of Stroke	ASW-U20
Limit	ASW-U1-11
Zero,	
Break	ASW-U2-19
Build-up (no blade) ,	ASW-U0
Wiper Assy	AS-1046-753

BON VOYAGE

Ball Count Unit Same as in DELTA QUEEN, page 104

BOOMERANG

FLICKER

Bonus Unit AS-827-578	
Same as Bonus Unit, EXPRESSWAY,	
page 104, except	
Contact Plate (wired) W-1072-40	
Ratchet & Shaft C-1050-1547	
Switch	
Same as in ROGO, above	
Wiper Assy AS-1046-739	

AIR ACES

Bonus Unit AS-827-583
Same as Bonus Unit, EXPRESSWAY,
page 104, except
Contact Plate (wired) W-1072-41
Ratchet & Shaft C-1050-2000
Switch,
End of Stroke ASW-U20
Zero,
Break ASW-U2-19
Build-up (no blade) ASW-U0

KNOCKOUT

Bonus Unit AS-827-593
Same as Bonus Unit, EXPRESSWAY,
page 104, except
Contact Plate (wired) W-1072-44
Ratchet & Shaft C-1050-1549
Switch,
End of stroke ASW-U20
Limit (Make),
With Lifter ASW-U1-10
Without Lifter ASW-U1-11
Zero,
Break ASW-U2-19
Build-up (no blade) ASW-U0
Wiper Assy AS-1046-78

WIZARD

Bonus Unit	
Same as Bonus Unit, EXPRESSWAY,	
Page 104, except	
Contact Plate (wired) W-1072-45	
Ratchet & Shaft C-1050-1903	
Switch,	
Same as in KNOCKOUT, column 1	
Wiper Assy AS-1046-784	

HI-DEAL Ball Count Unit

Same as in DELTA QUEEN,	
page 104	
Bonus Unit	AS-827-612
Same as Bonus Unit, EXPRES	SWAY,
page 104, except	
Contact Plate (wired)	W-1072-49
Ratchet & Shaft	C-1050-1549
Switch,	
End of stroke	ASW-U1-14
Limit (Make),	
With Lifter	ASW-U1-10
Without Lifter	ASW-U1-11
Zero,	
Break	ASW-U2-19
Transfer	ASW-U3-2
Wiper Assy	AS-1 04 6-799

BOW AND ARROW

Bonus Unit	AS-827-610
Same as Bonus Unit , EXPRES	SWAY,
page 104, except	
Contact Plate (wired)	W-1072-47
Ratchet	C-1059-1046
Switch,	
Limit (Make),	
With 1/4 in, Lifter	ASW-U1-10
With 5/16 in, Lifter ,	ASW-U1-4
Without Lifter	ASW-U1-11
Zero,	
Break	ASW-U2-19
Transfer	
Wiper Assy	

FLIP FLOP

Bonus Unit	
page 104, except	J.,,,,
Contact Plate (wired)	W-1072-46
Ratchet & Shaft	
Switch,	
End of Stroke	ASW-U20
Limit,	
Make	ASW-U1-4
Transfer	ASW-U3-4
Zero,	
Break	ASW-U2-19
Build-up (no blade)	ASW-U0
Wiper Assy	AS-1046-790

HOKUS POKUS

Bonus Unit	AS-827-615
Same as Bonus Unit, EXPRES	SWAY,
page 104, except	
Contact Plate (wired)	W-1072-50
Ratchet & Shaft	C-1050-1500
Switch, Zero,	
Break	ASW-U2-19
Transfer	ASW-U3-2
Wiper Assy	AS.1046-800

OLD CHICAGO

Bonus Unit	AS-827-621	
Same as Bonus Unit, EXPRESSWAY,		
page 104, except		
Contact Plate (wired)	W-1072-47	
Ratchet & Shaft	C-1050-1044	
Switch,		
Limit,		
Make	ASW-U1-4	
Transfer	ASW-U3-4	
Zero,		
Break	ASW-U2-19	
Transfer	ASW-U3-2	
Wiper Assv	AS-1046-794	

CAPT. FANTASTIC

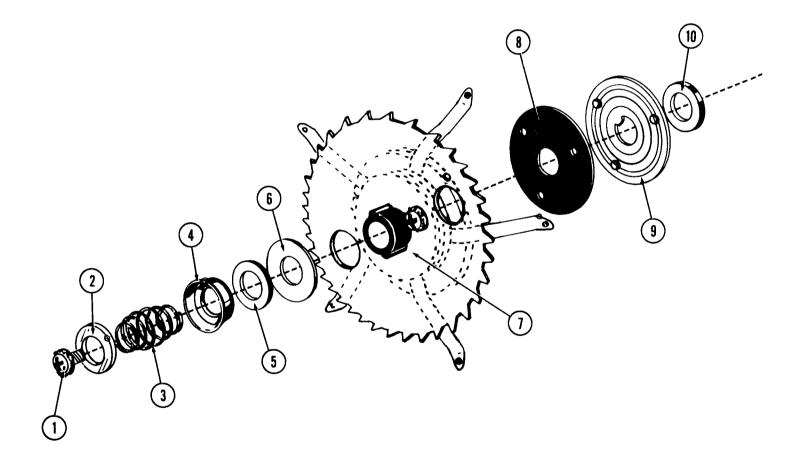
Bonus Unit	AS-827-628	
Same as Bonus Unit, EXPRESSWAY,		
page 104, except		
Coil, Reset	CD-29-1600	
Contact Plate (wired)	W-1072-50	
Ratchet & Shaft	C-1050-1500	
Switch,		
Make	ASW-U1-14	
Zero,		
Break	ASW-U2-19	
Transfer	ASW-U3-2	
Wiper Assy	AS-1046-800	

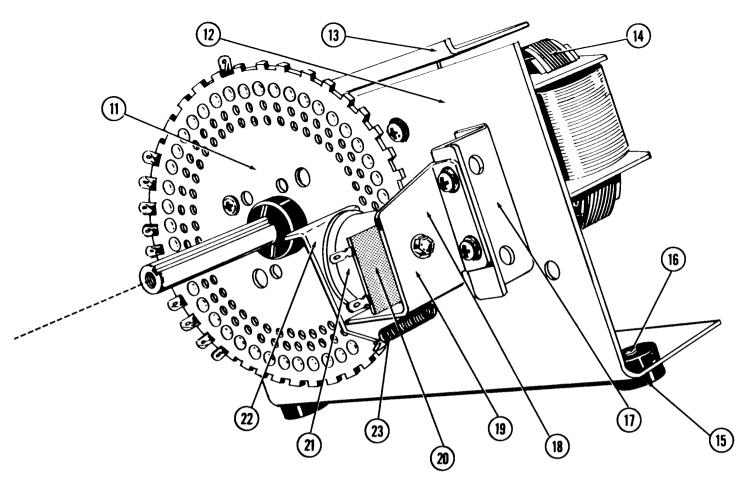
FLASHER UNITS

Assys. listed at right are identical, except for differences noted in listing on page 108

_	
①	Lockscrew LS-1032-6-511
2	Washer, Steel
3	Spring, Compression SP-230
④	Cup Washer
(5)	Washer, Nylon
6	Washer, Bakelite P-801-167
⑦	Wiper Assy AS-1046-642
8	Washer, Leather
9	Key Washer
<u>10</u>)	Same as item 5

SKYROCKET
Skyrocket Unit AS-1889-5
FOUR MILLION B.C.
Volcano Unit AS-1889-6
FIREBALL
Odin Bonus Unit AS-1889-6
SPACE TIME
Flasher Target Unit AS-1889-6
TIME ZONE
Flasher Target Unit AS-1889-6
BOW AND ARROW
Flash Motor Unit AS-1889-9





	RESISTOR (not shown)
	IN AS-1889-5 NOT USED
	IN AS-1889-6 NOT USED
	IN-AS-1889-9 E-115-147
(11)	Contact Plate (wired)
$\overline{}$	IN AS-1889-5 W-1072-18
	IN AS-1889-6 W-1072-19
	IN AS-1889-9 W-1072-48
12	Mounting Bracket Assy A-3465
(13)	Motor Shield
\bigcirc	IN AS-1889-5 NOT USED
	IN AS-1889-6 P-7681-1
	IN AS-1889-9 NOT USED
(14)	Motor
\circ	IN AS-1889-5 E-119-410
	IN AS-1889-6 E-119-410
	IN AS-1889-9 E-119-463
15	Grommet (3 used) R-111-7
16	Shoulder Bushing (3 used) S-156-486
17)	Magnet Frame Support P-7637-3

18	Latch Magnet AssyAS-2517-3
19	Magnet Frame Assy
(20)	Insulator
21	Coil
(22)	Armature Latch
23	Spring, Extension
_	FASTENERS
	Order screws, washers by name or description

with reference to

- (a) Name of game,
- (b) Assy. No.,
- (c) Part which fastener secures

SPINNER UNIT RACE UNIT

SPINNER GATE ASSY. See Playfield Charts

CHAMP SKY KINGS

Spinner Unit AS-1900-157 Same as Score Counter Unit, page 111, excepting **FASTENERS** Order by name or description, specifying AS-1900-157 and part fastener screws Hair Pin (1 used) M-254 Retaining Ring........... NOT USED Spring, Torsion..... NOT USED ONLY SWITCH USED IS Switch ASW-M-100-2

BON VOYAGE

BOOMERANG

FLICKER

BOW AND ARROW

Spinner Unit AS-1900-157
Same as Spinner Unit, CHAMP

OLD CHICAGO

RACE LAP COUNTERS See page 112

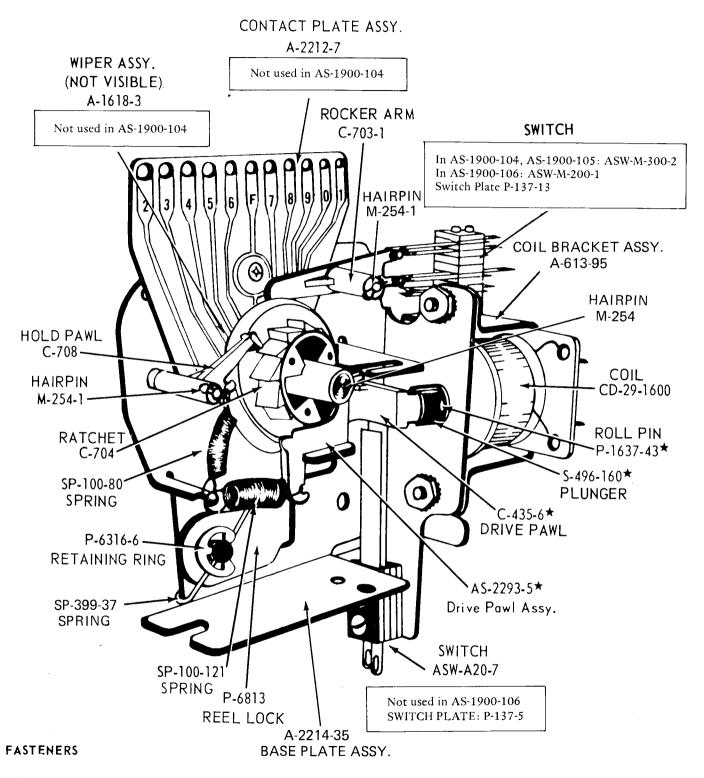
TWIN WIN

Car Race Unit YELLOW CARAS-1900-158 Same as Score Counter Unit, page 111
excepting
FASTENERS
Order by name or description,
specifying AS-1900-158
and part fastener secures
Hair Pin
(1 used) M-254
(2 used)
Stop Plate
ONLY SWITCHES USED ARE
Switch,
Upper ASW-M300-2
Lower ASW-A20-7
Switch Plate
With ASW-A20-7 P-137-5
With ASW-M-300-2 P-137-13
GREEN CAR
Same as YELLOW CAR

COUNTING COMPONENTS

Car-Race Laps Counter		112
Replay Counters	113-	115
Score Counters	111-	112
TOTAL PLAY COUNTER ("METER"): E-130-10		

SNAP-OUT SCORE COUNTER UNITS SEE NOTE A, B



Order fasteners (nuts, screws, washers, etc.) by name or description with reference to (a) name of part which fastener secures, (b) Score Counter, (c) name of game.

★Starred components of AS-2293-5 May be purchased separately.

SCORE COUNTER NOTES

NOTE A

Score Counter Units are illustrated, page 165, without Number Wheel. However, Number Wheel listed below is included in each complete Score Counter Unit.

Black numerals on white,

NOTE B

5TH DIGIT COUNTER

Dummy Wheel P-7331

SKYROCKET through*

SPACE TIME

 00-90
 AS-1900-105

 100-900
 AS-1900-104

 1000-9000
 AS-1900-105

 10000-90000
 AS-1900-106

 As illustrated page 111

MONTE CARLO and ODDS & EVENS

TIME ZONE and*

NIP-IT

Same as in SKYROCKET, above

HI-LO ACEtthrough*

Same as in MONTE CARLO, above

TWIN WIN

Same as in SKYROCKET, above

SKY KINGS through* FLICKER

Same as in MONTE CARLO, above

AIR ACES

Same as in SKYROCKET, above

KNOCKOUT and WIZARD

Same as in MONTE CARLO, above

HI-DEAL

BOW AND ARROW through* HOKUS POKUS

Same as in MONTE CARLO, above

NOTE B

(CONTINUED FROM COLUMN 1)

OLD CHICAGO and CAPT. FANTASTIC

CAR-RACE LAPS COUNTER

YELLOW PLAYER

First Digit. AS-1900-105 Second Digit AS-1900-106 As illustrated, page 111

GREEN PLAYER

Same as YELLOW PLAYER

*See chronological list of games, pages 1, 2.

REPLAY COUNTER

drops into position described above, Step-Up Arm should override approximately 1/64 in, before being stopped by

Step-up Arm Stop ("ear" formed in Base Plate). Bend Stop one way or another to reduce or increase override to approximately 1/64 in. Reset Pawl should then properly

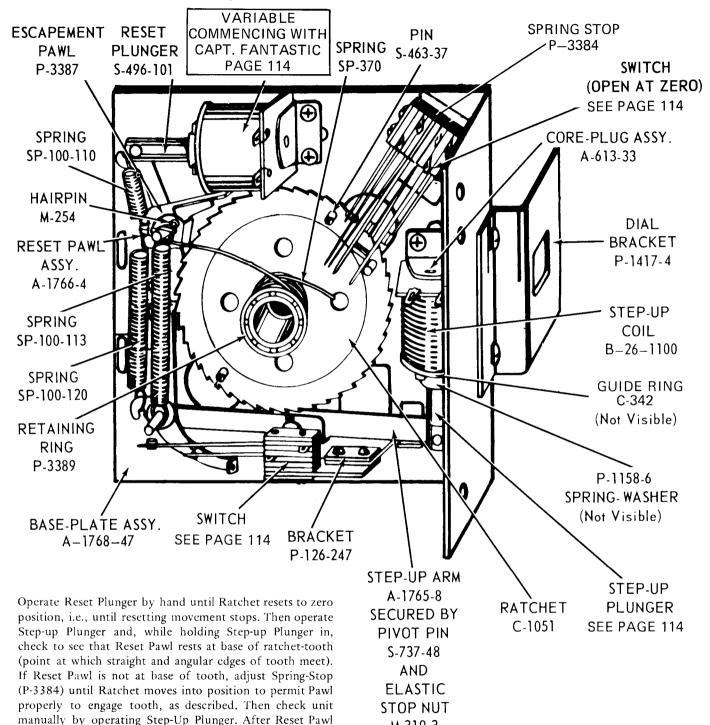
drop into base of tooth, without binding, when Reset

Plunger is lightly operated (without pushing Plunger all the

way in).

SEE NOTES A, B

RESET COIL C-28-1100



SCREWS

M-319-3

Order screws by name or description with reference to (a) name of game, (b) Replay Counter, (c) part screw secures.

REPLAY COUNTER NOTES

NOTE A

Replay Counter Assy, is illustrated without Number Wheel. Complete Replay Counter includes Number Wheel & Hub Assv. AS-1565. illustrated page 115.

NOTE B

CKVDOCKET through*

SKYROCKET through*
MONTE CARLO AS-797-183
As illustrated, page 113, with
Plunger, Step-up S-496-100 Switch,
Limit (Break) ASW-U2-5
Step-up Arm (Make) ASW-U1-14 Zero,
Break ASW-U2
Spacer (no blade) ASW-U0
Switch Mounting Plate P-126-247
Switch Plate,
Flat P-126-154
Spring P-137-5
ODDS & EVENS
Same as in SKYROCKET, above,
except
Switch, Step-up Arm (Make) ASW-U1-9
Zero,
Break ASW-U2-12
Break-Break ASW-U22
TIME ZONE, NIP-IT
Same as in SKYROCKET, above
HI-LO ACE
CIRCUS, BIG SHOW
Same as in SKYROCKET, above
CHAMP AS-707-282 Same as in SKYROCKET, above,
except
Switch, Step-up Arm
(Make-Break) ASW-U-12
TWIN WIN
Same as in SKYROCKET, above,
except
Switch,
End of Stroke (Break) ASW-U2-12
Step-up Arm (Make) ASW-U1-9
SKY KINGS AS-797-295
Same as in SKYROCKET, above,
except only Switches used are
Switch,
Break ASW-U2-5
Break-Break ASW-U22

Make-Break ASW-U12

REPLAY BUTTON

Button Assy	A-1729-17
Button Guide	P-2768-26
Retaining Ring	P-2891-7
Switch	
SKYROCKET through*	
MARINER	ASW-A10-4
FIREBALL, later games*	ASW-A10-19
Switch Plate,	
Flat	P-126-155
Spring	. P-137-5
Switch Protector Bracket	
SKYROCKET through*	
MARINER	P-6366-1
FIREBALL, later games*	P-7716
Spacer	
SKYROCKET through*	
MARINER	
FIREBALL, later games*	S-231-791
Washer	
SKYROCKET through*	
MARINER	
FIREBALL, later games*	NOT USED

NOTE B

(CONTINUED FROM COLUMN 1)

Same as in SKYROCKET, column 1

DELTA QUEEN through* BON VOYAGE

Same as in HI-LO ACE, column 1

BOOMERANG through* AIR ACES

Same as in SKY KINGS, column 1

KNOCKOUT, WIZARD

Same as in HI-LO ACE, column 1

HI-DEAL through* **HOKUS POKUS***

..... AS-797-353 Same as in SKYROCKET, column 1,

Plunger Assy., Step-up AS-1366-4 Washer.

Large (10 used) P-801-172 Only switches used are

Switch,

Break-Break ASW-U22

NOTE B

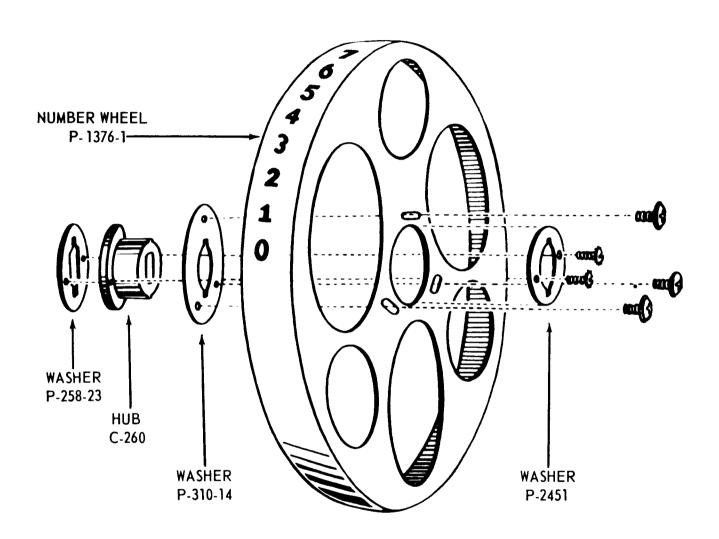
(CONTINUED FROM COLUMN 2)

OLD CHICAGO.... AS-797-384 Same as in SKYROCKET, column 1, except Plunger Assy., Step-up AS-1366-4 Same as in HI-DEAL, column 2 Spring, Extension SP-100-120 (SP-200-113 NOT USED) Switch Same as in HI-DEAL, column 2 **CAPT. FANTASTIC** AS-797-383 Same as in SKYROCKET, column 1, except

Coil, Reset CD-29-1500 Plunger Assy., Step-up AS-1366-4 Same as in HI-DEAL, column 2 Switch Same as in HI-DEAL, column 2

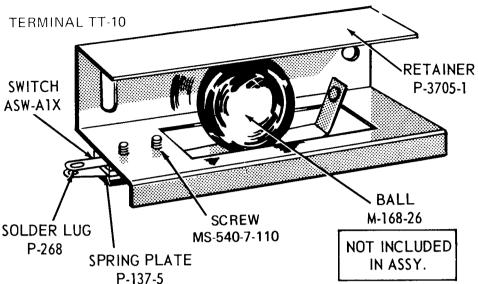
^{*}See Chronological list of games, pages 1, 2.

NUMBER-WHEEL & HUB ASSY. AS-1565



ANTI-TILT COMPONENTS

ANTI-TILT COMPONENTS Front Cabinet

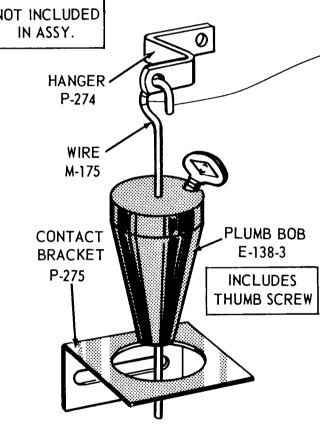


BALL TILT ASSYS.

SKYROCKET through* SEA RAY AS illustrated above	AS-1588-1
MARINER through* HOKUS POKUS	AS-1588-4
Same as AS-1588-1, above, except	
Ball (not included in Assy.)	M-168-50
Plate, Flat (Added)	P-126-154
Retainer (7-7/8 in. long)	P-7791
Switch	ASW-AO-5
Switch Screw (2)MSSR	-00540-1106
Terminal	P-8000-910
OLD CHICAGO, later games*	AS-1588-5
Same as AS-1588-4, above, except	
Terminal	NOT USED

SLAM SWITCH ASSY.

HI-DEAL, later games*	
Slam Switch & Bracket Assy	AS-982-1053
Bracket	P-126-408
Switch	ASW-A20-26
Switch Plate	P-137-5
Switch Screw (2)	MSSR-00540-1107



PLUMB BOB

SKYROCKET through* SEA RAY

As illustrated above

MARINER, later games*

ON NEXT PAGE

^{*}See chronological list of games, pages 1, 2.

ANTI-TILT COMPONENTS Front Door

SKYROCKET through* MARINER

Tilt Switch & Bracket Assy AS-983	2-762
Bracket	185
Insulator	77
Plate	154
Switch ASW-A	120
Switch Plate,	
Flat	473
Spring	
Switch Screw (2) MSSR-00540-11	

FIREBALL through* WIZARD

MOUNTED DIRECTLY ON DOOR Switch,

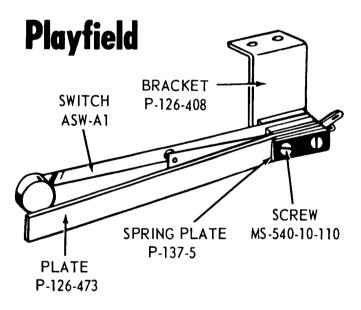
OWN town,	
Divider	A0-10
Tilt (Make)	A1-99
Switch Guard	-678
Switch Plate,	
Flat	-153
Spring	-5
Switch Screw (2) SFPR-00832-111	0

HI-DEAL, later games*

Tilt Switch & Bracket Assy	
Bracket	P-126-29
Plate	P-126-154
Switch	ASW-A20-26
Switch Plate, Spring	P-137-5
Curitoh Corour (2)	MSSR 00540-1107

Mounting Board

SKYROCKET through* EL TORO
Tilt Switch & Bracket Assy
Back-up Plate
Bracket
Insulator
Screw, Parker Kalon, Round Head,
Sheet Metal, Type Z (2) No. 4 x 7/8 in.
Switch ASW-A20
Switch Plate
LITTLE JOE, later games*
Tilt Switch & Bracket AssyAS-982-941
Bracket P-126-29
Switch ASW-A1-25
Outlands Disease



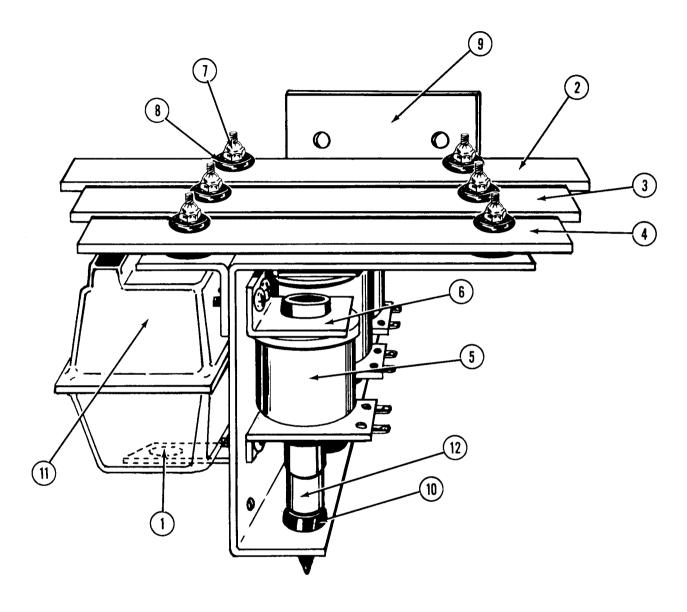
TILT-SWITCH & BRACKET ASSY. AS-982-460

^{*}See chronological list of games, pages 1, 2.

SOUND COMPONENTS

Bell: see page 93	
Chime Assy	122
Gong Assys	
Horn Assy	
Knocker Assy.	123
Sounder Assys	123

SOUND COMPONENTS CHIME ASSY. AS-2564

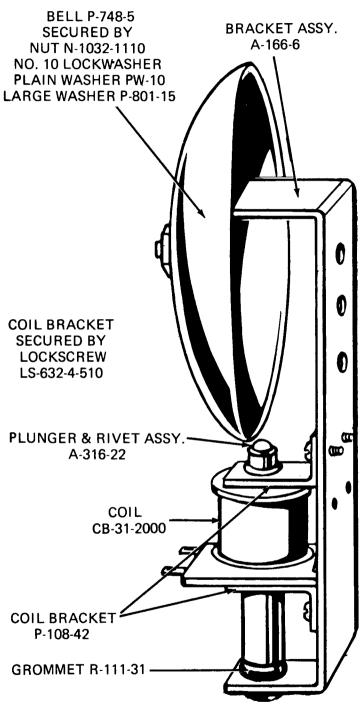


1	Canoe Clip (2 used) Chime Bar.	M-1538
2	Large	P-7341
3	Medium	P-7340
4	Small	P-7339
(5)	Coil (3 used)	CC-31-2000
6	Coil Bracket (6 used) EACH BRACKET SECURED MOUNTING BRACKET BY PARKER KALON, SWAGE 1	TO 2 SCREW,

319-6
11-39
293
31-14
81
50-6

SOUND COMPONENTS GONG ASSYS.

GONG ASSY. AS-385-8



HORN ASSY.

HORN ASSY. AS-2854-1	
Bracket	. P-126-726
Connector, Male	. E-140-2
Horn, 6V., A.C	
Screw I SPR-832	

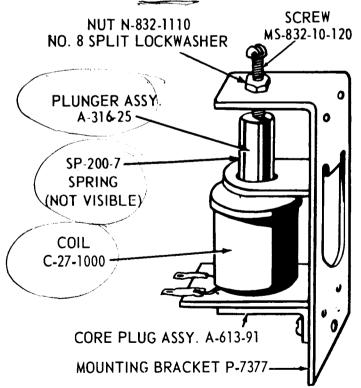
KNOCKER ASSY.

KNOCKER ASSY, AS-2404-7

Similar to Kickback Assy.	÷
page 183 with	
Coil	A-27-1300
Coil Bracket	P-108-53
SECURED TO KICKER FRAME	
BY 2 SCREW	SFPR-00832-1104
Kicker Frame	P-7378-1
Plug Bumper	R-231-11
Plunger & Striker Assy	

SOUNDER ASSY.

SOUNDER ASSY. AS-731-9



WHEN ORDERING PART, SPECIFY PART NO. AND NAME OF GAME

PLAYFIELD PANEL CHARTS

Miscellaneous Playfield Components are shown on Playfield Charts in the following pages.

As new games are introduced, additional Charts will be supplied by means of Supplements.

Playfield components are detailed in Playfield section, commencing on page 156.

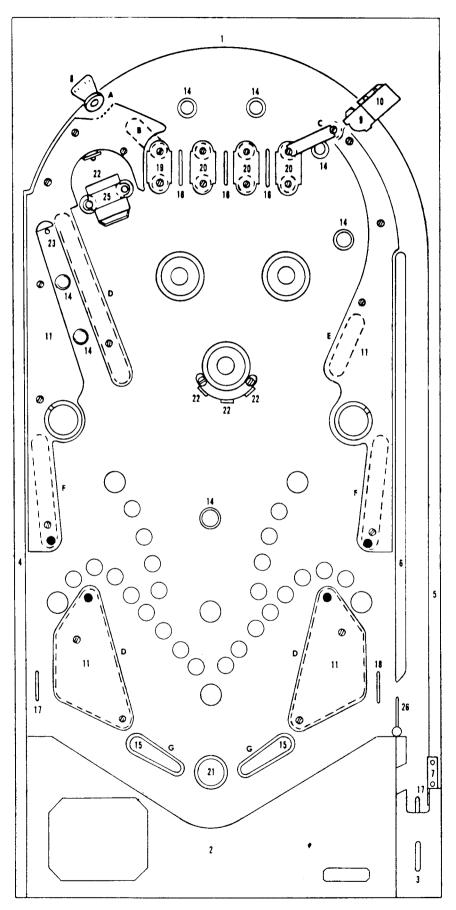
IMPORTANT

Note that in addition to showing Playfield components, most Charts also serve as a convenient index to important internal parts. For example, the following is quoted from SPACE TIME Chart, page 132.

15 Bumper Cap C-719-16
Details of Bumper Assys.,
page 167

*See chronological list of games, page 6.

SKYROCKET Playfield Chart



RUBBER PARTS

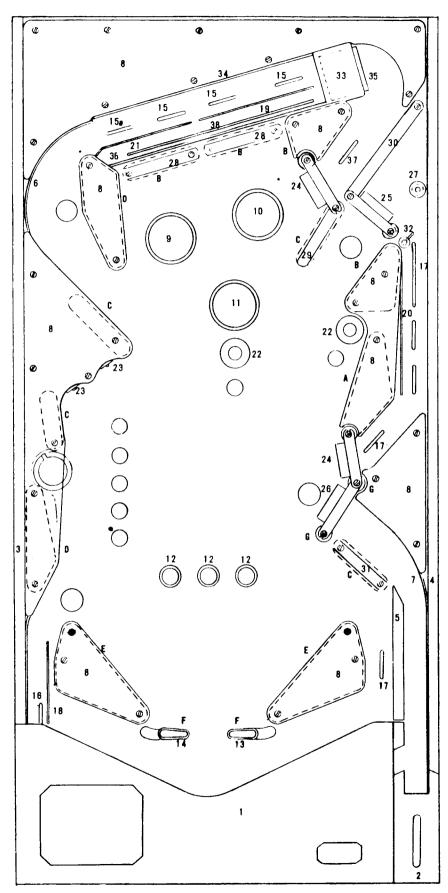
Dimensions are inside diameters. Numbers in parentheses indicate quantity used, if in excess of one.

of one.	
A R-115-4 (Rebound)	
B R-521-2, 1½ in.	
C R-243, 5/16 in. (11)	
D R-521-6, 3½ in. (3)	
E R-521-3, 2 in. F R-521-4, 2½ in. (2)	
G R-406-3 (Flipper) (2)	
• • •	
OTHER PARTS	
1 Top Arch	
2 Bottom Arch	P-5871-38
3 Shooter Gauge 4 Side Rail Left	
4 Side Rail, Left	
6 Inner Rail	
7 Protective Angle	P-7839
8 Ball Rebound	AS-493-3
Bracket	P-318-3
	S-231-99
Bushing	
Nut	
Rubber Ring	
Screw, Hexagon Head	
Washer,	
9 Ball Gate	A-1475-1
11 Light Shields	
12 Bumper Cap, Red	C-719-12
13 Bumper Cap, Blue	C-719-16
Thumper Bumper As	
14 Rollover Button	
PARTS RELATED TO ROL	LOVER BUTTON
Bushing	S-1559-1
Push on Fastener	M-298-9
Switch,	
Break	ASW-A2-4
Make	ASW-A1-4
With Break Switch	P. 126.570
With Make Switch	P-126-562
Washer	
15 Flipper, White	. C-611-5
Flipper Assy., page 17	
16 Rollover Wire	. M-1336-10
17 Rollover Wire	. M-1336-3
18 Rollover Wire	. M-1336-2
ROLLOVER BRACKETS, P	age 191
19 Plastic Guide, Red	. C-694-1
20 Plastic Guide, Red	. C-693-1
21 Bumper	. C-810
Post Assy., page 185	
22 Target Assy., Red	AS-982-732
Bracket	
Plate	P-126-155
Switch Plate	P-137-5
Switch Screw (2)	MS-540-10-110
Target Switch Assy	A-3359
23 Target Assy., Red	AS-982-752
Same as item 22, except	
Switch Screw (2)	MS-540-11-110
Target Switch Assy	A-3359-4
24 Ball Gate & Wire	AS-2250-12
Bracket	P-5867-2
Wire	M-1272-11
25 Ball Gate & Wire	AS-2250-26
Bracket	P-600
Spring	SP-463-1
Wire	M-1272-1
26 Ball Gate Wire	. M-1335-1
C-4- 4 100	

Gate Assy., page 196

MOVEABLE POSTS

FOUR MILLION B.C. Playfield Chart



Dimensions are inside diameters. Numbers in parentheses indicate quantity used, if in excess

Α	R-521-5, 3 in.
В	R-521-3, 2 in. (4)
С	R-521-2, 11/2 in. (4

R-521-2, 11/2 in. (4) R-521-4, 2½ in. (2)

Ε R-521-6, 3½ in. (2) R-521-1, 1 in. (4)

G R-243, 5/16 in. (3)

OTHER PARTS

.	ILLI AIIIO	
1	Bottom Arch	P-5871-38
2	Shooter Gauge	P-6359-10
3	Side Rail, left	CA-1208-11
4	Side Rail, right	CA-1208-12
5	Inner Rait	CA-1208-10
6	Guide Rail , , , ,	A-2900-27
7	Guide Rail	A-2900-26
8	Light Shields (set)	A-2890-74
9	Bumper Cap, blue	C-719-16
10	Bumper Cap, green	C-719-13
11	Bumper Cap, red	C-719-12
12	Rollover Button	C-387-5

PARTS RELATED TO ROLLOVER

See item 14, page 125

13 Flipper Shaft, right AS-2214-6 14 Flipper Shaft, left AS-2214-7 FLIPPER DETAILS, page 175

15 Rollover Wire M-1336-15 16 Rollover Wire M-1336-16 17 Rollover Wire M-1336-2

BRACKETS FOR ABOVE:

See page 191 SWITCHES FOR ABOVE:

See pages 25, 26

18	Ball Guide Wire	M-121-29
19	Ball Guide Wire	M-121-33
20	Ball Guide Wire	M-121-34
21	Ball Guide Wire	M-121-35
22	Mushroom Bumper	AS-2291
	Cap, yellow	C-616-3
	Eyelet	M-122-13

Retaining Ring P-2891-4 Rubber Ring R-392 Spring SP-200-162 23 Target Assy., red AS-982-723

As detailed, item 22, page 125

24 Ball Gate & Wire AS-2250-27 Wire M-1272-25

25 Ball Gate & Wire AS-2250-25 Bracket P-5867-2 Wire M-1272-6

26 Ball Gate & Wire AS-2250-5 Bracket P-5867-2

Actuating* M-1272 Swinging M-1272-1

A-2898-31 28 Chrome Plate **29** Chrome Plate P-5899-28

30 Chrome Plate 31 Chrome Plate P-5899-11 32 Ball Separator A-3111-1

ACTUATING MECHANISM, 195

33 Ramp Hood P-6629-62 34 Ramp Support, rear . . . P-7715 35 Ramp Channel P-6629-61 36 Ramp Support, front . . . A-3523 M-1336-10

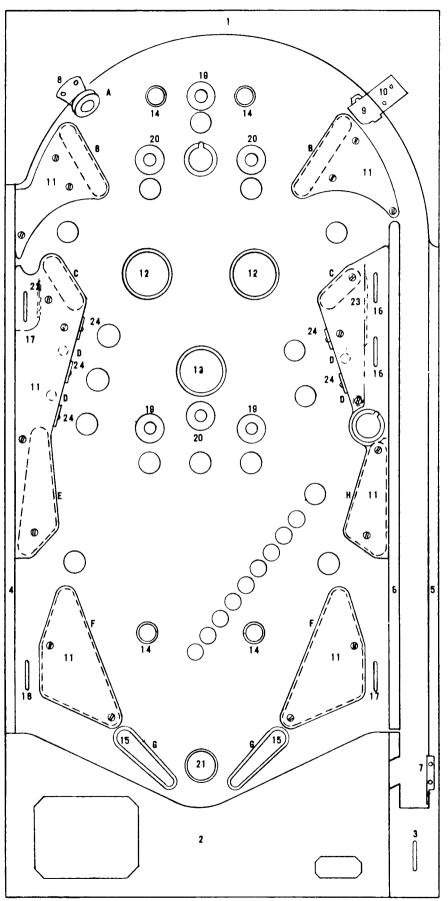
37 Rollover Wire...... ALSO SEE PARTS LISTED

UNDER ITEM 17 ABOVE 38 Ball Guide Wire M-121-36*

MOVEABLE POSTS

*Not included in Assy.

EXPRESSWAY Playfield Chart



RUBBER PARTS

Dimensions are inside diameters. Numbers in parentheses indicate quantity used, if in excess

R-115-4, Rebound R-521-3, 2 in. (2) R-521-1, 1 in. (2) R-243, 5/16 in, (4) R-521-5, 3 in. F R-521-6, 3½ in. (2) G R-406-3, Flipper (2) H R-521-4, 2½ in.

OTHER PARTS			
1	Top Arch	P-5839-59	
2	Bottom Arch	P-5871-38	
3	Shooter Gauge	P-6359-10	
4	Side Rail, left	CA-1208-13	
5	Side Rail, right	CA-1208-1	
6	Inner Rail	CA-1208-14	
7	Protective Angle	P-7639	
8	Ball Rebound	AS-493-3	
	Detailed, item 8, page 1	25	
9	Ball Gate	A-1475-1	
10	Ball Gate Cover	P-2996-5	
11	Light Shield (set)	A-2890-71	
12	Bumper Cap, green	C-719-13	
13	Bumper Cap, yellow	C-719-17	
14	Rollover Button	C-387-5	
PARTS RELATED TO ROLLOVER BUTTON			
	Bushing	S-1559-1	
	-		

Push-on Fastener. . . . M-298-9 Switch..... ASW-A1-4

Switch Stop Bracket . P-126-562 Washer 15 Flipper, white

FLIPPER UNIT: Page 175 16 Rollover Wire..... M-1336-10 17 Rollover Wire..... M-1336-2 18 Rollover Wire..... M-1336-3

BRACKETS FOR 16, 17, 18: See page 191

SWITCHES FOR 16, 17, 18: See pages 25, 26

19 Mushroom Bumper, . . . AS-2291

Detailed, item 22, page 126

20 Mushroom Bumper, AS-2291-5 orange

Same as AS-2291, above, excepting Cap, orange C-616-7

21 Bumper (Play-More Post) C-810

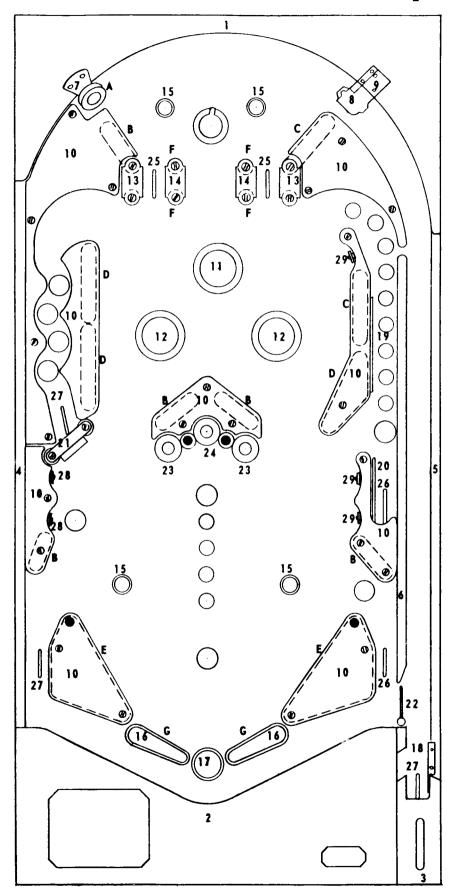
PLAY-MORE POST: page 185

22 Ball Guide Wire M-121-30 23 Ball Guide Wire M-121-33

24 Target Assy. AS-982-723

Detailed, item 22, page 125

SEA RAY and MARINER Playfield Chart



RUBBER PARTS

Dimensions are inside diameters. Numbers in parentheses indicate quantity used, if in excess of one.

1 Top Arch P-5839-61

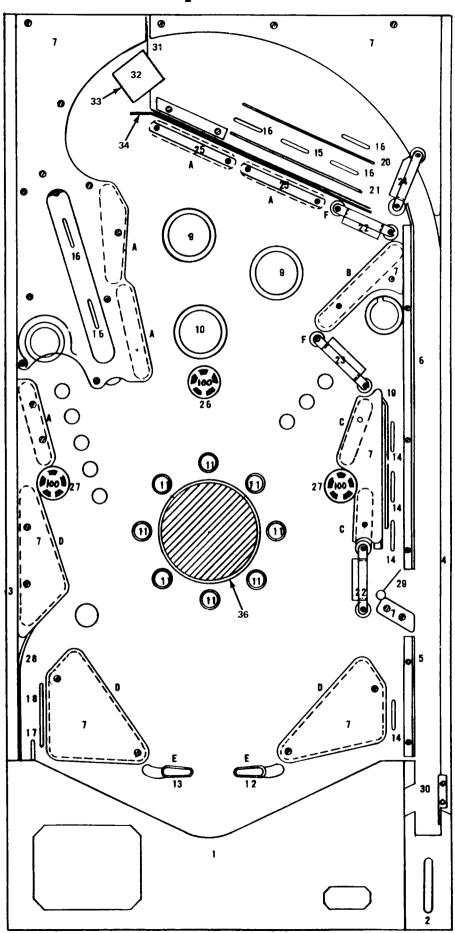
- A R-115-4 Rebound
- B R-521-1, 1 In. (5)
- C R-521-2, 11/2 in. (2)
- D R-521-3, 2 in. (3)
- E R-521-6, 3½ in. (2)
- F R-243, 5/16 in. (15)
- G R-406-3, Yellow (2)

OTHER PARTS

1 Top Arch	P-5839-61
2 Bottom Arch	P-5871-38
3 Shooter Gauge	P-6359-10
4 Side Rail, Left	CA-1208-2
5 Side Rail, Right	CA-1208-1
6 Inner Rail	CA-1208-9
7 Rebound Assy	AS-493-3
As detailed, item 8, pag	e 125
8 Ball Gate	A-1475-1
9 Ball Gate Cover	P-2996-5
10 Light Shields (set)	A-2890-76
11 Bumper Cap, Red	C-719-12
12 Bumper Cap, Blue	C-719-16
BUMPER DETAIL: PAGE	
13 Guide Rail	
14 Guide Rail	
15 Rollover Button	C-387-5
PARTS RELATED TO RO	
Bushing	S-1559-1
Push-on Fastener	M-298-9
Switch	ASW-A1-4
Switch Stop Bracket .	P-126-562
Washer	
16 Flipper White	
FLIPPER DETAIL: PAGE	175
17 Bumper	
POST DETAIL: PAGE 184	
18 Protective Angle	
19 Ball Guide Wire 20 Ball Guide Wire	M 121 10
21 Gate Assy	
Bracket	
Wire	M.1272.0
22 Gate Wire	M.1335.1
GATE DETAIL: PAGE	
23 Mushroom Bumper	
Cap, Green	
	M-122-13
Post	
Retaining Ring	P.2891-4
Rubber Ring	
Spring, Compression .	
24 Mushroom Bumper	
As detailed, item 22, pa	
25 Rollover Wire	
26 Rollover Wire	
27 Rollover Wire	M-1336-3
BRACKETS FOR ABOVE	: PAGE 191
SWITCHES FOR ABOVE:	PAGES 25, 26
28 Target Assy	
Bracket	
Plate	P-126-155
Plate	P-137-5
Switch Screw (2) MS	
Target Switch Assy	
29 Target Assy	
As detailed, item 22, pa	
, , , , , , , , , , , , , , , , , , , ,	-320

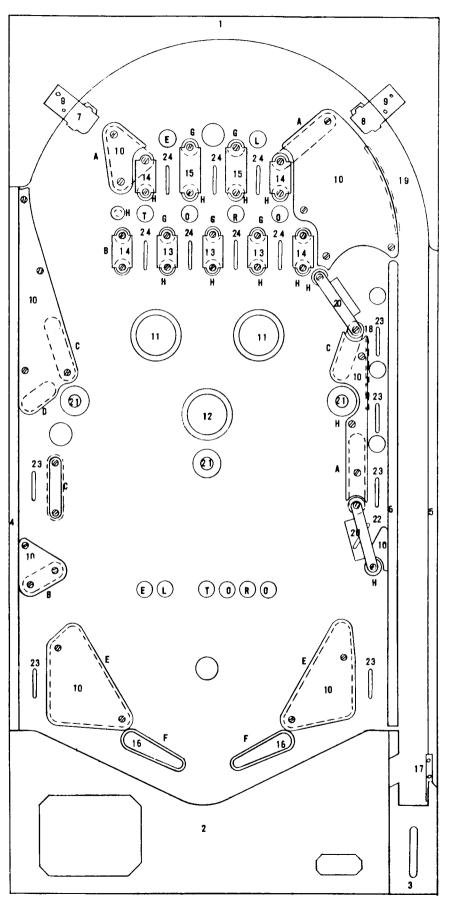
• INDICATES MOVEABLE POST FOR SCORING ADJUSTMENT

FIREBALL Playfield Chart



 .		
	BBER PARTS	
		tare Numbers
	nensions are inside diame	
	entheses indicate quantity	usea, it in exce
	one.	
	R-521-3, 2 in. (5)	
В	R-521-4, 2½ in.	
С	R-521-2, 1½ in. (2)	
D	R-521-5, 3 in. (3)	
	R-521-1, 1 in. (4)	
	R-243, 5/16 in. (6)	
	HER PARTS	
	Bottom Arch	P-5831-38
ż	Shooter Gauge	P-6359-10
2	Cid- D-il l-fr	
3	Side Rail, left	CA-1208-16
4	Side Rail, right	CA-1208-17
5	Guide Rail	P-6495-72
	Guide Rail	P-6495-71
7	Light Shields & Bushing,	
	Screened (set)	A-2890-81
8	Light Shields & Bushing,	
	Clear (set)	A-2890-82
9		C-719-17
10	Bumper Cap, blue	C-719-16
11		C-387-5
РА	RTS RELATED TO ROLL	OVER
	BUTTON	
	Bushing	S-1559-1
	Push-on Fastener	M-298-9
	Switch,	
	Break (2 used)	ASW-A2-4
	Make (6 used)	ASW-A1-4
	Switch Stop Bracket	7,011,711,4
		P-126-570
		P-126-562
	Washer	P-801-125
ız		AS-2214-6
13	Flipper & Shaft, left	AS-2214-7
it€	ems 12, 13 DETAILED ON	PAGE 175
14	Rollover Wire	M-1336-2
15	Rollover Wire	M-1336-9
16	Rollover Wire	M-1336-10
	Rollover Wire	M-1336-13
	ACKETS FOR ITEMS 14,	
	See page 191	13, 10, 17.
5VV		- 40 43
	TITCHES FOR ITEMS 14, 1	5, 16, 17:
	See pages 25, 26	
18	See pages 25, 26 Ball Guide Wire	M-121-18
19	See pages 25, 26 Ball Guide Wire Ball Guide Wire	M-121-18 M-121-34
19	See pages 25, 26 Ball Guide Wire Ball Guide Wire	M-121-18 M-121-34
19 20 21	See pages 25, 26 Ball Guide Wire Ball Guide Wire Ball Guide Wire	M-121-18 M-121-34 M-121-37 M-121-38
19 20 21	See pages 25, 26 Ball Guide Wire Ball Guide Wire Ball Guide Wire	M-121-18 M-121-34 M-121-37 M-121-38
19 20 21	See pages 25, 26 Ball Guide Wire Ball Gate & Wire Assy	M-121-18 M-121-34 M-121-37 M-121-38 AS-2250-12
19 20 21 22	See pages 25, 26 Ball Guide Wire Ball Guide Wire Ball Guide Wire Ball Guide Wire Ball Guide Wire Assy. Detailed, Item 24, page	M-121-18 M-121-34 M-121-37 M-121-38 AS-2250-12
19 20 21 22	See pages 25, 26 Ball Guide Wire Ball Guide Wire Ball Guide Wire Ball Guide Wire Ball Gate & Wire Assy Detailed, Item 24, page Ball Gate & Wire Assy	M-121-18 M-121-34 M-121-37 M-121-38 AS-2250-12 125 AS-2250-24
19 20 21 22	See pages 25, 26 Ball Guide Wire Ball Gate & Wire Assy Detailed, Item 24, page Ball Gate & Wire Assy Bracket	M-121-18 M-121-34 M-121-37 M-121-38 AS-2250-12 125 AS-2250-24 P-5867-12
19 20 21 22	See pages 25, 26 Ball Guide Wire Ball Gate & Wire Assy Detailed, Item 24, page Ball Gate & Wire Assy	M-121-18 M-121-34 M-121-37 M-121-38 AS-2250-12 125 AS-2250-24
19 20 21 22 23	See pages 25, 26 Ball Guide Wire Detailed, Item 24, page Ball Gate & Wire Assy Bracket Wire	M-121-18 M-121-34 M-121-37 M-121-38 AS-2250-12 125 AS-2250-24 P-5867-12
19 20 21 22 23	See pages 25, 26 Ball Guide Wire Ball Guide Wire Ball Guide Wire Ball Guide Wire Ball Guide Wire Assy Detailed, Item 24, page Ball Gate & Wire Assy Bracket Wire Ball Gate & Wire Assy	M-121-18 M-121-34 M-121-37 M-121-38 AS-2250-12 125 AS-2250-24 P-5867-12 M-1272-17
19 20 21 22 23	See pages 25, 26 Ball Guide Wire Ball Gate & Wire Assy Detailed, Item 24, page Ball Gate & Wire Assy Bracket Wire Ball Gate & Wire Assy Bracket	M-121-18 M-121-34 M-121-37 M-121-38 AS-2250-12 125 AS-2250-24 P-5867-12 M-1272-17 AS-2250-29 P-5867-12
19 20 21 22 23 23	See pages 25, 26 Ball Guide Wire Ball Gate & Wire Assy Detailed, Item 24, page Ball Gate & Wire Assy Bracket Wire Ball Gate & Wire Assy Wire Ball Gate & Wire Assy Wire Wire Wire Wire	M-121-18 M-121-34 M-121-37 M-121-38 AS-2250-12 125 AS-2250-24 P-5867-12 M-1272-17 AS-2250-29 P-5867-12 M-1272-29
19 20 21 22 23 24 25	See pages 25, 26 Ball Guide Wire Ball Gate & Wire Assy Detailed, Item 24, page Ball Gate & Wire Assy Bracket Wire Ball Gate & Wire Assy Chrome Plate	M-121-18 M-121-34 M-121-37 M-121-38 AS-2250-12 125 AS-2250-24 P-5867-12 M-1272-17 AS-2250-29 P-5867-12 M-1272-29 P-5899-7
19 20 21 22 23 24 25	See pages 25, 26 Ball Guide Wire Ball Gate & Wire Assy Detailed, Item 24, page Ball Gate & Wire Assy Bracket Wire Ball Gate & Wire Assy Chrome Plate Mushroom Bumper	M-121-18 M-121-34 M-121-37 M-121-38 AS-2250-12 125 AS-2250-24 P-5867-12 M-1272-17 AS-2250-29 P-5867-12 M-1272-29 P-5899-7 AS-2291-10
19 20 21 22 23 24 25	See pages 25, 26 Ball Guide Wire Ball Gate & Wire Assy Detailed, Item 24, page Ball Gate & Wire Assy Bracket Wire Ball Gate & Wire Assy Chrome Plate Mushroom Bumper Cap, blue	M-121-18 M-121-34 M-121-37 M-121-38 AS-2250-12 125 AS-2250-24 P-5867-12 M-1272-17 AS-2250-29 P-5867-12 M-1272-29 P-5899-7 AS-2291-10 C-616-10
19 20 21 22 23 24 25	See pages 25, 26 Ball Guide Wire Ball Gate & Wire Assy Detailed, Item 24, page Ball Gate & Wire Assy Bracket Wire Ball Gate & Wire Assy Bracket Wire Chrome Plate Mushroom Bumper Cap, blue Eyelet	M-121-18 M-121-34 M-121-37 M-121-38 AS-2250-12 125 AS-2250-24 P-5867-12 M-1272-17 AS-2250-29 P-5867-12 M-1272-29 P-5899-7 AS-2291-10 C-616-10 M-122-13
19 20 21 22 23 24 25	See pages 25, 26 Ball Guide Wire Ball Gate & Wire Assy Detailed, Item 24, page Ball Gate & Wire Assy Bracket Wire Ball Gate & Wire Assy Bracket Wire Chrome Plate Mushroom Bumper Cap, blue Eyelet Post	M-121-18 M-121-34 M-121-37 M-121-38 AS-2250-12 125 AS-2250-24 P-5867-12 M-1272-17 AS-2250-29 P-5867-12 M-1272-29 P-5899-7 AS-2291-10 C-616-10 M-122-13 C-617-8
19 20 21 22 23 24 25	See pages 25, 26 Ball Guide Wire Assy Detailed, Item 24, page Ball Gate & Wire Assy Bracket Wire Ball Gate & Wire Assy Bracket Wire Chrome Plate Mushroom Bumper Cap, blue Eyelet Post Retaining Ring	M-121-18 M-121-34 M-121-37 M-121-38 AS-2250-12 125 AS-2250-24 P-5867-12 M-1272-17 AS-2250-29 P-5867-12 M-1272-29 P-5899-7 AS-2291-10 C-616-10 M-122-13 C-617-8 P-2891-4
19 20 21 22 23 24 25	See pages 25, 26 Ball Guide Wire Ball Gate & Wire Assy Detailed, Item 24, page Ball Gate & Wire Assy Bracket Wire Ball Gate & Wire Assy Bracket Wire Chrome Plate Mushroom Bumper Cap, blue Eyelet Post Retaining Ring Rubber Ring	M-121-18 M-121-34 M-121-37 M-121-38 AS-2250-12 125 AS-2250-24 P-5867-12 M-1272-17 AS-2250-29 P-5867-12 M-1272-29 P-5899-7 AS-2291-10 C-616-10 M-122-13 C-617-8 P-2891-4 R-392
19 20 21 22 23 24 25 26	See pages 25, 26 Ball Guide Wire Ball Gate & Wire Assy Detailed, Item 24, page Ball Gate & Wire Assy Bracket Wire Ball Gate & Wire Assy Bracket Wire Chrome Plate Mushroom Bumper Cap, blue Eyelet Post Retaining Ring Rubber Ring Spring	M-121-18 M-121-34 M-121-37 M-121-38 AS-2250-12 125 AS-2250-24 P-5867-12 M-1272-17 AS-2250-29 P-5867-12 M-1272-29 P-5899-7 AS-2291-10 C-616-10 M-122-13 C-617-8 P-2891-4 R-392 SP-200-162
19 20 21 22 23 24 25 26	See pages 25, 26 Ball Guide Wire Ball Gate & Wire Assy Detailed, Item 24, page Ball Gate & Wire Assy Bracket Wire Ball Gate & Wire Assy Bracket Wire Chrome Plate Mushroom Bumper Cap, blue Eyelet Post Retaining Ring Rubber Ring	M-121-18 M-121-34 M-121-37 M-121-38 AS-2250-12 125 AS-2250-24 P-5867-12 M-1272-17 AS-2250-29 P-5867-12 M-1272-29 P-5899-7 AS-2291-10 C-616-10 M-122-13 C-617-8 P-2891-4 R-392
19 20 21 22 23 24 25 26	See pages 25, 26 Ball Guide Wire Ball Gate & Wire Assy Detailed, Item 24, page Ball Gate & Wire Assy Bracket Wire Ball Gate & Wire Assy Bracket Wire Chrome Plate Mushroom Bumper Cap, blue Eyelet Post Retaining Ring Rubber Ring Spring	M-121-18 M-121-34 M-121-37 M-121-38 AS-2250-12 125 AS-2250-24 P-5867-12 M-1272-17 AS-2250-29 P-5867-12 M-1272-29 P-5899-7 AS-2291-10 C-616-10 M-122-13 C-617-8 P-2891-4 R-392 SP-200-162 AS-2291-11
19 20 21 22 23 24 25 26	See pages 25, 26 Ball Guide Wire Ball Gate & Wire Assy Detailed, Item 24, page Ball Gate & Wire Assy Bracket Wire Ball Gate & Wire Assy Bracket Wire Chrome Plate Mushroom Bumper Cap, blue Eyelet Post Retaining Ring Rubber Ring Spring Mushroom Bumper Same as item 26, above, ex Cap, yellow	M-121-18 M-121-34 M-121-37 M-121-38 AS-2250-12 125 AS-2250-24 P-5867-12 M-1272-17 AS-2250-29 P-5867-12 M-1272-29 P-5899-7 AS-2291-10 C-616-10 M-122-13 C-617-8 P-2891-4 R-392 SP-200-162 AS-2291-11
19 20 21 22 23 24 25 26	See pages 25, 26 Ball Guide Wire Ball Gate & Wire Assy Detailed, Item 24, page Ball Gate & Wire Assy Bracket Wire Ball Gate & Wire Assy Bracket Wire Chrome Plate Mushroom Bumper Cap, blue Eyelet Post Retaining Ring Rubber Ring Spring Mushroom Bumper Same as item 26, above, ex Cap, yellow	M-121-18 M-121-34 M-121-37 M-121-38 AS-2250-12 125 AS-2250-24 P-5867-12 M-1272-17 AS-2250-29 P-5867-12 M-1272-29 P-5899-7 AS-2291-10 C-616-10 M-122-13 C-617-8 P-2891-4 R-392 SP-200-162 AS-2291-11 cepting
19 20 21 22 23 24 25 26 27 28 29	See pages 25, 26 Ball Guide Wire Ball Gate & Wire Assy Detailed, Item 24, page Ball Gate & Wire Assy Bracket Wire Ball Gate & Wire Assy Bracket Wire Chrome Plate Mushroom Bumper Cap, blue Eyelet Post Retaining Ring Rubber Ring Spring Mushroom Bumper Same as item 26, above, ex Cap, yellow Guide Rail Gate Wire	M-121-18 M-121-34 M-121-37 M-121-38 AS-2250-12 125 AS-2250-24 P-5867-12 M-1272-17 AS-2250-29 P-5867-12 M-1272-29 P-5899-7 AS-2291-10 C-616-10 M-122-13 C-617-8 P-2891-4 R-392 SP-200-162 AS-2291-11 cepting C-616-17
19 20 21 22 23 24 25 26 27 28 29	See pages 25, 26 Ball Guide Wire Ball Gate & Wire Assy Detailed, Item 24, page Ball Gate & Wire Assy Bracket Wire Ball Gate & Wire Assy Bracket Wire Chrome Plate Mushroom Bumper Cap, blue Eyelet Post Retaining Ring Rubber Ring Spring Mushroom Bumper Same as item 26, above, ex Cap, yellow Guide Rail Gate Wire	M-121-18 M-121-34 M-121-37 M-121-38 AS-2250-12 125 AS-2250-24 P-5867-12 M-1272-17 AS-2250-29 P-5867-12 M-1272-29 P-5899-7 AS-2291-10 C-616-10 M-122-13 C-617-8 P-2891-4 R-392 SP-200-162 AS-2291-11 cepting C-616-17 P-6244-52
19 20 21 22 23 24 25 26 27 28 29 30	See pages 25, 26 Ball Guide Wire Ball Gate & Wire Assy Detailed, Item 24, page Ball Gate & Wire Assy Bracket Wire Ball Gate & Wire Assy Bracket Wire Chrome Plate Mushroom Bumper Cap, blue Eyelet Post Retaining Ring Rubber Ring Spring Mushroom Bumper Same as item 26, above, ex Cap, yellow Guide Rail Gate Wire Protective Wire	M-121-18 M-121-34 M-121-37 M-121-38 AS-2250-12 125 AS-2250-24 P-5867-12 M-1272-17 AS-2250-29 P-5867-12 M-1272-29 P-5899-7 AS-2291-10 C-616-10 M-122-13 C-617-8 P-2891-4 R-392 SP-200-162 AS-2291-11 cepting C-616-17 P-6244-52 M-1335-1 P-7639
19 20 21 22 23 24 25 26 27 28 29 30	See pages 25, 26 Ball Guide Wire Ball Gate & Wire Assy Detailed, Item 24, page Ball Gate & Wire Assy Bracket Wire Ball Gate & Wire Assy Bracket Wire Chrome Plate Mushroom Bumper Cap, blue Eyelet Post Retaining Ring Rubber Ring Spring Mushroom Bumper Same as item 26, above, ex Cap, yellow Guide Rail Gate Wire Protective Wire Stiffener Bracket	M-121-18 M-121-34 M-121-37 M-121-38 AS-2250-12 125 AS-2250-24 P-5867-12 M-1272-17 AS-2250-29 P-5867-12 M-1272-29 P-5899-7 AS-2291-10 C-616-10 M-122-13 C-617-8 P-2891-4 R-392 SP-200-162 AS-2291-11 cepting C-616-17 P-6244-52 M-1335-1 P-7639 P-1973-295
19 20 21 22 23 24 25 26 27 28 29 30 31	See pages 25, 26 Ball Guide Wire Ball Gate & Wire Assy Detailed, Item 24, page Ball Gate & Wire Assy Bracket Wire Ball Gate & Wire Assy Bracket Wire Chrome Plate Mushroom Bumper Cap, blue Eyelet Post Retaining Ring Rubber Ring Spring Mushroom Bumper Same as item 26, above, ex Cap, yellow Guide Rail Gate Wire Protective Wire Stiffener Bracket (NOT SHOWN IN CHART	M-121-18 M-121-34 M-121-37 M-121-38 AS-2250-12 125 AS-2250-24 P-5867-12 M-1272-17 AS-2250-29 P-5867-12 M-1272-29 P-5899-7 AS-2291-10 C-616-10 M-122-13 C-617-8 P-2891-4 R-392 SP-200-162 AS-2291-11 cepting C-616-17 P-6244-52 M-1335-1 P-7639 P-1973-295
19 20 21 22 23 24 25 26 27 28 29 30 31 32	See pages 25, 26 Ball Guide Wire Ball Gate & Wire Assy Detailed, Item 24, page Ball Gate & Wire Assy Bracket Wire Ball Gate & Wire Assy Bracket Wire Chrome Plate Mushroom Bumper Cap, blue Eyelet Post Retaining Ring Spring Mushroom Bumper Same as item 26, above, ex Cap, yellow Guide Rail Gate Wire Protective Wire Stiffener Bracket (NOT SHOWN IN CHART	M-121-18 M-121-34 M-121-37 M-121-37 M-121-38 AS-2250-12 125 AS-2250-24 P-5867-12 M-1272-17 AS-2250-29 P-5867-12 M-1272-29 P-5899-7 AS-2291-10 C-616-10 M-122-13 C-617-8 P-2891-4 R-392 SP-200-162 AS-2291-11 cepting C-616-17 P-6244-52 M-1335-1 P-7639 P-1973-295) P-7803
19 20 21 22 23 24 25 26 27 28 29 30 31	See pages 25, 26 Ball Guide Wire Ball Gate & Wire Assy Detailed, Item 24, page Ball Gate & Wire Assy Bracket Wire Ball Gate & Wire Assy Bracket Wire Chrome Plate Mushroom Bumper Cap, blue Eyelet Post Retaining Ring Rubber Ring Spring Mushroom Bumper Same as item 26, above, ex Cap, yellow Guide Rail Gate Wire Protective Wire Stiffener Bracket (NOT SHOWN IN CHART Ramp Hood Ramp End.	M-121-18 M-121-34 M-121-37 M-121-38 AS-2250-12 125 AS-2250-24 P-5867-12 M-1272-17 AS-2250-29 P-5867-12 M-1272-29 P-5899-7 AS-2291-10 C-616-10 M-122-13 C-617-8 P-2891-4 R-392 SP-200-162 AS-2291-11 cepting C-616-17 P-6244-52 M-1335-1 P-7639 P-1973-295
19 20 21 22 23 24 25 26 27 28 29 30 31 32 33	See pages 25, 26 Ball Guide Wire Ball Gate & Wire Assy Detailed, Item 24, page Ball Gate & Wire Assy Bracket Wire Ball Gate & Wire Assy Bracket Wire Chrome Plate Mushroom Bumper Cap, blue Eyelet Post Retaining Ring Rubber Ring Spring Mushroom Bumper Same as item 26, above, ex Cap, yellow Guide Rail Gate Wire Protective Wire Stiffener Bracket (NOT SHOWN IN CHART Ramp Hood Ramp End. (UNDER HOOD)	M-121-18 M-121-34 M-121-37 M-121-38 AS-2250-12 125 AS-2250-24 P-5867-12 M-1272-17 AS-2250-29 P-5867-12 M-1272-29 P-5899-7 AS-2291-10 C-616-10 M-122-13 C-617-8 P-2891-4 R-392 SP-200-162 AS-2291-11 cepting C-616-17 P-6244-52 M-1335-1 P-7639 P-1973-295) P-7803 P-7800
19 20 21 22 23 24 25 26 27 28 29 30 31 32 33 34	See pages 25, 26 Ball Guide Wire Ball Gate & Wire Assy Detailed, Item 24, page Ball Gate & Wire Assy Bracket Wire Ball Gate & Wire Assy Bracket Wire Chrome Plate Mushroom Bumper Cap, blue Eyelet Post Retaining Ring Rubber Ring Spring Mushroom Bumper Cap, yellow Guide Rail Gate Wire Stiffener Bracket (NOT SHOWN IN CHART Ramp Hood Ramp End. (UNDER HOOD) Ramp Support (Front)	M-121-18 M-121-34 M-121-37 M-121-37 M-121-38 AS-2250-12 125 AS-2250-24 P-5867-12 M-1272-17 AS-2250-29 P-5867-12 M-1272-29 P-5899-7 AS-2291-10 C-616-10 M-122-13 C-617-8 P-2891-4 R-392 SP-200-162 AS-2291-11 cepting C-616-17 P-6244-52 M-1335-1 P-7639 P-1973-295) P-7803 P-7800 P-7806
19 20 21 22 23 24 25 26 27 28 29 30 31 32 33	See pages 25, 26 Ball Guide Wire Ball Gate & Wire Assy Detailed, Item 24, page Ball Gate & Wire Assy Bracket Wire Ball Gate & Wire Assy Bracket Wire Chrome Plate Mushroom Bumper Cap, blue Eyelet Post Retaining Ring Rubber Ring Spring Mushroom Bumper Same as item 26, above, ex Cap, yellow Guide Rail Gate Wire Protective Wire Stiffener Bracket (NOT SHOWN IN CHART Ramp Hood Ramp End. (UNDER HOOD) Ramp Support (Front) Ramp Support (Front)	M-121-18 M-121-34 M-121-37 M-121-37 M-121-38 AS-2250-12 125 AS-2250-24 P-5867-12 M-1272-17 AS-2250-29 P-5867-12 M-1272-29 P-5899-7 AS-2291-10 C-616-10 M-122-13 C-617-8 P-2891-4 R-392 SP-200-162 AS-2291-11 cepting C-616-17 P-6244-52 M-1335-1 P-7639 P-1973-295) P-7803 P-7806 A-3569
19 20 21 22 23 24 25 26 27 28 29 30 31 32 33 34	See pages 25, 26 Ball Guide Wire Ball Gate & Wire Assy Detailed, Item 24, page Ball Gate & Wire Assy Bracket Wire Ball Gate & Wire Assy Bracket Wire Chrome Plate Mushroom Bumper Cap, blue Eyelet Post Retaining Ring Spring Mushroom Bumper Same as item 26, above, ex Cap, yellow Guide Rail Gate Wire Protective Wire Stiffener Bracket (NOT SHOWN IN CHART Ramp Hood Ramp End. (UNDER HOOD) Ramp Support (Front) Ramp Support (Rear) (NOT VISIBLE IN CHART	M-121-18 M-121-34 M-121-37 M-121-37 M-121-38 AS-2250-12 125 AS-2250-24 P-5867-12 M-1272-17 AS-2250-29 P-5867-12 M-1272-29 P-5899-7 AS-2291-10 C-616-10 M-122-13 C-617-8 P-2891-4 R-392 SP-200-162 AS-2291-11 cepting C-616-17 P-6244-52 M-1335-1 P-7639 P-1973-295) P-7803 P-7806 A-3569 T)
19 20 21 22 23 24 25 26 27 28 29 30 31 32 33 34	See pages 25, 26 Ball Guide Wire Ball Gate & Wire Assy Detailed, Item 24, page Ball Gate & Wire Assy Bracket Wire Ball Gate & Wire Assy Bracket Wire Chrome Plate Mushroom Bumper Cap, blue Eyelet Post Retaining Ring Rubber Ring Spring Mushroom Bumper Same as item 26, above, ex Cap, yellow Guide Rail Gate Wire Protective Wire Stiffener Bracket (NOT SHOWN IN CHART Ramp Hood Ramp End. (UNDER HOOD) Ramp Support (Front) Ramp Support (Front)	M-121-18 M-121-34 M-121-37 M-121-37 M-121-38 AS-2250-12 125 AS-2250-24 P-5867-12 M-1272-17 AS-2250-29 P-5867-12 M-1272-29 P-5899-7 AS-2291-10 C-616-10 M-122-13 C-617-8 P-2891-4 R-392 SP-200-162 AS-2291-11 cepting C-616-17 P-6244-52 M-1335-1 P-7639 P-1973-295) P-7803 P-7806 A-3569 T)
19 20 21 22 23 24 25 26 27 28 29 30 31 32 33 34 35	See pages 25, 26 Ball Guide Wire Ball Gate & Wire Assy Detailed, Item 24, page Ball Gate & Wire Assy Bracket Wire Ball Gate & Wire Assy Bracket Wire Chrome Plate Mushroom Bumper Cap, blue Eyelet Post Retaining Ring Rubber Ring Spring Mushroom Bumper Same as item 26, above, ex Cap, yellow Guide Rail Gate Wire Stiffener Bracket (NOT SHOWN IN CHART Ramp Hood Ramp End. (UNDER HOOD) Ramp Support (Front) Ramp Support (Front) Ramp Support (Rear) (NOT VISIBLE IN CHART (LOCATED ON BOTTOM PANEL)	M-121-18 M-121-34 M-121-37 M-121-37 M-121-38 AS-2250-12 125 AS-2250-24 P-5867-12 M-1272-17 AS-2250-29 P-5867-12 M-1272-29 P-5899-7 AS-2291-10 C-616-10 M-122-13 C-617-8 P-2891-4 R-392 SP-200-162 AS-2291-11 cepting C-616-17 P-6244-52 M-1335-1 P-7639 P-1973-295) P-7803 P-7806 A-3569 T)
19 20 21 22 23 24 25 26 27 28 29 30 31 32 33 34 35	See pages 25, 26 Ball Guide Wire Ball Gate & Wire Assy Detailed, Item 24, page Ball Gate & Wire Assy Bracket Wire Ball Gate & Wire Assy Bracket Wire Chrome Plate Mushroom Bumper Cap, blue Eyelet Post Retaining Ring Rubber Ring Spring Mushroom Bumper Same as item 26, above, ex Cap, yellow Guide Rail Gate Wire Protective Wire Stiffener Bracket (NOT SHOWN IN CHART Ramp Hood Ramp End. (UNDER HOOD) Ramp Support (Front) Ramp Support (Front) Ramp Support (Rear) (NOT VISIBLE IN CHART (LOCATED ON BOTTOM PANEL) Spinner Assy	M-121-18 M-121-34 M-121-37 M-121-37 M-121-38 AS-2250-12 125 AS-2250-24 P-5867-12 M-1272-17 AS-2250-29 P-5867-12 M-1272-29 P-5899-7 AS-2291-10 C-616-10 M-122-13 C-617-8 P-2891-4 R-392 SP-200-162 AS-2291-11 cepting C-616-17 P-6244-52 M-1335-1 P-7639 P-1973-295) P-7803 P-7806 A-3569 T) OF AS-2699
19 20 21 22 23 24 25 26 27 28 29 30 31 32 33 34 35	See pages 25, 26 Ball Guide Wire Ball Gate & Wire Assy Detailed, Item 24, page Ball Gate & Wire Assy Bracket Wire Ball Gate & Wire Assy Bracket Wire Chrome Plate Mushroom Bumper Cap, blue Eyelet Post Retaining Ring Rubber Ring Spring Mushroom Bumper Same as item 26, above, ex Cap, yellow Guide Rail Gate Wire Stiffener Bracket (NOT SHOWN IN CHART Ramp Hood Ramp End. (UNDER HOOD) Ramp Support (Front) Ramp Support (Front) Ramp Support (Rear) (NOT VISIBLE IN CHART (LOCATED ON BOTTOM PANEL)	M-121-18 M-121-34 M-121-37 M-121-37 M-121-38 AS-2250-12 125 AS-2250-24 P-5867-12 M-1272-17 AS-2250-29 P-5867-12 M-1272-29 P-5899-7 AS-2291-10 C-616-10 M-122-13 C-617-8 P-2891-4 R-392 SP-200-162 AS-2291-11 cepting C-616-17 P-6244-52 M-1335-1 P-7639 P-1973-295) P-7803 P-7806 A-3569 T) OF AS-2699

EL TORO Playfield Chart



RUBBER PARTS

Dimensions are inside diameters. Numbers in parentheses indicate quantity used, if in excess of one,

A R-521-3, 2 in. (3)

B R-521-1, 1 in. (2)

C R-521-2, 1½ in. (3)

D R-521, ¾ in.

E R-521-5, 3 in. (2)

F R-406-3, yellow (2)

G R-243-2, 5/16 in. (5)

H R-243, 5/16 in. (14)

OTHER PARTS

1	Top Arch	P-5839-62
2	Bottom Arch	P-5871-38
3	Shooter Gauge	P-6359-10
4	Side Rail, left	CA-1208-2
5	Side Rail, right	CA-1208-1
6	Inside Rail	CA-1208-14
7	Ball Gate, right	A-1475-4
8	Ball Gate, left	A-1475-1
9	Ball Gate Cover	P-2996-5
10	Light Shield (set)	A-2890-79
11	Bumper Cap, green	C-719-13
12	Bumper Cap, yellow	C-719-17
13	Guide Rail (3 used)	C-693-5
14	Guide Rail (4 used)	C-694-5
15	Guide Rail (2 used)	C-695-5
16	Flipper, white	C-611-5
	Flipper Unit, page 175	
17	Protective Angle	P-7639
18	Ball Guide Wire	M-121-30
19	Ball Guide Wire	M-121-33
20	Ball & Wire Assy	AS-2250-24
	As detailed, item 23, pag	e 1 29
21	Mushroom Bumper Assy.	AS-2291
	As detailed, item 22, page	129
22	Rollover Wire	M-1336-2
23	Rollover Wire (6 used)	M-1336-3
24	Rollover Wire (7 used)	M-1336-10
	ACKETS EOD 33 33 34.	

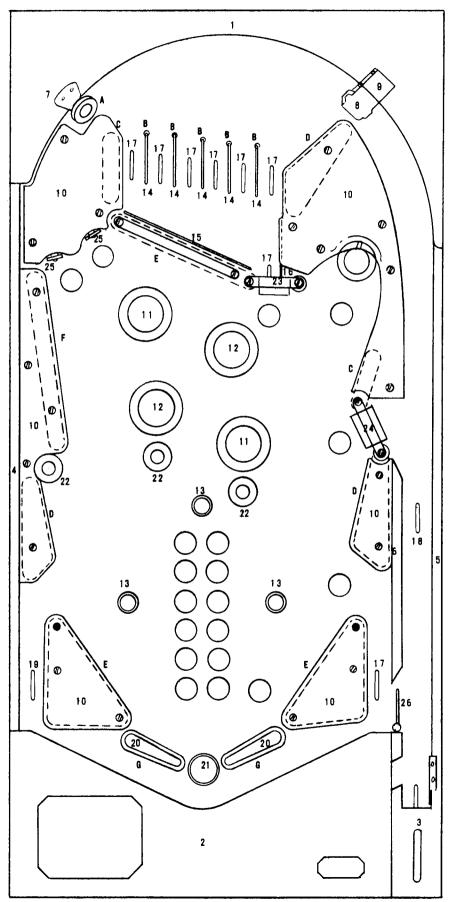
BRACKETS FOR 22, 23, 24: See page 191

SWITCHES FOR 22, 23, 24:

See pages 25, 26

• INDICATES MOVABLE POST FOR SCORING ADJUSTMENT

LITTLE JOE Playfield Chart



RUBBER PARTS

Dimensions are inside diameters. Numbers in parentheses indicate quantity used, if in excess of one

- A R-115-4 (Rebound Rubber)
- B R-115-29 (Insulating Sleeve) (5)
- C R-521-2, 1½ in. (2)
- D R-521-4, 2½ in. (3)
- E R-521-5, 3 in. (3)
- F R-521-7, 4 in.
- G R-406-3 (Flipper) (2)

OTHER PARTS

1 Top Arch	P-5839-59
2 Bottom Arch	P-5871-38
3 Shooter Gauge	P-6359-10
4 Side Rail, left	CA-1208-2
5 Side Bell right	CA.1208-1

7 Rebound Assy...... AS-493-3
Detailed, Item 8, page 125

11 Bumper Cap, red..... C-719-12
12 Bumper Cap, yellow... C-719-17

BUMPER DETAIL: PAGE 167

13 Rollover Button C-387-5

PARTS RELATED TO ITEM 13

Switch Stop Bracket.... P-120-56 Switch Plate (spring).... P-137-5 Washer,

Black Oxided...... P-801-258
Cadmium Plated P-801-125
14 Ball Guide Wire...... M-121-24

15 Ball Guide Wire..... M-121-34
16 Ball Guide Wire..... M-121-29

17 Rollover Wire M-1336-2 18 Rollover Wire M-1336-10

19 Rollover Wire **M-1336-3**PARTS RELATED TO ITEMS 17, 18, 19

POST ASSYS': PAGE 184

22 Mushroom Bumper Assy.,

Detailed, Item 27, page 129
23 Gate & Wire Assy. AS-2250-4

Relay Operated . . M-1272-1 24 Gate & Wire Assy. AS-2250-11

Detailed, Item 21, page 128

25 Target Assy., red AS-982-699

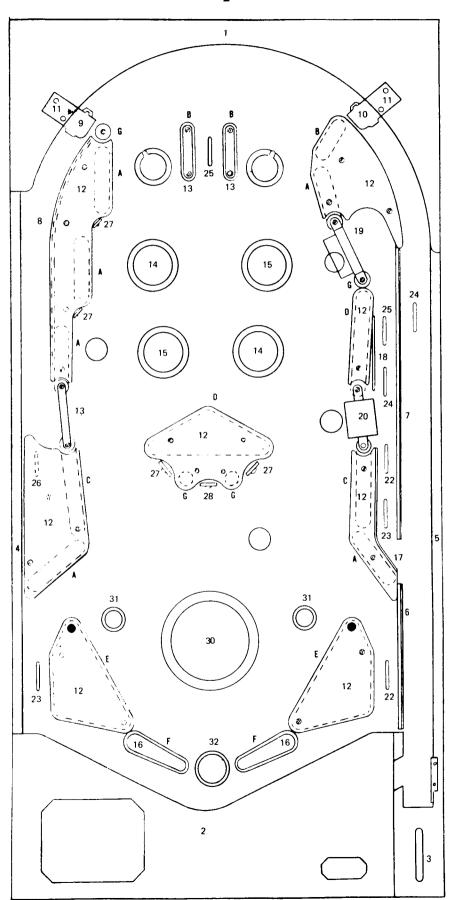
Detailed, Item 28, page 128 **26** Free Gate Wire ..., ... M-1335-1

GATE ASSY.: PAGE 195

27 Protective Angle P-7639

*Not part of Assy.

SPACE TIME Playfield Chart



RUBBER PARTS

Dimensions are inside diameters. Numbers in parentheses indicate quantity used, if in excess of one

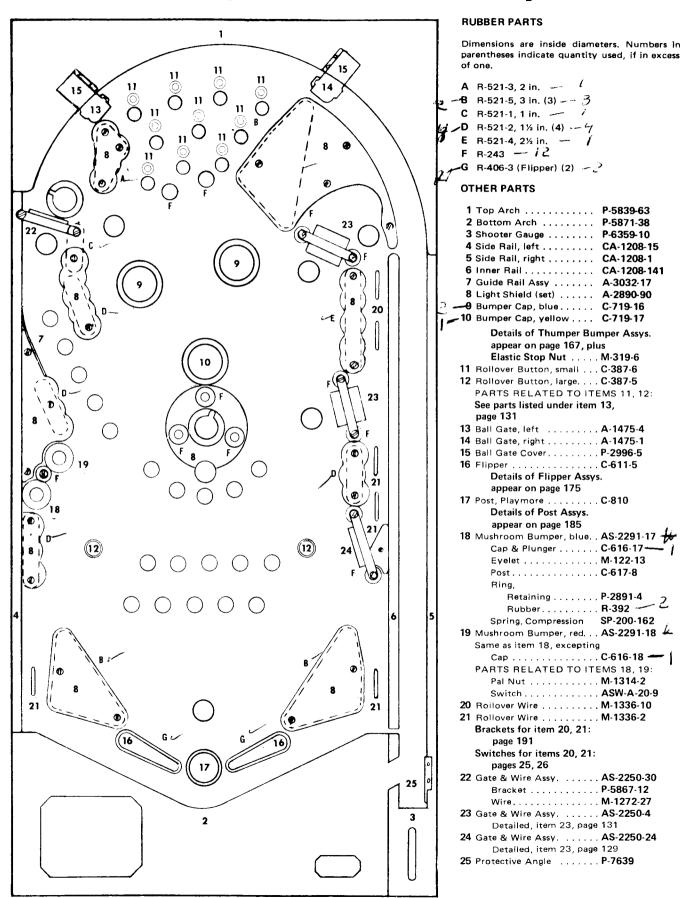
- A R-521-2, 1½ in. (6)
- **B** R-521-1, 1 in. (3)
- C R-521-3, 2 in. (2)
- D R-521-4, 2½ in. (2)
- E R-521-5, 3 in. (2) F R-406-3 (Yellow) (2)
- **G** R-243, 5/16 in. (4)

OTHER PARTS

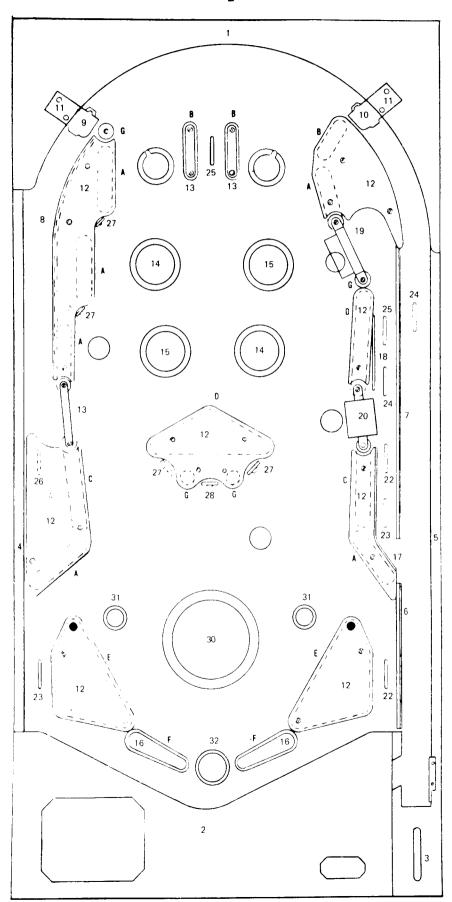
1 Top Arch	P-5839-54
2 Bottom Arch	P-5871-38
3 Shooter Gauge	P-6359-10
4 Side Rail, left	CA-1208-15
5 Side Rail, right	CA-1208-1
6 Ball Guide, bottom right.	P-6495-66
7 Ball Guide, top right	P-6495-64
8 Ball Guide, top left	P-6495-65
9 Ball Gate, left	A-1475-4
10 Ball Gate, right	A-1475-1
11 Ball Gate Cover (2 used) .	P-2996-5
12 Light Shields (set)	A-2890-87
13 Plate	P-5899-29
14 Bumper Cap	C-719-12
15 Bumper Cap	C-719-16
Details of Bumper Assys.,	0-7 13-10
page 167	
16 Flipper, white	. C-611-5
Details of Flipper Assys.,	
page 175	
17 Guide Wire	. M-121-28
18 Guide Wire	. M-121-18
19 Gate & Wire Assy	
Bracket	
Spring, Torsion	SP-463-1
Wire,	
Actuating*	M-1272*
Gate,	
Barrier	M-1272-27
Relay Operated	
*Not included in A	
20 Gate & Wire Assy	
As detailed, item 23, page	
21 Gate Bracket	
22 Rollover Wire (2 used)	
23 Rollover Wire (2 used)	
24 Rollover Wire (2 used)	
25 Rollover Wire (2 used)	
26 Rollover Wire	M-1336-13
Brackets for Items 22-26: page 191	
Switches for Items 22-26:	
pages 25, 26	40,000,000
27 Target Assy. (4 used)	
As detailed, item 28, p.	
28 Target Assy	
As detailed item 22, pa	
29 Window Gasket	
30 Playfield Window	
Details of units with it	ems 29, 30,
pages 107, 108	0.007.7
31 Rollover Button (2 used).	, C-387-5
Parts related to item 31:	
see parts listed under item	13,
page 131	
32 Bumper	
Details of Playmore Po	st,
page 185	DOOTS

•INDICATES MOVABLE POSTS FOR SCORING ADJUSTMENTS

MONTE CARLO, ODDS & EVENS Playfield Chart



TIME ZONE Playfield Chart



RUBBER PARTS

Dimensions are inside diameters. Numbers in parentheses indicate quantity used, if in excess of one.

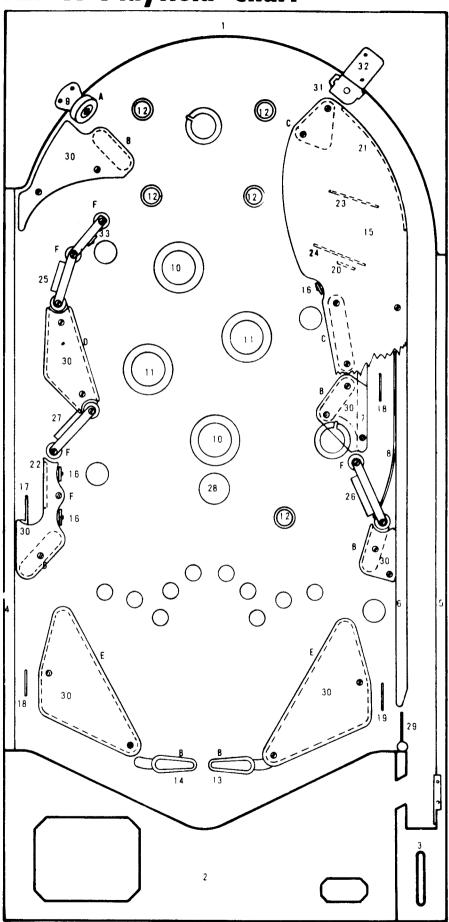
- A R-521-2, 1½ in. (6)
- B R-521-1, 1 in. (3)
- C R-521-3, 2 in. (2)
- D R-521-4, 2½ in. (2)
- E R-521 5, 3 in. (2)
- F R-406-3 (Yellow) (2) G R-243, 5/16 in. (4)

OTHER PARTS

1 Top Arch	P-5839-54
2 Bottom Arch	P-5871-38
	P-6359-10
	CA-1208-15
	CA-1208-1
	P-6495-66
	P-6495-64
	P-6495-65
	A-1475-4
	A-1475-1
	P-2996-5
	A-2890-87
	P-5899-29
	C-7 19-12
	C-719-16
Details of Bumper Assys.,	C-7 13-10
page 167	
· -	C 611 5
16 Flipper, white Details of Flipper Assys.,	C-011-5
page 175	M-121-28
	M-121-28
	AS-2250-28
19 Gate & Wire Assy As detailed, item 19, p	
	·-
20 Gate & Wire Assy As detailed, item 23, page	AS-2250-4 131
21 Gate Bracket	P-5867-2
22 Rollover Wire (2 used)	M-1336-2
23 Rollover Wire (2 used)	M-1336-3
24 Rollover Wire (2 used)	M-1336-9
25 Rollover Wire (2 used)	M-1336-10
26 Rollover Wire	M-1336-13
Brackets for Items 22-26:	
page 191	
Switches for Items 22-26:	
pages 25, 26	
27 Target Assy. (4 used)	AS-982-699
As detailed, item 28, pa	ge 128
28 Target Assy	AS-982-723
As detailed, item 22, pa	ge 125
29 Window Gasket	M-1398
30 Playfield Window	M-1499
Details of units with ite pages 107, 108	ms 29, 30,
31 Rollover Button (2 used)	C-387-5
Parts related to item 31:	
see parts listed under item	14,
page 127	
32 Bumper	
Details of Playmore Pos	
page 185	
•INDICATES MOVABLE	POSTS
	MACNITO

FOR SCORING ADJUSTMENTS

NIP-IT Playfield Chart



RUBBER PARTS

Dimensions are inside diameters. Numbers in parentheses indicate quantity used, if in excess of one

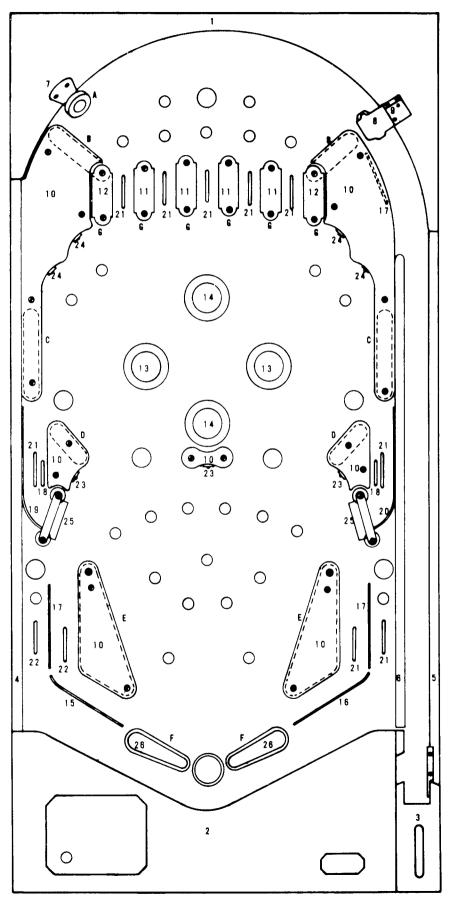
A	R-115-4 Rebound
В	R-521-1, 1 in. (8)
С	R-521-2, 11/2 in. (2)
D	R-521-5, 3 in.
E	R-521-6, 3½ in. (2)
F	R-243, 5/16 in. (6)

OTHER PARTS

OTHER PARTS
1 Top Arch P-5839-60 2 Bottom Arch P-5871-38 3 Shooter Gauge P-6359-10 4 Side Rail, Left CA-1208-13 5 Side Rail, Right CA-1208-1 6 Inside Rail CA-1208-20 7 Inside Rail CA-1208-19 8 Guide Rail P-6244-53 9 Rebound Assy AS-493-3 As detailed, item 8, page 125
10 Bumper Cap, Red
12 Rollover Button
13 Flipper & Shaft, Right AS-2214-6 14 Flipper & Shaft, Left AS-2214-7 Details of Flipper Assys., page 175
15 Alligator Cover M-1639-1 Details of Alligator mechanism (Ball Grabber Assy.)
page 167 16 Target Assy
17 Rollover Wire
Brackets: See page 191
Switch ASW-A1-5 20 Ball Guide Wire M-121-11 21 Ball Guide Wire M-121-16 22 Ball Guide Wire M-121-18 23 Ball Guide Wire M-121-41 24 Ball Guide Wire M-121-42 25 Ball Gate Assy. AS-2250-18 Bracket P-5867-11
Wire
27 Ball Gate & Wire Assy AS-2250-31 Bracket P-5867-2 Wire M-1272-30
28 Mushroom Bumper Assy AS-2291-13 Bumper Rubber R-392 Cap & Plunger Assy A-3712-2 Eyelet M-122-13 Post C-617-8
Push-on Fastener M-298-9 Spring, Compression SP-200-162 PARTS RELATED TO ITEM 28: Pal Nut M-1314-2
Switch ASW-A20-9 29 Gate Wire M-1335 30 Light Shields (set) A-2890-88 31 Ball Gate A-1475-1
32 Ball Gate Cover P-2996-5

33 Target Assy...... **AS-932-699**As detailed, item 28, page 128

HI-LO ACE Playfield Chart



RUBBER PARTS

Dimensions are inside diameters. Numbers in parentheses indicate quantity used, if in excess of one,

A R-115-4 (Rebound)

B R-521-2, 1-1/2 in. (2)

C R-521-3, 2 in. (2)

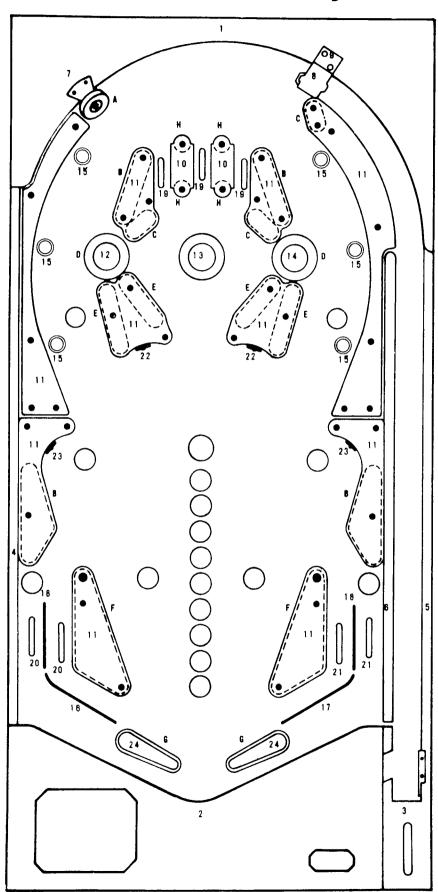
D R-521-1, 1 in. (2)

E R-521, % in. (2) F R-243, 5/16 in. (20)

OTHER PARTS

1 Top Arch P-5839-66
2 Bottom Arch P-5871-43
3 Shooter Gauge P-6359-10
4 Side Rail, right CA-1208-1
5 Side Rail, left CA-1208-2
6 Inside Rail CA-1208-14
7 Ball Rebound AS-493-3
Detailed, item 8, page 125
8 Ball Gate
9 Ball Gate Cover P-2996-5
10 Light Shields (set) A-2890-92
11 Plastic Guide C-695-1
12 Plastic Guide C-696-1
13 Bumper Cap, blue A-3713-11
14 Bumper Cap, yellow A-3713-12
Details of Bumper Assys.
page 167
15 Ball Guide Wire M-121-43
16 Ball Guide Wire M-121-44
17 Ball Guide Wire (3) M-121-45
18 Ball Guide Wire (2) M-121-46
19 Guide Rail, left P-6244-57
20 Guide Rall, right P-6244-58
21 Rollover Wire (9) M-1336
22 Rollover Wire (2) M-1336-1
Brackets for items 21, 22:
page 191
Switches for items 21, 22:
Make (2) ASW-A1-5
Make-Make (9) ASW-A11-2
23 Target Assy AS-982-723
As detailed, item 22, page 125
24 Target Assy
As detailed, item 23, page 125
25 Ball Gate Assy AS-2250-11
As detailed, item 21, page 128
26 Flipper & Pin AS-2214-19
Details of Flipper Units:
Page 175
INDICATES MOVEABLE POST
FOR SCORING ADJUSTMENT

CIRCUS, BIG SHOW Playfield Chart



RUBBER PARTS

Dimensions are inside diameters. Numbers in parentheses indicate quantity used, if in excess of one.

A R-115-4, Rebound
B R-521-3, 2 in. (4)
C R-521, 3/4 in. (3)
D R-521-1, 1 in. (2)
E R-521-2, 1-1/2 in. (4)
F R-521-5, 3 in. (2)
G R-406-3, Flipper (2)
H R-243, 5/16 in. (10)

1 Top Arch P-5839-53
2 Bottom Arch P-5871-38
3 Shooter Gauge P-6359-10

13 Thumper Bumper Cap, green. A-3713-15
Details of Thumper Bumper Assys.,

page 167
14 Bumper Cap, orange A-3738-2
Bumper Assy.,
on which items 12, 14

 are used
 AS-2222-5

 Base
 C-115-1

 Body
 C-114

 Rubber Ring
 R-521-1

 Skirt
 C-116-3

 Spring
 SP-200-177

Components used with above Assy., but not included in the Assy.

Flat P-126-154
Spring P-137-5
Switch Sergy (2)
MSSP 005

Switch Screw (2). MSSR-00540-1108 15 Rollover Button (6)..... C-387-5

For components used with item 15 see item 14, page 127

 16 Ball Guide Wire.
 M-121-43

 17 Ball Guide Wire.
 M-121-44

 18 Ball Guide Wire (2)
 M-121-45

 19 Rollover Wire (3)
 M-1336-10

 20 Rollover Wire (2)
 M-1336-1

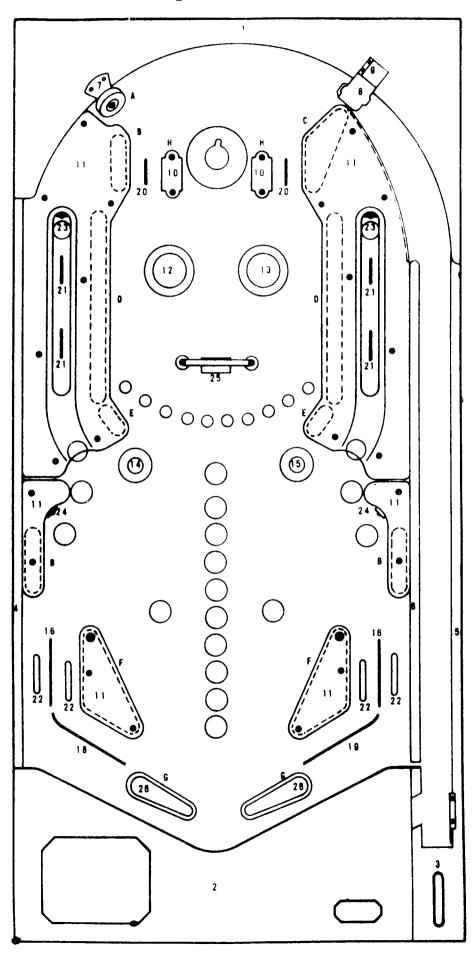
 21 Rollover Wire (2)
 M-1336-1

Switch Screw (2) MSSR-00540-1110
24 Flipper (2) C-611-5

Details of Flipper Units,

 INDICATES MOVEABLE POSTS FOR SCORING ADJUSTMENTS

CHAMP Playfield Chart

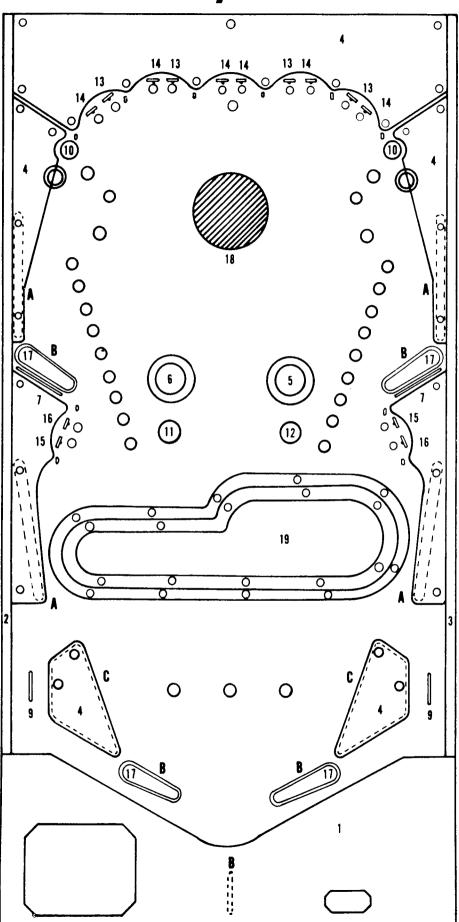


Α	R-115-4 (Rebound)
В	R-521-1, 1 in. (3)
С	R-521-2, 1½ in.
D	R-521-8, 4½ in. (2)
Ε	R-521, ¾ in. (2)
F	R-521-4, 2½ in. (2)
G	R-408-3 (Flipper) (2
Н	R-243, 5/16 in. (10)
	THED DADTE

H R-243, 5/16 in. (10)	
OTHER PARTS	
1 Top Arch	
3 Shooter Gauge	P-6359-10
4 Side Rail, Left	
5 Side Rail, Right	
6 Inside Rail	
7 Rebound Assy	
Detailed, Item 8, page 125	
8 Ball Gate	
10 Plastic Guide Rail	
11 Light Shields (set)	
12 Bumper Cap, Yellow	
13 Bumper Cap, Green	
Details of Bumper Assys.,	page 167
14 Mushroom Bumper	
Yellow	AS-2291-22
Bumper Rubber	R-392
Cap & Plunger Assy	A-3712-12
Eyelet	
Post ,	C-617-8
Push-on Fastener	
Spring, Compression	
15 Mushroom Bumper, Green	
Same as AS-2291-22, abov Cap & Plunger Assy	
PARTS RELATED TO IT	
Pal Nut	
Switch	
16 Ball Guide Wire (2)	
17 Ball Guide Wire	M-121-26
18 Ball Guide Wire	. M-121-43
19 Ball Guide Wire	
20 Rollover Wire (2)	
21 Rollover Wire (4)	
22 Rollover Wire (4)	, M-1330-1
PARTS RELATED TO	
ITEMS 20, 21, 22 Brackets: see page 191	
Switch,	
Make	. ASW-A1-5
Make-Make	
23 Target Assy., Red	. AS-989-699
Detailed, item 28, page 12	
24 Target Assy., White	
Bracket	. P-126-471
Plate	
Switch Plate	, P-137-5 CCD 00540 1110
Switch Screw (2) M Target Switch Assy	55K-00540-1110 A 2250.12
25 Spinner Gate Assy	AS-2250-32
Bracket	P-5867-10
Spinner Assy	. A-3460-1
Washer, Nylon (2)	. P-801-583
Wire	
Switch used with Spinner	
Gate	. ASW-A1-118
Spinner Unit (Light Flash)	:
see page 109	
26 Flipper & Pin Assy	, AS-2214-19
Details of Flipper Assys.	
appear on page 175	

INDICATES MOVABLE POST FOR SCORING ADJUSTMENT

TWIN WIN Playfield Chart



RUBBER PARTS

Dimensions are inside diameters. Numbers in parentheses indicate quantity used, if in excess of one.

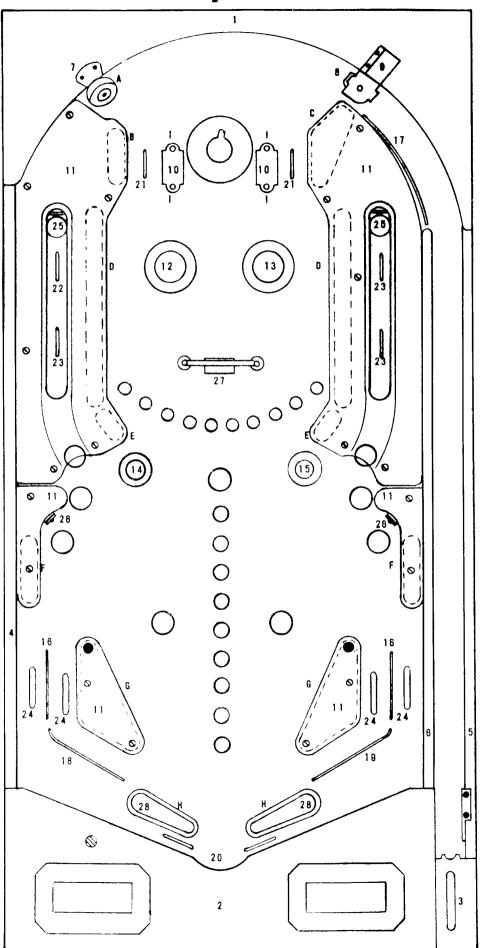
- A R-521-4, 21/2 in. (4)
- B R-406-3 (Flipper) (4)
- C R-521-6, 3½ in. (2)
- D R-243, 5/16 in. (12)

OTHER PARTS

1 Bottom Arch	
3 Side Rail, right	
4 Light Shields (set)	
5 Bumper Cap, green	
6 Bumper Cap, yellow	
Details of Thumper Bumpe	er Assys.
appear on page 167	
7 Ball Guide Wire	M-121-29
8 Rollover Wire	
9 Rollover Wire	M-1336-3
10 Mushroom Bumper Assy.,	
red	AS-2291-1
Cap & Plunger, red	
Eyelet	
Post	
Retaining Ring	
Rubber Ring	
Spring, Compression	SP-100-162
11 Mushroom Bumper Assy.,	
green	
Detailed, item 23, page 128	В
12 Mushroom Bumper Assy.,	
yellow	
Detailed, item 22, page 12	
13 Target Assy., red	
Detailed, Item 28, page 12	
14 Target Assy., white Bracket	
Plate	
Switch Plate	
Switch Screw MSSR	
Target Switch	
15 Target Assy., yellow	
Bracket	
Plate	
Switch Plate	
Switch Screw	MS-540-10-110
Target Switch Assy	
16 Target Assy	
Same as item 14, above, ex	
Target Switch	A-3359-10
17 Flipper, white (4)	
Details of Flipper Units,	
page 175	
18 Rubber Disc Assy	AS-2898-1
Details of Spinner Unit,	
page 193	
19 REFERENCE ONLY	
Details of Car-Race Unit,	
page 109	

O INDICATES MOVABLE POST FOR SCORING ADJUSTMENT

SKY KINGS Playfield Chart



RUBBER PARTS

Dimensions are inside diameters. Numbers in parentheses indicate quantity used, if in excess of one.

- A R-115-4 (Rebound)
- **B** R-521-1, 1 in.
- C R-521-2, 1½ in.
- **D** R-521-6, 3½ in. (2)
- E R-521, 3/4 in. (2)
- F R-521-3, 2 in. (2)
- G R-521-4, 2½ in. (2)
- H R-406-3 (Flipper) (2)I R-243, 5/16 in. (1)

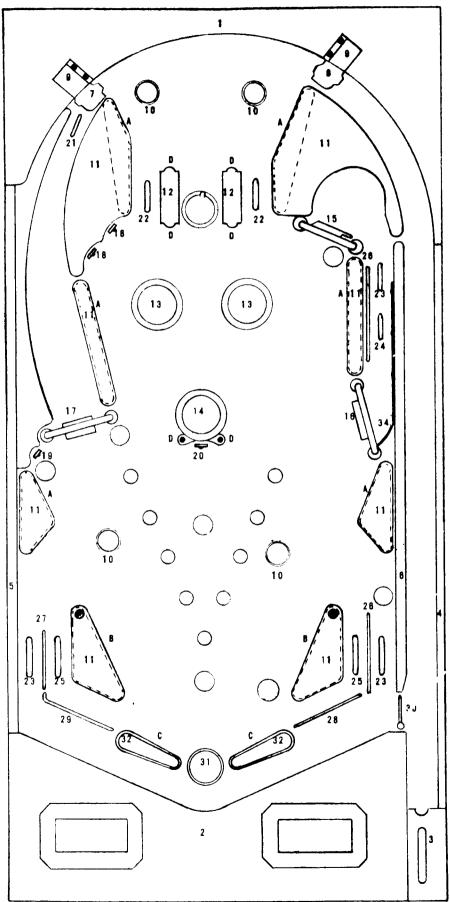
OTHER PARTS

OTHER PARTS
1 Top Arch P-5839-65
2 Bottom Arch P-5871-45
3 Shooter Gauge P-6359-12
4 Side Rail, left CA-1208-23
5 Side Rail, right CA-1208-22
6 Inside Rail CA-1208-26
7 Rebound Assy AS-493-3
Detailed, item 8, page 125
8 Ball Gate
9 Ball Gate Cover P-2896-5
10 Plastic Guide C-694-1
11 Light Shields (set) A-2890-89
12 Bumper Cap, yellow A-3713-12
13 Bumper Cap, green A-3713-8
Details of Bumper Assys, page 167
14 Mushroom Bumper, yellow AS-2291-22
Detailed, item 14, page 138
15 Mushroom Bumper, green AS-2291-21
Detailed, item 15, page 138
PARTS RELATED TO ITEMS 14, 15
Pal Nut M-1314-1
Switch ASW-A20-9
16 Ball Guide Wire (2) M-121-18
17 Ball Guide Wire M-121-28
18 Ball Guide Wire M-121-43
19 Ball Guide Wire M-121-44
20 Ball Guide Wire (2) M-121-53
21 Rollover Wire (2) M-1336-9
22 Rollover Wire M-1336-15
23 Rollover Wire (3) M-1336-16
24 Rollover Wire (4) M-1336-1
PARTS RELATED TO ITEMS 21,
22, 23, 24
Bracket: see page 191
Switch,
Make ASW-A1-5
Make-Make ASW-A11-2
25 Target Assy. AS-982-699
Detailed, item 28, page 128
26 Target Assy AS-982-995
Detailed, item 24, page 138
27 Spinner Gate Assy AS-2250-32
Detailed, item 25, page 138
Switch
Used with item 27 ASW-A1-118
Spinner Unit (Light Flash):
See page 109
28 Flipper & Pin Assy. (2) AS-2214-19
Details of Flipper Assys.
- 01000 0. 1 (pp. 1 ma) 1.

 INDICATES MOVABLE POST FOR SCORING ADJUSTMENT

appear on page 175

AMIGO Playfield Chart



RUBBER PARTS

Dimensions are inside diameters. Numbers in parantheses indicate quantity used, if in excess of one.

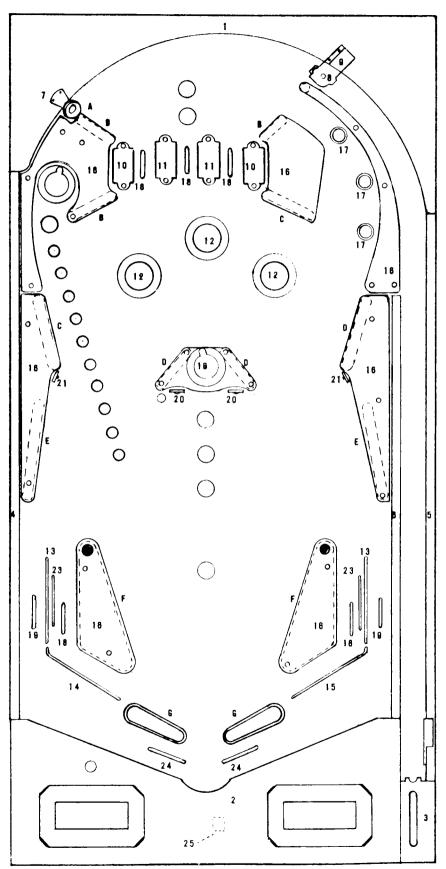
A R-521-4, 2½ in. (8) B R-521-6, 3½ in. (2) C R-406-3 (Flipper) (2) D R-243, 15/16 in. (15)

OTHER PARTS

OTHER PARTS	
1 Top Arch	P-5871-45 P-6359-12 CA-1208-22 CA-1208-23 CA-1208-21 A-1475-4 A-1475-1 P-2996-5 C-387-5
11 Light Shields (set) 12 Guide Rail, red 13 Bumper Cap, blue 14 Bumper Cap, vellow Details of Bumper Assys., 15 Gate & Wire Assy As detailed, item 25, page 16 Gate & Wire Assy As detailed, item 23, page 17 Spinner Gate Assy Same as item 25, page 138	A-3713-11 A-3713-12 page 167 AS-2250-25 126 AS-2250-24 129
excepting Spinner Assy Switch used with Spinner Gate 18 Target Assy. (2) Detailed, item 22, page 12: 19 Target Assy	ASW-A1-118 AS-982-723
Same as item 18 above, ex. Target Switch Assy Detailed, item 13, page 18 20 Target Assy	cept , A-3395-3 5 AS-982-752
21 Rollover Wire	M-1336-1 M-1336-2 M-1336-3
Switch, Make Make-Make 26 Ball Guide Wire 27 Ball Guide Wire 28 Ball Guide Wire	ASW-A11-2 M-121-23 M-121-47 M-121-18
29 Ball Guide Wire 30 Gate Wire Details of Free Ball Gate appear on page 195 31 Bumper Post Details of Plav-More Post	M-1335-1
appear on page 185 32 Flipper & Pin (2) Details of Flipper Units appear on page 175 33 Ball Return Wire (NOT SHOWN)	. AS-2214-19 . M-1336-19
Guide Rail	P-6244-53

 INDICATES MOVABLE POST FOR SCORING ADJUSTMENT

DELTA QUEEN Playfield Chart



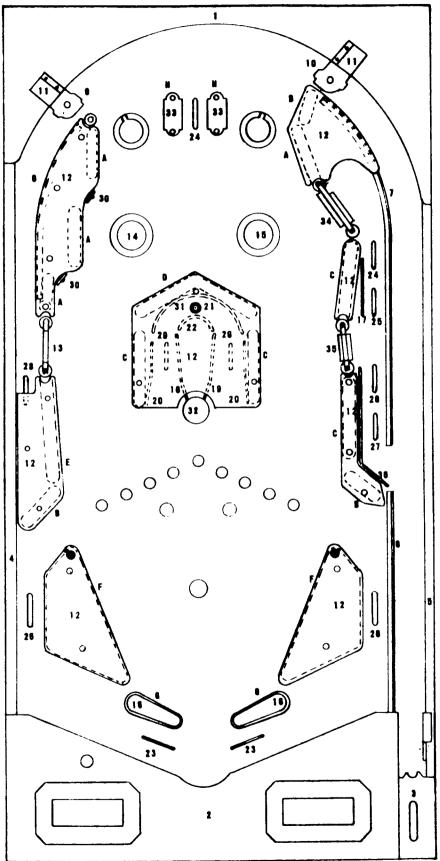
RUBBER PARTS

Dimensions are inside diameters. Numbers in parentheses indicate quantity used, if in excess of one.

- A R-115-4 (Rebound)
- **B** R-521-1, 1 in. (3)
- **C** R-521-3, 2 in. (2)
- **D** R-521-2, 1½ in. (3)
- E R-521-4, 2½ in. (2)
- F R-521-5, 3 in. (2)
- **G** R-406-3 (Flipper) (2)
- H R-243, 5/16 in. (9)

OTHER PARTS		
1 Top Arch		
2 Bottom Arch		
3 Shooter Gauge		
4 Side Rail, left		
5 Side Rail, right	. CA-1208-22	
6 Inside Rail		
7 Rebound Assy	. AS-493-3	
Detailed, item 8, page 125		
8 Ball Gate		
9 Ball Gate Cover		
10 Plastic Ball Guide		
11 Plastic Ball Guide		
12 Bumper Cap, Blue		
Details of Thumper Bumper,		
page 167	M 121 10	
13 Ball Guide Wire		
	. M-121-43	
	. M-121-44	
16 Light Shields (set)		
17 Rollover Button	C-387-5	
Parts related to item 17:		
see item 14, page 127	** ****	
18 Rollover Wire		
19 Rollover Wire		
Parts related to items 18, 19:		
Bracket: page 191		
Switch,	ASW-A1-5	
Make (5) Make-Make (2)		
20 Target Assy		
Detailed, item 23, page 12	.5 	
21 Target Assy		
Detailed, item 22, page 12	25 AC 2214 10	
22 Flipper & Pin Assy	. A5-2214-19	
Flipper units detailed		
on page 175	M 121 24	
23 Ball Guide Wire (2)		
24 Ball Guide Wire (2)	. IVI-12 (-33 M 1220 21	
25 Ball Return Wire		
 INDICATES MOVABLE POST FOR SCORING ADJUSTMENT 		
FOR SCORING ADJUSTMENT		

ROGO Playfield Chart



RUBBER PARTS

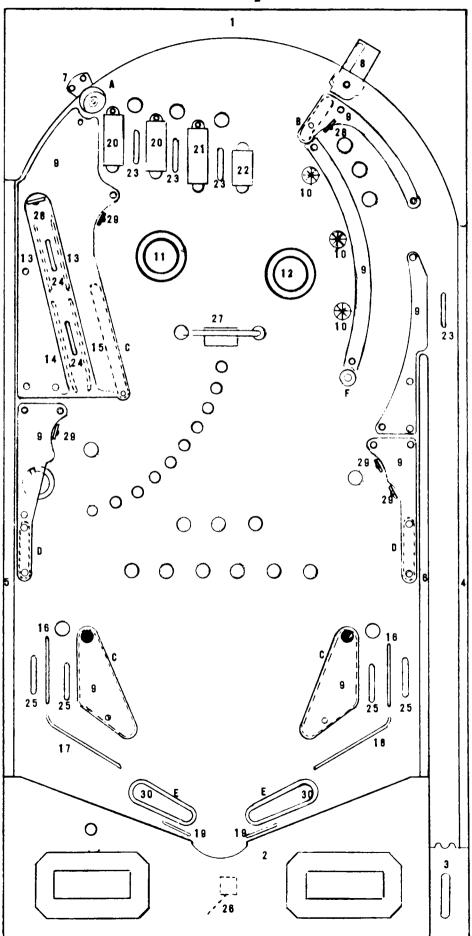
Dimensions are inside diameters. Numbers in parentheses indicate quantity used, if in excess of one.

- A R-521-2, 1½ in. (4)
- **B** R-521-1, 1 in. (3)
- C R-521-3, 2 in. (4)
- **D** R-521-5, 3 in.
- E R-521-4, 2½ in.
- F R-521-6, 3½ in. (2)
- G R-406-3 (Flipper) (2)
- H R-243 (6)

OTHER PARTS

1 Top Arch P-5834-54
2 Bottom Arch P-5871-47
3 Shooter Gauge P-6359-13
4 Side Rail, left CA-1208-23
5 Side Rail, right CA-1208-22
6 Ball Guide
7 Ball Guide P-6495-64
8 Ball Guide
9 Ball Gate, left
10 Ball Gate, right A-1475-1
11 Ball Gate Cover P-2996-5
12 Light Shields (set) A-2890-98
13 Gate P-5887-2
14 Bumper Cap, blue A-3713-11
15 Bumper Cap, red A-3713-7
Bumper detailed, page 167
16 Flipper & Pin Assy AS-2214-19
Flipper detailed, page 175
17 Ball Guide Wire M-121-18
18 Ball Guide Wire M-121-48
19 Ball Guide Wire M-121-49
20 Ball Guide Wire (2) M-121-50
21 Ball Guide Wire M-121-51
22 Ball Guide Wire M-121-52
23 Ball Guide Wire (2) M-121-53
24 Rollover Wire (2) M-1336-9
25 Rollover Wire M-1336-10
26 Rollover Wire (3) M-1336-2
28 Rollover Wire M-1336-18
29 Rollover Wire M-1336-19
Parts related to items 24-29:
Bracket: page 191
Switch
Make
Make Before Break ASW-A12-3
Switch Plate P-137-5
30 Target Assy
Detailed, item 22, page 125
31 Rollover Button
Parts related to item 31:
see item 14, page 127
32 Mushroom Bumper AS-2291-1
Detailed, item 10, page 139
33 Plastic Guide (2) C-895-1
34 Gate & Wire Assy AS-2250-28
Detailed, item 19, page 132
35 Gate & Wire Assy AS-2250-4
Detailed, item 23, page 131
36 Ball Guide Wire M-121-28
INDICATES MOVABLE POST
FOR SCORING ADJUSTMENT

BON VOYAGE Playfield Chart



144

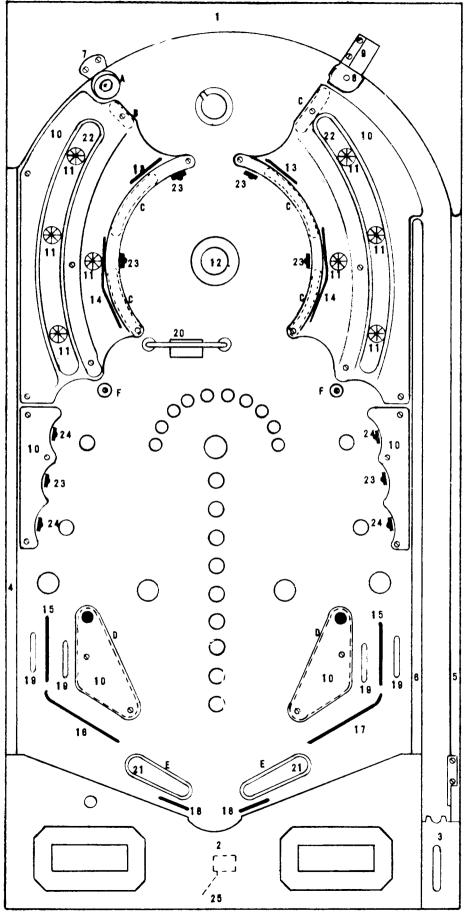
RUBBER PARTS

Dimensions are inside diameters. Numbers in parentheses indicate quantity used, if in excess of one.

Α	R-115-4 (Rebound)
В	R-521-1, 1 in.
С	R-521-4, 2½ in. (3)
D	R-521-2, 1½ in. (2)
F	R-406-3 (Elipper) (2)

F	R-243, 5/16 in. (19)			
от	OTHER PARTS			
1	Top Arch	P-5839-89		
2	Bottom Arch			
	Shooter Gauge			
	Side Rail			
	Side Rail			
	Inside Rail			
	Rebound Assy			
′	Detailed item 8, page 125	A3-433-3		
8	Ball Gate	A-1475-1		
	Light Shields (set)			
	Rollover Button			
	Switch used with item 10.			
11				
	Bumper Cap, green			
12	Details of Thumper Bumpe			
	page 167	er Assys.,		
12		M 121 20		
	Guide Wire (2)			
	Guide Wire			
	Guide Wire			
16				
17				
	Guide Wire			
19	Guide Wire (2)	M-121-53		
20	Guide Rail (2)	C-695 1		
	Guide Rail (1)			
22	Guide Rail (1)	C-893-1		
23	Rollover Wire (4)	M-1336-10		
	Rollover Wire (2)			
	Rollover Wire (4)			
	Parts related to items 2			
	Bracket			
	Switch,	1-0254		
	(10 used)	ASW-A1-5		
	(5 used)			
26	Ball Return Wire			
	Parts related to item 26			
	Bracket			
	Switch			
27	Spinner Gate Assy			
2,	Detailed, with related part			
	item 25, page 138	5,		
20		AC 000 C00		
28	Target & Switch Assy Detailed, item 28, page 12	8		
29	Target & Switch Assy			
	Detailed, item 23, page 12	5		
30	Flipper & Pin Assy	AS-2214-19		
	Flipper Assys.			
	detailed, page 175			
•	INDICATES MOVABLE P	OST		
	EOR SCORING ADJUSTA			

BOOMERANG, FLICKER Playfield Chart



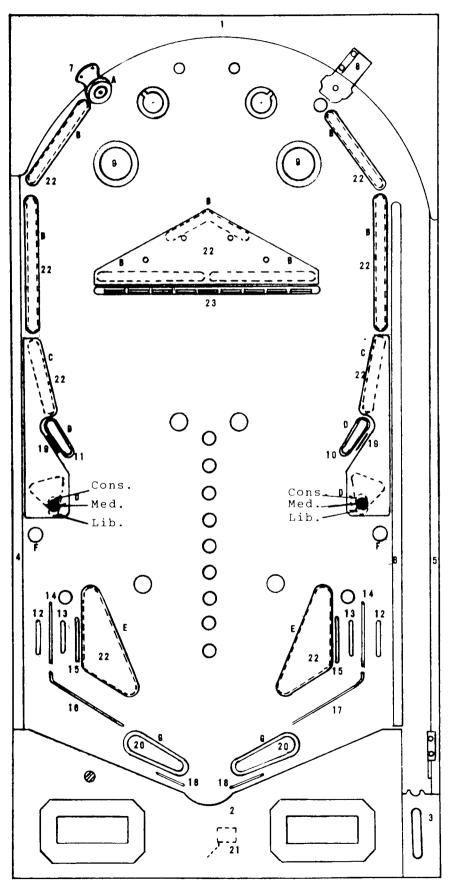
Dimensions are inside diameters. Numbers in parentheses indicate quantity used, if in excess

- A R-115-4 (Rebound)
- B R-521-1, 1 in.
- C R-521-2, 1½ in. (5)
- D R-521-5, 3 in. (2)
- E R-406-3 (Flipper) (2)
- F R-243, 5/16 in. (15)

	11 240, 3/10 111. (13)	
ΤC	HER PARTS	
1	Top Arch	P-5839-88
2	Bottom Arch	P-5871-47
	Shooter Gauge	
	Side Rail	
	Side Rail	
	Inner Rail	
	Rebound Assy	
	Detailed, item 8, page 125	
8	Ball Gate	A-1475-1
	Ball Gate Cover	
	Light Shield (sets),	
•	BOOMERANG,	
	Clear	A-2890-105
	Printed	
	FLICKER	
	Clear	Δ-2890-101
	Printed	
1	Rollover Button (8)	
•	Parts used with item 11	
	Lamp (No. 44)	F-125-22
	Lamp Socket	
	Switch	
12	Bumper Cap	
_	BOOMERANG (Red) .	A-3713-7
	FLICKER (Blue)	
	Thumper Bumper detail: p	
13	Guide Wire (2)	-
	Guide Wire (2)	
	Guide Wire (2)	
	Guide Wire	
17		
	Guide Wire (2)	
	Rollover Wire (4)	
	Spinner Gate Assy	
	Detailed, item 25, page 138	
	Switch used with item 20.	
	Spinner Unit: page 109	
21	Flipper & Pin Assy	AS-2214-19
	Flipper Units, detailed: pag	
"	Target Assy., red	
	Detailed, item 28, page 128	
23	Target Assy., yellow	
	Detailed, item 19, page 141	1
24	Target Assy., white	
	Bracket	P-126-471
	Plate	P-126-155
	Switch Plate	P-137-5
	Switch Screw MSSR	-00540-1111
	Target Switch Assv	Δ-3359-12
25		M 1226 1

25 Ball Return Wire M-1336-1 Switch used with item 25 . ASW-A1-113 INDICATES MOVABLE POST FOR SCORING ADJUSTMENT

AIR ACES Playfield Chart



RUBBER PARTS

Dimensions are inside diameters. Numbers in parentheses indicate quantity used, if in excess of one.

A R 115-4 (Rebound)

B R 521-4, 215 in. (7)

C R-521-2, 1½ in. (2)

D R-521 1, 1 in. (6)

E R-521-5, 3 in. (2)

F R-243, 5/16 in. (3)

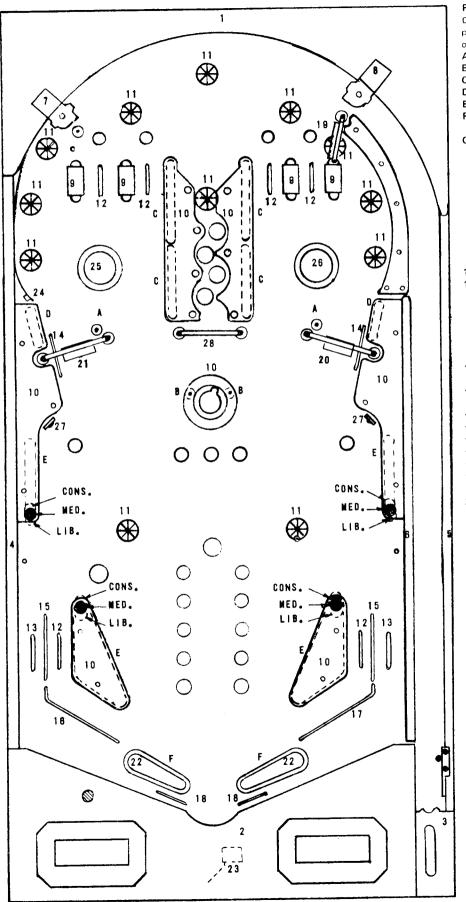
G R 406 3 (Flipper) (2)

OTHER PARTS

1	Top Arch	P-5839-70
2	Bottom Arch	
3	Shooter Gauge	P-6359-13
4	Side Rail, Left	CA-1208-24
5	Side Rail, Right	CA-1208-22
6	Inside Rail	CA-1208-26
7	Rebound Assy	
	Detailed, item 8, page	125
8	Ball Gate	A-1475-1
9	Bumper Cap	
	Details of Thumper Bumpe	er, page 167
10	Flipper-Pin Assy., Right	AS-2214-22
11	Flipper Pin Assy., Left	AS-2214-23
	Flipper Units detailed, pag	e 244
12	Rollover Wire Assy. (2)	AS-2806-2
	Bracket	P-6254
	Wire	M-1336-2
13	Rollover Wire Assy. (2)	AS-2806
	Bracket	P-6254
	Wire	M-1336
14	Guide Wire (2)	M-121-18
15	Guide Wire (2)	M-121-24
16		
17	Guide Wire	M-121-44
18	Guide Wire (2)	M-121-53
19	Guide Wire (2)	M-121-46
20	Flipper-Pin Assy. (2)	
Flipper Units detailed, page 175		
21	Return Wire Assy	
	Bracket	
	Wire	
	Plastic Shields (Set)	
23	Drop Target Assy	AS-2795-9
	Detailed, page 171	

 INDICATES MOVABLE POST FOR SCORING ADJUSTMENT

KNOCKOUT Playfield Chart



RUBBER RINGS

Dimensions are inside diameters. Numbers in parentheses indicate quantity used, if in excess of one.

A R 243, 5/16 In. (20)

B R-243-2, 5/16 in. (dead rubber) (2)

C R-521-3, 2 in. (4)

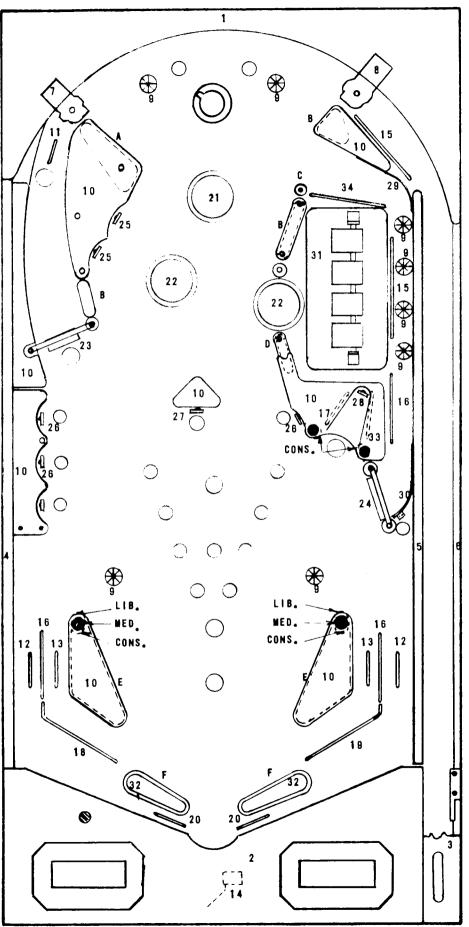
D R-521-1, 1 in. (2) E R-521-4, 2½ in. (4)

R R-406-3 (Flipper) (2)

OTHER PARTS

1 2 3 4 5 6 7 8 9 10 11	Top Arch Bottom Arch Shooter Gauge Side Rail, left Side Rail, right Inner Rail Ball Gate, left Ball Gate, right Plastic Guide (4). Plastic Shields (set Rollover Button (12) Parts used with item 11: Lamp, No. 44 Lamp Socket Switch Switch Plate	P-5871-47 P-6359-13 CA-1208-15 CA-1208-22 CA-1208-28 A-1475-4 A-1475-1 C-893-1 A-2800-108 C-900 E-125-22 E-120-99 ASW-A1-122
	Switch Stop Bracket	
12	Rollover Wire Assy. (6).	
•	Detailed, item 13, page 14	
13	Rollover Wire Assy. (2) .	
	Detailed, item 12, page 14	
14	Guide Wire (2)	
15	Guide Wire (2)	. M-121-45
16	Guide Wire	. M-121-43
17	Guide Wire	. M-121-44
18	Guide Wire (2)	. M-121-53
19	Gate & Wire Assy	AS-2250-24
	Detailed, item 23, page 12	
20	Spinner Gate Assy., right	
	Bracket	, P-5867-10
	Spinner Assy	. A-3460-1
	Washer, Nylon (2)	P-801-583
	Wire	IVI-12/2-32
	Switch used with item 20	
	and item 21	AC 2250 25
21	Spinner Gate Assy., left. Same as item 20, above,	. A3-2250-35
	with vertical wire	
	on opposite end	
	of horizontal wire	
22	Flipper & Pin Assy., (2).	AS-2214-21
	Flipper detail, page 175	
23	Return Wire Assy	AS-2806-21
	Detailed, item 21, page 1	46
	Ball Return Switch	. ASW-A1-113
24	Guide Rail	. A-3032-18
25	Bumper Cap, green	. A-3713-8
26	Bumper Cap, red	A-3713-7
	Thumper Bumpers detail	ea, per 10/
27	Target & Switch Assy. (2 Detailed, item 22, page 1	25
28	Gate Bracket	
•	INDICATES MOVABLE	POST
	FOR PLAYFIELD ADJU	JSTMENT

WIZARD Playfield Chart



RUBBER PARTS

Dimensions are inside diameters. Numbers in parentheses indicate quantity used if in excess

- A R-521-4, 2½ in.
- R-521-2, 1½ in. (3)
- R-243-2, 5/16 in. (dead rubber)
- **D** R-521-1, 1 in.
- E R-521-5, 3 in. (2)
- R-406-3 (Flipper) (2)
- G R-243, 5/16 in.

OTHER PARTS 1 Top Arch P-5839-73

2 Bottom Arch P-5871-47 3 Shooter Gauge P-6359-13 4 Side Rail, left CA-1208-24

6 Side Rail, right CA-1208-22 7 Ball Gate, left A-1475-4

8 Ball Gate, right A-1475-1

9 Rollover Button (8) C-900

Parts used with item 9: see item 11, page 217

10 Plastic Shields (set) A-2890-111 11 Rollover Wire Assy. AS-2806-16

Wire. M-1336-16

Switch used with items 11, 12, 13 ASW-A1-5

12 Rollover Wire Assy. (2) . . AS-2806-2 Detailed, item 12, page 146

13 Rollover Wire Assy. (2) . . AS-2806 Detailed, item 13, page 146

14 Return Wire Assy. AS-2806-21 Detailed, item 21, page 146

15 Ball Guide Wire (2) M-121-33 16 Ball Guide Wire (3) M-121-18

17 Ball Guide Wire M-121-56

18 Ball Guide Wire M-121-43 19 Ball Guide Wire M-121-44

20 Ball Guide Wire (2) M-121-53

21 Bumper Cap, red A-3713-7 22 Bumper Cap, yellow A-3713-12

Thumper Bumpers detailed, page 167 23 Spinner Gate Assy. AS-2250-35

Same as item 21, page 147

24 Ball Gate Assy. AS-2250-24 Detailed, item 23, page 129

25 Target Switch Assy., white (2) AS-982-806 Detailed, item 24, page 145

26 Target Switch Assy., red (4) . . AS-982-723 Detailed, item 22, page 125

27 Target Switch Assy., yellow . . AS-982-740 Detailed, item 19, page 141

28 Target Switch Assy., white AS-982-818 Detailed, item 23, page 137

29 Guide Rail Assy. A-3032-19

30 Guide Rail Assy. **A-3032-20**

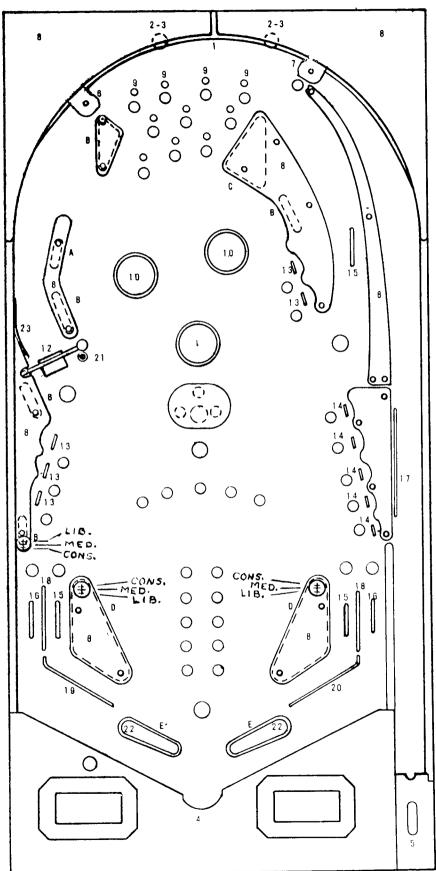
31 Flip Unit Assy. AS-2807-2 Detailed, page 181

32 Flipper & Pin Assy. AS-2214-21 Flipper Units detailed, page 175

33 Ball Guide Wire M-121-24

34 Ball Guide Wire M-121-60 • INDICATES MOVABLE POST

HI-DEAL Playfield Chart



RUBBER RINGS

Dimensions are inside diameters. Numbers in parentheses indicate quantity used, if in excess of one.

Α	R-521-1, 1 in.	
В	R-521-2, 1½ in. (5)	
С	R-521-4, 2½ in.	
D	R-521-5, 3 in. (2)	
Ε	R-406-3 (Flipper) (2)	
OTHER PARTS		

Ο.	HEHIO	
1	Arch Rail	M-1774
2	Rail Post	C-907
3	Rail Post Cap	C-908
4	Bottom Arch	P-5871-49
5	Shooter Guide	P-6359-15
6	Ball Gate, left	A-1475-10
	Ball Gate, right	
	Screened Plastics (set)	
9	Rollover Button (10)	C-387-6
	Parts related to Rollover B	utton:
	see item 14, page 127	

10 Thumper Cap (2)	A-3713-17
11 Thumper Cap	A-3713-22
Thumper Bumper details	
12 Spinner Gate	AS-2250-3
Same as item 21, page 14	
Spinner Switch	ΔSW-Δ1-11

14 Target Assy., white (5) ... AS-982-806
 Detailed, item 24, page 145
 15 Bollover Wire Assy. (3) ... AS-2806

Detailed, item 13, page 146
16 Rollover Wire Assy. (2) ... AS-2806-2

 19 Ball Guide
 M-121-43

 20 Ball Guide
 M-121-44

 21 Mini-Post Assy
 AS-2836

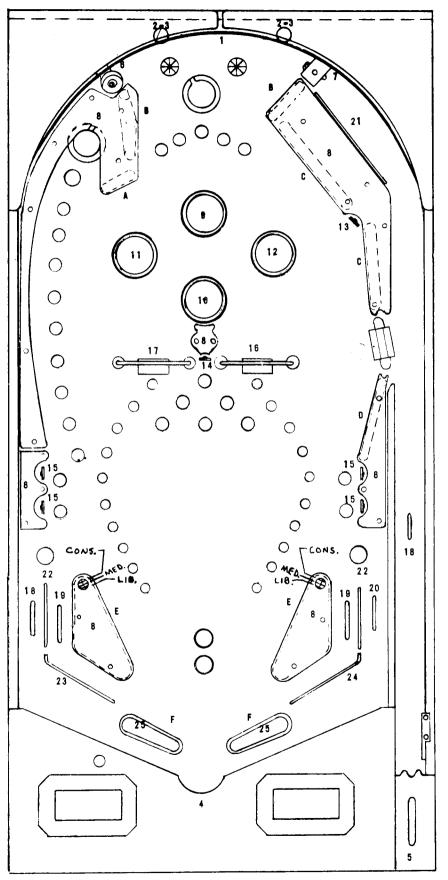
See page 200 22 Flipper & Shaft (2) AS-2214-24 Flipper detailed, page 175

23 Guide Rail Assy. A-3032-21

(1) INDICATES MOVABLE POSTS FOR ADJUSTMENT:

CONSERVATIVE MEDIUM LIBERAL

BOW AND ARROW Playfield Chart



RUBBER PARTS

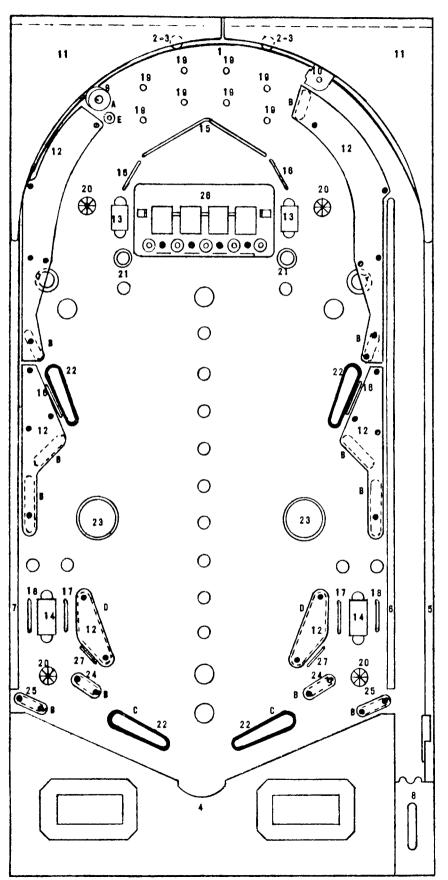
Dimensions are inside diameters. Numbers in parentheses indicate quantity used, if in excess of one.

A R-521-1, 1 in.
B R-521-2, 1-1/2 in. (2)
C R-521-3, 2 in. (2)
D R-521-4, 2-1/2 in.
E R-521-5, 3 in. (2)
F R-406-3 (Flipper) (2)

PARTS

PARTS
1 Arch Rail M-1774
2 Rail Post
3 Rail Post Cap C-908
4 Bottom Arch P-5871-48
5 Shooter Gauge P-6359-14
6 Rebound Assy AS-493-6
Detailed item 8, page 125
7 Ball Gate A-1475-9
8 Screened Plastics (set) A-2890-110
9 Bumper Cap A A-3713-1
10 Bumper Cap B A-3713-2
11 Bumper Cap C A-3713-3
12 Bumper Cap D A-3713-4
Bumpers detailed, page 167
13 Target Assγ., red AS-982-752
Detailed item 23, page 125
14 Target Assy., yellow AS-982-807
Detailed item 22, page 137
15 Target Assy., green (4) AS-982-813
Bracket P-126-427
Switch Plate
Flat
Spring
Target Switch Assy A-3359-6
16 Spinner Gate, right AS-2250-34
Detailed, item 20, page 147
17 Spinner Gate, left AS-2250-35
Detailed, item 21, page 147
SPINNER Relay,
Single Relay, Playfield Panel, BOW AND ARROW, page 79
Spinner Switch (2) ASW-A1-130
Spinner Unit, page 109
18 Rollover Wire Assy AS-2806-2
Detailed, item 12, page 146
19 Rollover Wire Assy. (2) AS-2806
Detailed, item 13, page 146
20 Rollover Wire Assy AS-2806-1
Bracket P-6254-1
Wire M-1336-1
21 Guide Wire M-121-34
22 Guide Wire (2) M-121-18
23 Guide Wire M-121-43
24 Guide Wire M-121-44
25 Flipper & Shaft AS-2214-24
Flippers detailed, page 175
INDICATES MOVABLE POSTS

FLIP FLOP Playfield Chart



RUBBER PARTS

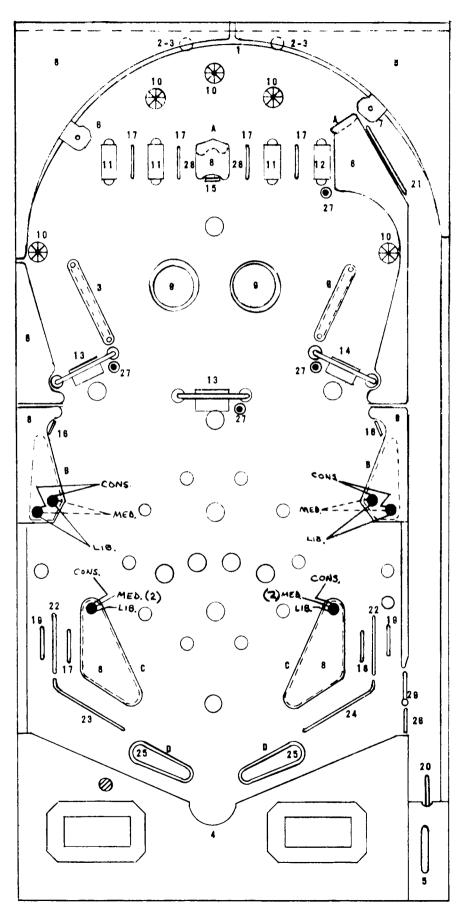
Dimensions are inside diameters. Numbers in parentheses indicate quantity used, if in excess of one.

- **A** R-115-4 (Rebound)
- **B** R-521-1, 1 in. (11)
- C R-408-3 (Flipper) (4)
- D R-521-4, 2½ in. (2)
- E R-243, 5/16 in. (11)

OTHER PARTS

1 Arch Rail	M-1774
2 Rail Post	
3 Rail Post Cap	
Item 2, 3 illustrated, page	200
4 Bottom Arch	P-5871-52
5 Side Rail, right	CA-1208-33
6 Inside Rail	CA-1208-26
7 Side Rail, left	CA-1208-37
8 Ball Shooter Guide	P-6369-18
9 Rebound Assy	AS-493-6
Detailed, item 8, page 125	
10 Ball Gate Assy., right	A-1475-9
11 Top Plastics	M-1330-124
12 Light Shields (set)	A-2890-109
13 Plastic Guide (2)	C-694-5
14 Plastic Guide (2)	C-702-1
15 Guide Wire	M-121-61
16 Guide Wire (4)	M-121-24
17 Rollover Wire Assy. (2)	AS-2806
Detailed, item 13, page 140	6
18 Rollover Wire Assy. (2)	AS-2806-1
Detailed, item 20, page 146	6
Switch, items 17, 18	
19 Rollover Button (8)	C-387-6
Parts used with item 19:	
Switch	ASW-A1-4
Switch Plate	P-137-5
Switch Stop Bracket	P-126-562
20 Rollover Button (4)	C-900
Parts used with item 20:	
See item 11, page 147	
21 Mushroom Bumper (2)	AS-2291-2
Cap & Plunger, white	C-693-1
Eyelet	M-122-13
Post	C-617-8
Retaining Ring	P-2891-4
Rubber Ring	P-392
Spring, Compression	SP-200-162
Pal Nut for above	M-1314-2
Switch for above:	
see pages 25, 26	
22 Flipper & Shaft Assy	Δ\$.2214.24
Detailed with other Flipper	
page 175	detail,
23 Bumper Cap (2)	Δ-3713-17
Thumper Bumper detailed,	page 167
24 Plate (2)	
25 Plate (2)	P-5899-37
26 Flip Unit Assy	
Detailed, page 181	
27 Guide Wire (2)	M-121-32
2. 33.43 17113 (2)	

HOKUS POKUS Playfield Chart



RUBBER PARTS

Dimensions are inside diameters.

- A R-521-2, 11/2 in.
- B R-521-4, 2½ in.
- C R-521-5, 3 in.
- D R-406-3 (Flipper rubber)

OTHER PARTS

OI	HER PARIS	
1	Arch Rail	M-1774
2	Rail Post	C-907
3	Rail Post Cap	C-908
4	Bottom Arch	P-5871-50
5	Ball Shooter Guide	P-6359-18
6	Ball Gate, left	A-1475-10
7	Ball Gate, right	A-1475-9
8	Light Shield (set)	A-2890-114
9	Thumper Cap	A-3713-22
	Thumper Bumper detail pa	ge 167
10	Rollover Button	C-900
	Parts used with item 10:	
	see item 14, page 127	
11	Plastic Guide	C-693-1

12 Plastic Guide C-693-1
13 Spinner Gate AS-2250-38

 Spinner Assy
 A-3460-5

 Target Holder
 P-5867-10

 Washer
 P-801-583

 Wire
 M-1272-32

14 Spinner Gate Assy..... AS-2250-39 Same as item 13, above, reverse position

15 Target Assy...... AS-982-807 Same as item 22, page 137

16 Target Assy..... AS-982-752 Same as item 23, page 125

17 Rollover Assy...... AS-2806-1 Same as item 20, page 150

18 Rollover Assy...... AS-2806 Same as item 13, page 146

19 Rollover Assy AS-2806-2 Same as item 12, page 146

 20 Rollover Assy.
 AS-2806-23

 Bracket.
 P-6254-1

 Wire
 M-1336-23

 21 Ball Guide
 M-121-30

 22 Ball Guide
 M-121-18

23 Ball Guide M-121-18
24 Ball Guide M-121-44

25 Flipper & Shaft AS-2214-24 Detailed with Flippers,

 page 175
 M-121-46

 26 Ball Guide
 M-121-46

 27 Mini-Post
 AS-2836

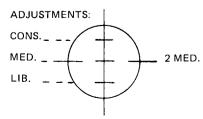
 See page 199

 28 Plastic Guide
 C-894-5

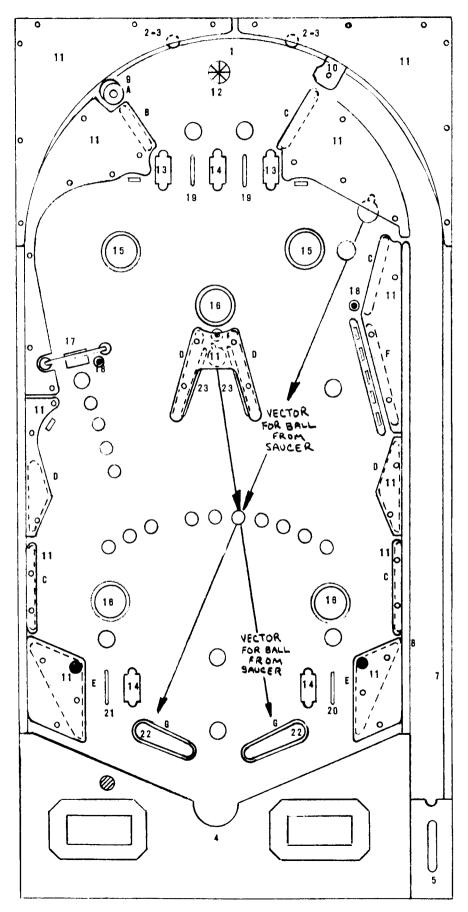
 29 Gate Wire
 M-1335-1

Free Gate Relay Assy. . . AS-2308-18 Single Relay (Playfield Panel), HOKUS POKUS, page 81

INDICATES MOVABLE POSTS FOR



OLD CHICAGO Playfield Chart



RUBBER PARTS

Dimensions are inside diameters. Numbers in parentheses indicate quantity used, if in excess of one.

- A R-115-4, Rebound
- **B** R-521-2, 1½ in.
- C R-521-3, 2 in. (4)
- D R-521-4, 2½ in. (4)
- **E** R-521-5, 3 in. (2)
- F R-521-6, 3½ in. (2) G R-406-3, Flipper (2)

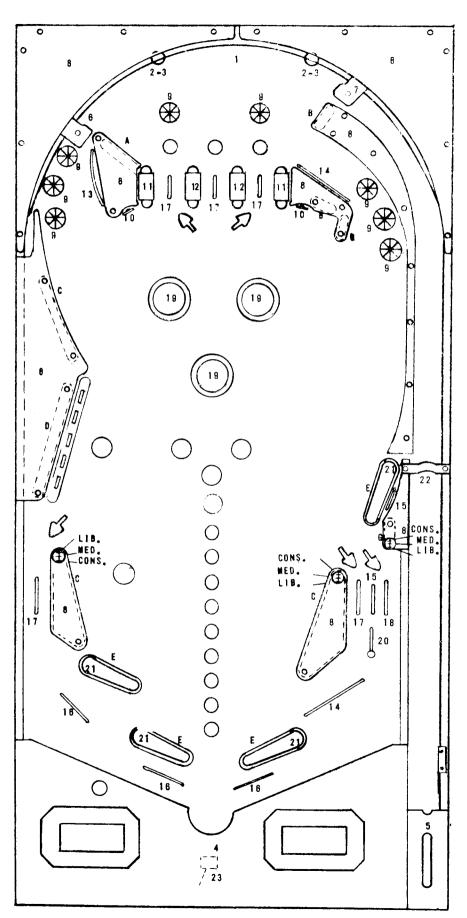
OTHER PARTS

3 4 5	Arch Rail	M-1774 C-907 C-908 P-5871-51 P-6359-17
	Rail, left	CA-1208-32
7		CA-1208-33 CA-1208-26
	Rail, inside	AS-493-6
9	Same as item 8, page 125	A3-453-0
10	Ball Gate	A-1475-9
	Light Shields, set	A-2890-115
	Rollover Button	C-900
	Rollover Switch	ASW-A1-122
13	Plastic Guide (2)	C-694-5
	Plastic Guide (3)	C-693-5
15	Thumper Bumper Cap (2)	A-3713-23
16	Thumper Bumper Cap (3)	A-3713-22
	Thumper Bumper detail, pa	
17	Spinner Gate	AS-2250-35
	Same as item 21, page 147	
•	Same as item 21, page 147 Spinner Units page 109	
	Same as item 21, page 147 Spinner Units page 109 Spinner Switch	ASW-A1-130
	Same as item 21, page 147 Spinner Units page 109 Spinner Switch Mini-Post	ASW-A1-130 AS-2836
18	Same as item 21, page 147 Spinner Units page 109 Spinner Switch Mini-Post See page 200	AS-2836
18	Same as item 21, page 147 Spinner Units page 109 Spinner Switch Mini-Post See page 200 Rollover Assy. (2)	
18 19	Same as item 21, page 147 Spinner Units page 109 Spinner Switch Mini-Post See page 200 Rollover Assy. (2) Same as item 13, page 146	AS-2836 AS-2806
18 19	Same as item 21, page 147 Spinner Units page 109 Spinner Switch Mini-Post See page 200 Rollover Assy. (2) Same as item 13, page 146 Rollover Assy	AS-2836 AS-2806 AS-2806-3
18 19	Same as item 21, page 147 Spinner Units page 109 Spinner Switch Mini-Post See page 200 Rollover Assy. (2) Same as item 13, page 146 Rollover Assy Bracket	AS-2836 AS-2806 AS-2806-3 P-6254-1
18 19 20	Same as item 21, page 147 Spinner Units page 109 Spinner Switch Mini-Post See page 200 Rollover Assy. (2) Same as item 13, page 146 Rollover Assy. Bracket	AS-2836 AS-2806 AS-2806-3 P-6254-1 M-1336-3
18 19 20	Same as item 21, page 147 Spinner Units page 109 Spinner Switch Mini-Post See page 200 Rollover Assy. (2) Same as item 13, page 146 Rollover Assy. Bracket Wire Rollover Assy.	AS-2836 AS-2806 AS-2806-3 P-6254-1
18 19 20 21	Same as item 21, page 147 Spinner Units page 109 Spinner Switch Mini-Post See page 200 Rollover Assy. (2) Same as item 13, page 146 Rollover Assy. Wire Rollover Assy. Same as item 12, page 153	AS-2836 AS-2806 AS-2806-3 P-6254-1 M-1336-3 AS-2806-2
18 19 20 21	Same as item 21, page 147 Spinner Units page 109 Spinner Switch Mini-Post See page 200 Rollover Assy. (2) Same as item 13, page 146 Rollover Assy. Bracket Wire Rollover Assy. Same as item 12, page 153 Flipper & Shaft (2)	AS-2836 AS-2806 AS-2806-3 P-6254-1 M-1336-3
18 19 20 21	Same as item 21, page 147 Spinner Units page 109 Spinner Switch Mini-Post See page 200 Rollover Assy. (2) Same as item 13, page 146 Rollover Assy. Wire Rollover Assy. Same as item 12, page 153	AS-2836 AS-2806 AS-2806-3 P-6254-1 M-1336-3 AS-2806-2

 INDICATES MOVABLE POST FOR SCORING ADJUSTMENT

LIB. - LIBERAL
MED. - MEDIUM
CONS. - CONSERVATIVE

CAPT. FANTASTIC Playfield Chart



RUBBER PARTS

Dimensions are inside diameter. Numbers in parentheses indicate quantity used, if in excess of one.

- A R-521-3, 2 in.
- B R-521-1, 1 in. (2)
- C R-521-4, 2½ in. (3)
- **D** R-521-5, 3 in. (2)
- E R-403-3, Flippers (4) F R-243, 5/16 in. (9)
- **G** R-521, 3/4 in. (2)

OTHER PARTS

2 3 4 5 6 7 8	Arch Rail	M-1774 C-907 C-908 P-5871-53 P6359-19 A1475-10 A-1475-9 A-2890-117 C-900
	see item 11, page 147	
10	Target Assy. (2)	AS-982-732
	Same as item 22, page 125	
11	Plastic Guide (2)	C-936-5
	Plastic Guide (2)	C-935-5
	Guide Wire	M-121-62
	Guide Wire (2)	M-121-30
	Guide Wire (2)	M-121-48
	Guide Wire (3)	M-121-53
17	Rollover Assy., (5)	AS-2806-1
	Same as item 20, page 150	
18	Rollover Assy	AS-2806-3
	Same as item 20, page 153	
19	Thumper Bumper Cap (3)	A-3713-26
	Thumper Bumper detail, pa	-
	Gate Wire	M-1335
21	Flipper & Shaft (4)	AS-2214-24
	Detailed with Flippers, pag	
	Hood Outh-la	
23	Rollover Assy., Outhole .	AS-2806-21
	Same as item 21, page 146	
	Switch used with item 23.	ASW-A1-113

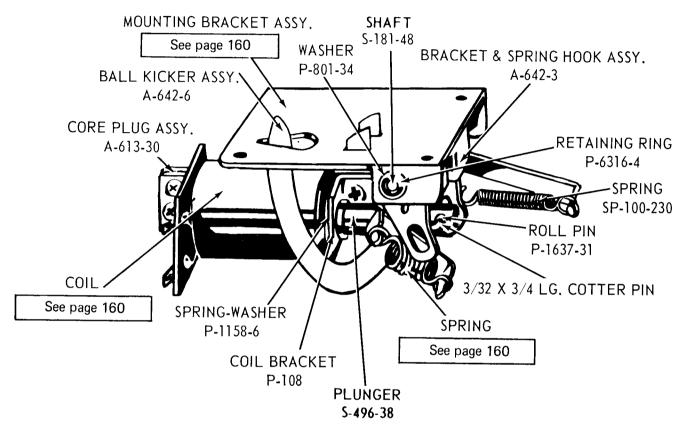
PLAYFIELD COMPONENTS

PLAYFIELD COMPONENTS

Alligator Unit See Ball Grabber Assy.	Kickback Assy
Automatic Ball Shooter	Ball Ejector Assys.
	Ball Shooter, Automatic
See Ball Shooter, Automatic	Slingshot Kicker & Coil Assys.
Ball Ejector Assys 159, 160	Miscellaneous Parts
ALSO SEE	Mushroom Bumper Assys.
Ball Return Kicker	· · · · · · · · · · · · · · · · · · ·
Ball Grabber Assy	See Bumper Assys., Mushroom Post Assys. Disappearing
Ball Return Kicker Assy.	Post Assys., Disappearing 184-186 ALSO SEE PAGE 201
See Ball Ejector Assys.	
Ball Shooter, Automatic	,,,,,,,,,,,,,,,,,,,,,,,,,,,,,,,,,,,,,,,
ALSO SEE PAGE 208	Rollover Button
Ball Trough Assys	Rollovers
Bumper Assys., Mushroom	Shooter Assy., Automatic
Bumper Assys., Standard	See Ball Shooter, Automatic
Bumper Assys., Thumper167-169	ALSO SEE PAGE
Disappearing Post Assys.	Slingshot Kicker & Coil Assys 187-190
See Post Assys., Disappearing	ALSO SEE
Drop Target Assys 171, 172	Kickback Assys.
ALSO SEE	Spinner Assys
Target Assys.	Standard Bumper Assy.
Ejector Assys.	See Bumper Assy., Standard
See Ball Ejector Assys.	Swivel Type Free Ball Gates 195, 196
Electronic Parts	ALSO SEE
See Page 204	3-Step Ball Escape Assy.
Flasher Target Assy 173	Target Assys 170
Flipper Units, related parts 175-180	ALSO SEE
Flip Unit Assys	Drop Target Assys.
Free Ball Gates	Flasher Target Assys.
See Swivel Type Free Ball Gates	3-Step Ball Escape Assy 197, 198
ALSO SEE PLAYFIELD CHARTS, PAGE 124	Thumper Bumper Assys.
Grabber Assy.	See Bumper Assys., Thumper
See Ball Grabber Assy.	Trough Assys., Ball
•	See Ball Trough Assys.
	•

BALL-EJECTOR ASSYS.

ALSO SEE BALL RETURN KICKER EJECTOR ASSYS., PAGE 163



SCREWS

Order screws by name or description with reference to (a) name of game, (b) location of Ball Ejector Assy. on playfield, (c) part screw secures.

BALL-EJECTOR ASSYS.

SKYROCKET

through* MARINER
Ball Return AS-428-30
As illustrated, page 159, excepting
Coil
Mounting Bracket Assy A-643-9
Spring (Ball Kicker Assy.) SP-199-27
Skill Kickout
As illustrated, page 159, excepting
Coil
Mounting Bracket Assy A-643-7
Spring (Ball Kicker Assv.) SP-199-11

AA A DIMED

FIREBALL

EL TORO

Ball Return	
Ball Return Kicker	AS-2694
As illustrated, page	163

LITTLE JOE

Same as in FIREBALL

SPACE TIME

through* TIME ZONF

anough serves
Ball Return
Ball Return Kicker AS-2694
As illustrated, page 163
Skill Kickout
As illustrated, page 159, excepting
Coil
Mounting Bracket Assy A-643-7
Spring (Ball Kicker Assy.) SP-199-11

NIP-IT

Same as in FIREBALL

HI-LO ACE

through BIG SHOW

Same as in EL TORO

CHAMP

Same as in FIREBALL

TWIN WIN

Ball Return Automatic Ball Shooter AS-1566-25 As described, page 164
Skill Kickout
Yellow Player
Same as Skill Kickout,
FIREBALL
Green Player AS-428-33
As illustrated, page 159, excepting
Ball Kicker Assy A-642-8
Bracket & Spring Hook A-642-7
Coil
Mounting Bracket A-643-11
Spring (Ball Kicker) SP-199-11

SKY KINGS

through* FLICKER

Same as in FIREBALL	
Ball Return Switch	ASW-A1-113

AIR ACES

Ball Return
Ball Return Kicker AS-2694
As illustrated, page 163
Ball Return Switch ASW-A1-113
Skill Kickout
Double Bonus AS-428-28
Same as Skill Kickout, FIREBALL
Extra Ball
Same as Double Bonus

KNOCKOUT, WIZARD

Same as in FIREBALL

HI-DEAL

Ball Return
Ball Return Kicker AS-2694-1
As described, page 163
Ball Return Switch ASW-A1-113
Skill Kickout
As illustrated, page 159, with
Coil
Mounting Bracket Assy A-643-7
Spring (Ball Kicker Assy.) SP-199-11

BOW AND ARROW

Same as in HI-DEAL, except

Skill Kickout (2 USED) AS-428-35

As described under HI-DEAL

FLIP FLOP

Same as in HI-DEAL, except
Skill Kickout
LEFT AS-428-35
As described under HI-DEAL
RIGHT AS-428-36
Same as AS-428-35, above,
except
Ball Kicker Assy A-642-8
Bracket & Spring Hook Assy, A-642-7
Mounting Bracket Assy A-643-11

HOKUS POKUS

Ball Return	
Ball Return Kicker	AS-2694-
As described, page 163	

OLD CHICAGO

Ball Return
Same as in HOKUS POKUS
Skill Kickout AS-428-36
Same as Skill Kickout, RIGHT,
FLIP FLOP

CAPT. FANTASTIC

Same as in OLD CHICAGO

CONTINUED
ON
NEXT PAGE

*See chronological list of games, pages 1, 2.

ALLIGATOR BUTTON ALLIGATOR COVER SAME AS FLIPPER BUTTON PAGE 175 M-1639-1 (0 **6** (5 (4) BALL GRABBER ASSY. AS-2743 Œ **(29)** (2) 0 0 **(%)** R (8) (3) (8) ⑸ (2)

WHEN ORDERING PART, SPECIFY PART NO. AND NAME OF GAME

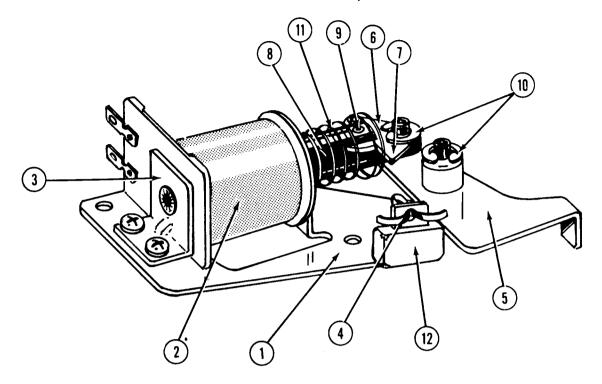
BALL GRABBER ASSY. AS-2743

Θ	Solenoid E-184-276 SECURED TO	©	Bearing Bracket & Stud Assy. (2 used)	(29) Bolster Plate (2 used) P-6668-3 SECURED TO ITEM 26, ABOVE,
	BY A Lockwasher, External M-1700		BY 3 OF EACH FASTENER WHICH SECURES ITEM 11, ABOVE	4 Lockwasher, internal M-1701-8 4 Nut N-00832-21
	4 Nut	(10)	Grab Arm Bracket & Hub Assy. Visibile IN SKETCH	2 ScrewMSPF-0083.
0	Pin, Link S-739-208	6	Grab Arm Bracket & Hub Assv.	Not all visible in sketch Notiner (6 used)
(e)	Split Spacer NOT VISIBLE IN SKETCH		ON OPPOSITE SIDE OF ASSY. FROM ITEM 16, ABOVE A:3572-1	Retaining Ring IDENTIFIED BY DIAMETER OF SHAFT
(ENCASES ITEM 2, above M 1481-42	(18)	Bushing, Nylon S-231-787	FOR WHICH EACH RING IS DESIGNED 3/32 in. (1 used) P-6316-1
₹ (Link (4 used) P-1973-299	(E)	Spring, Torsion SP-256	1/8 in, (1 used) P · 2891-2 3/16 in, (18 used) P · 6316-4
(a)	Pin, Pivot	8	Spring, Extension NOT VISIBLE IN SKETCH	1/4 in, (2 used) P-6316-6 Washer 5/8 in, dia, (2 used) P-801-514
©	Grommet (4 used) NOT VISIBLE IN SKETCH	,	ATTACHED TO UNDER SIDE OF ITEM 14, ABOVE SP-100-306	11/16 in. dia. (2 used) P-801-581 Plain (4 used) PW-008-12
	ENCASE ITEM 6, ABOVE R-111-40	©	Pin, Guide (2 used) S-739-196	
®	Pivot Arm & Stud Assy. VISIBLE IN SKETCH A-3576-3	63	Cam & Stud Assy A:3573	
6	ASSY	8	Ball Grab Arm	
(2)	Roller (2 used)S-2087		2 Screw, Torq Patch, Hexagon Head, Slotted,	
Ξ	Bracket, Pivot P-7812	(No. 6-32 x 3/8	
	SECURED 10 SOLENOID BRACKET ØY	8	Mounting Bracket & Stud Assy	
	4 Curwagner, Carenaga N 7/20212 4 Nut		BT MEANS USED TO SECURE ITEM 11, ABOVE	
62	Bracket, Solenoid	69	Plug Bumper (6 used) R-231-14	
9	Switch & Bracket Assy AS-982-892 Bracket	8	Bracket, Mounting (2 used) P-6665-326 SECURED TO ITEM 24, ABOVE, BY MEANS USED TO SECURE ITEM 11, ABOVE	
	Switch	69 68	Grommet (4 used)	
4	Carriage P.7811)	NOT VISIBLE IN SKETCH INSIDE OF ITEM 27, ABOVE S-231-658	

WHEN ORDERING PART, SPECIFY PART NO. AND NAME OF GAME

BALL-RETURN KICKER ASSYS.

ALSO SEE BALL-EJECTOR ASSYS., PAGE 159



	REBALL to * WIZARD sillustrated above	AS-2694
1.	Base Plate Assy	A-3546
2.		
	Core Plug Assy	
J.	SECURED TO BASE PLA	
	BY 2 SCREWS, SWAGE F	
	PAN HEAD,	Ottivi,
	No. 8 x 3/8 in S	ES-832-06-P12
A	Cotter Pin	
4. 5.		
	Kicker Arm Assy	
6.	Plunger & Link Assy	A3-2000
7.	Link	P-/3/3
8.		5-490-190 D 1007 F0
9.	Roll Pin	
10.	Retaining Ring	. P-6316-5
11.	Spring, Compression	. SP-200-185
12.	Striker Ring	. C-838
	-DEAL, later games*	. AS-2694-1
2.	Coil	. AP-25-850
3.	Core Plug Assy	. A-613-89
	Cotter Pin	
	Fishpaper (added)	
	Spring, Compression	

^{*}See list of games, pages 1, 2

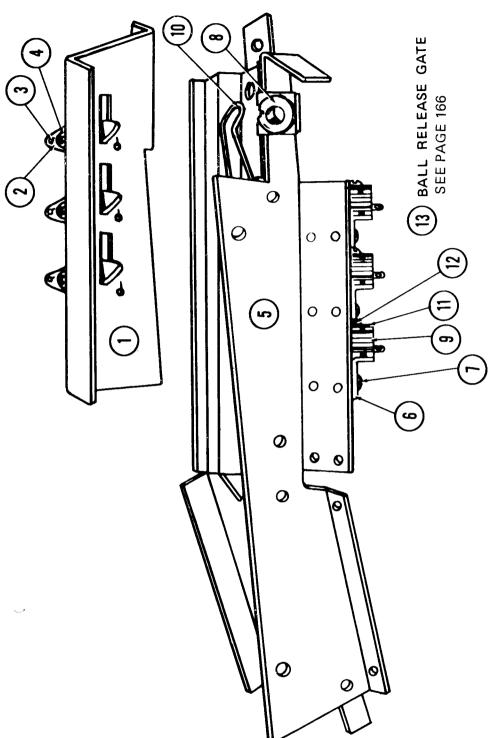
AUTOMATIC BALL-SHOOTER AS-1566-25

Similar to Ball Return Kicker on page 163 with Bracket, Coil..... P-108-35 SECURED TO P-3662-6 BY 2 SCREW, PARKER KALON, SWAGE FORM SFPR-00832-1106 SECURED TO P-3662-6 IN SAME MANNER AS P-108-35 Spring, Compression SP-200-19 Kicker Arm Assy A-1875-6 **SECURED TO S-496-119** BY ROLL PIN P-1637-30 SECURED TO P-3662-6 BY ELASTIC STOP NUT M-319-2 STUD S-1784-2

SHOOTER BUTTON

Same as Flipper Button, page 175, excepting

BALL TROUGH & RETAINER ASSYS. ILLUSTRATIONS SLIGHTLY LESS THAN ACTUAL SIZE



SINGLE BALL TROUGH

Ball Trough Assy, illustrated above is used in games requiring more than one ball. Order ball Return Trough components for other games by name or description, specifying name of game.

INDEX TO ABOVE ASSYS.

Items 1 through 4 constitute BALL RETAINER ASSY.	Items 5 through 12 constitute BALL TROUGH ASSY.
FOUR MILLION B.C., FIREBALL AS-2585	FOUR MILLION B.C. AS-2412
(1)Ball Trough Cover Assy.	RIP-ITAS-2412
-2585-1	N AS-2412-2 IN AS-2412-3
Z Pawi IN both Assys	
(3)Spring, Torsion IN both Assys	o Bracker, Switch
(4)Retaining Ring IN both Assys	(V) Bracket Screw

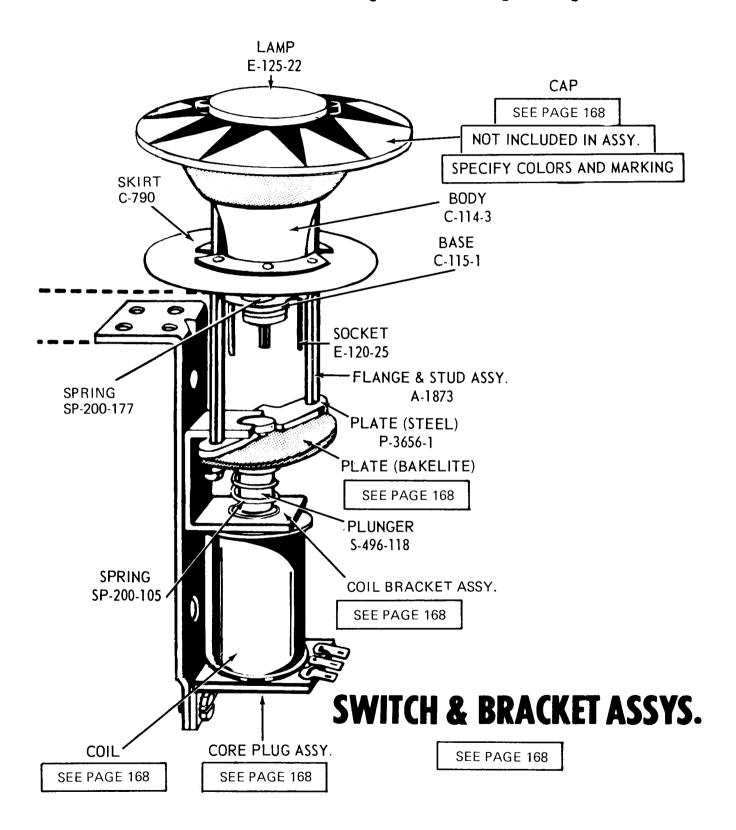
Items 5 through 12 constitute	
BALL TROUGH ASSY.	
FOUR MILLION B.C.	
FIREBALLAS-2412-3	
NIP.ITAS-2412-4	
(5)Ball Trough Assy.	FOUR MILLION B.C.
IN AS-2412-2AS-2896-6	FIREBALL
:	NP-IT
IN AS-2412-4 AS-2896-9	Ball Gate
(6) Bracket, Switch	Ball Gate Coil Bracket Assv.
IN all 3 Assys	As illustrated, page 195, exce
(7) Bracket Screw	Base Plate
(8)Nyliner	Coil
IN all 3 Assys	Lever Arm Assv.
(9)Switch	Spring
IN all 3 Assys	FOUR MILLION B.C.
(10) Switch Actuator	FIRE BALL
IN all 3 Assys	Switch & Bracket Assv.
(11) Switch Plate	Bracket
IN all 3 Assys	Switch
(12) Switch Screw	Switch Plate
IN all 3 Assys	Switch Screw
(3) SEE LISTING AT RIGHT	NIP-IT

BALL RELEASE GATE USED WITH ABOVE ASSYS.

A-3110	AS-1587-73		P-3691-21		A-1889-7	SP-240-3			AS-982-863	P-126-632	ASW-A2X-7	P-137-5			AS-982-971		
:	:		:	:	:					:	- :	:	:		:		
:	:		:	:	:				:	:	:	:	:				
-	٠					•											
:	:		:	:	:	:			:	:	:	:	:		:		
	٠				•	•							•				
	:			- :	:	÷			:	:	:	:	:				
:	:		:	:	:	:			•	٠	•	•	:		•		
٠			٠														
:	:	ı		:	:	:			:	·	:		:		:		σ
•	Ball Gate Coil Bracket Assy	As illustrated, page 195, except		Coil	Lever Arm Assy	:				•	•	•	Switch Screw		Switch & Bracket Assy		with position of Switch reversed
:	×	ÿ	÷	:	:	:			÷		:		:		:	a)	ē
:	SS	ô	:	:	:	:			•		:	:	:		:	2	é
٠	⋖	ď	٠	•	٠	Spring			Switch & Bracket Assy.	Bracket	Switch	Switch Plate			٠.	ā	-
:	늄	6	:	:	:	:			જુ	:	:	:	:		જુ	ø	ż
•	×	~		•	٠	•	Q		Š	٠	•	٠			Ş	53	-
:	ĕ	ğ	:	:	×	:	αj			:	:	:			Ę.	õ	ŝ
:	ã	ğ	:	:	SS	:	Z		š	:	•	•	٠.		å	Ċ	Ť
	Ξ	'n			⋖		0		ä			ø	3		S	98	-
•	8	ğ	ø	:	٤	÷	_	٠,	m			at	- 2		m	Ś	ō
a	ē	ā	Base Plate	٠	Ξ	•	_	I	-×	ı,		۵	κ̈		-74	⋖	Ξ
at	at	st	₫		_	6	Σ	⋖	~	ê	ť	뜌	ť		80	S	o
Ball Gate	G	≟	se	=	٧e	÷	œ	ш,	Š	ac_	Ë.	Ĕ.	. <u>Ľ</u>	-	ਹ	Φ	Ω
፷	₹		3a	2	ō	ğ	5	Ä	₹	3,5	3	3	3	7	₹	Ē	÷
ĕ	ä	۹		_	_	O)	FOUR MILLION B.C.	FIRE BALL	Š		0)	U)	0)	NIP-IT	Ś	Same as AS-982-863, above,	3
							ш,	ш						2			

WHEN ORDERING PART, SPECIFY PART NO. AND NAME OF GAME

THUMPER BUMPER ASSYS. (Above Playfield) COIL & BRACKET ASSYS. (Below Playfield)



THUMPER BUMPER VARIATIONS

HOW TO REMOVE OR INSTALL THUMPER BUMPER

To remove Thumper Bumper, first elevate Playfield Panel and unsolder and straighten terminals of Lamp Socket E-120-25 to permit passage through Playfield.

Then remove Nuts at end of Studs on Flange & Stud Assy. A-1873.

Remove Cap for access to Wood Screws which secure Thumper Bumper to top of Panel. When Screws are removed, entire Thumper Bumper may be lifted from Panel.

(Be careful that parts assembled to Flange & Stud Assy. do not become disassembled.)

To install new Thumper Bumper, follow above instructions in reverse order.

After installation, check and adjust Bumper Scoring Switch. Blade which contacts Pin in Base C-115-1 should be just touching Pin without excessive pressure. Gap between switchpoints should be approximately 1/32 in.

FASTENERS

Order nuts, screws, washers by name or description with reference to (a) name of game, (b) name or part number of Assy., (c) part fastener secures.

SKYROCKET

As illustrated, page 167, with	
Cap,	
Blue	C-719-16
Red	C-719-12
Coil & Bracket Assy	AS-1567-11
As illustrated, page 167, exce	ept
Coil	A-25-1000
Coil Bracket	P-3657-1
Core Plug Assy	A-613-88
Plate, Bakelite	P-3656
Switch & Bracket Assy. (3)	AS-982-780
Bracket	P-126-29
Plate	P-126-154
Switch	ASW-A110-1
Switch Plate	P-137-5

FOUR MILLION B.C.

Same as SKYROCKET, except	ing
Cap,	
Blue	C-719-16
Green	C-719-13
Red	

EXPRESSWAY

Same as SKYRO	OCKET, excepting	
Сар,		
Green		3

SEA RAY

MARINER Same as SKYROCKET, excepting

		-		_	_			•		•	-
Cap,											
Blue											C-719-16
Red											. C-719-12

FIREBALL

Same as S	K 1	r	ı	,,	· I	_	ŀ	, •	;x	C	ŧΡ	ting
Cap,												
Blue												C-719-16
Yellow												. C-719-17

EL TORO

Same as EXPRESSWAY

LITTLE JOE

Same as SKYROCKET, excep	t
Cap,	
Red	C-719-12
Yellow	C-719-17
Switch & Bracket Assy. (4)	
As detailed under SKYBOCI	

SPACE TIME

same as	L	11	JE, exc	epting
Cap.				
			 	C-719-16
Red			 	C-719-12

MONTE CARLO

Same as FIREBALL

ODDS & EVENS

Same as SEA RAY

TIME ZONE

Same as SPACE TIME

NIP-IT

Same as LITTLE JOE

HI-LO ACE

ame as LITTLE JUE,	excepting
Cap Assy.,	
Blue	A-3713-11
Yellow	A-3713-12

CIRCUS

BIG SHOW

Same as SKYROCKET, excepting	
Cap Assy., Green A-3	713-15
Also see Bumper Cap Assys.,	
items 12 14 page 137	

CHAMP

through. SKY KINGS

Same as SKYROCKET, excep	t
CAP,	
Green	A-3713-8
Yellow	A-3713-12
Switch & Bracket Assy. (2)	AS-782-780
As detailed under SKYROCI	

AMIGO

Same as SKYRC	CRET, excepting	
Cap Assy.		
Blue	A-3713-1	1
	A-3713-1	

DELTA QUEEN

Camp on CV	YROCKET, ex	contina
Same as Six	I NOCKLI, 6	
Can Aces	Rlug	Δ-3713-11

ROGO

Same as	s (2	A	MF	, ε	xc	epi	ting	,		
Cap A	SS	у.	,								
Blue										A-3713-7	
Red										A-3713-1	1

CONTINUED ON NEXT PAGE

*See chronological list of games, pages 1, 2.

THUMPER BUMPER VARIATIONS

BON VOYAGE

Same as in CHAMP

BOOMERANG

FLICKER

AIR ACES

Same as CHAMP except

Cap Assy. (2 used) A-3713-16

KNOCKOUT

 Same as CHAMP, except

 Cap Assy.

 Green
 A-3713-8

 Red
 A-3713-7

WIZARD

Same as in SKYROCKET, except

HI-DEAL

Plate, Bakelite P-3656 Spring, Compression SP-200-196

D.C. COMPONENTS
Attached to underside of Playfield,
directly adjacent to Flippers,
purpose of D.C. components
is to convert power to operate
Thumper Bumpers and Slingshot Kickers,
from Alternating Current
to Direct Current

greatly adding to force of action.

D.C. components are:

As illustrated, page 167

 Fuse Block
 E-148

 Switch & Bracket Assy.
 AS-982-1088

 Bracket
 P-126-727

 Switch
 ASW-A110-4

 Switch Plate,

BOW AND ARROW

 Same as in HI-DEAL, except

 Cap Assy.

 A
 A-3713-1

 B
 A-3713-2

 C
 A-3713-3

 D
 A-3713-4

 Diode (4)
 E-587-16

 Switch & Bracket Assy. (4)
 AS-982-1088

 As detailed under HI-DE ΔI

FLIP-FLOP

 Same as in HI-DEAL, except

 Cap Assy. (2)
 A-3713-17

 Diode (2)
 E-587-16

 Switch & Bracket Assy. (2)
 AS-982-1088

 As detailed under HI-DEAL

HOKUS POKUS

 Same as in HI-DEAL. except

 Cap Assy. (2)
 A-3713-22

 Diode (2)
 E-587-16

 Switch & Bracket Assy. (2)
 AS-982-1088

 As detailed under HI-DEAL

OLD CHICAGO

CAPT. FANTASTIC

 Same as in HI-DEAL, except

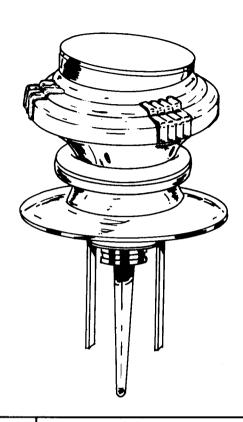
 Cap Assy. (3)
 A-3713-26

 Diode (3)
 E-587-16

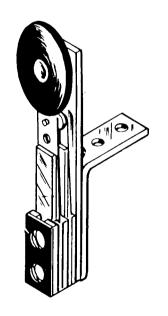
 Switch & Bracket Assy. (3)
 AS-982-1088

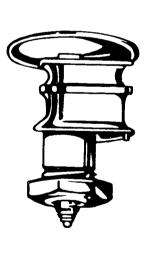
 As detailed under HI-DEAL

BUMPER ASSY. AS-2222-5



TARGET ASSYS. MUSHROOM BUMPER ASSYS.





For details of above 3 Assys. see Playfield Charts commencing page 124

WHEN ORDERING PART, SPECIFY PART NO. AND NAME OF GAME

3 (E) 0 (E) 0 0 8 0 0 DROP TARGET ASSY. ILLUSTRATION SLIGHTLY LESS THAN ACTUAL SIZE 010 @ @ (2) **(E)** (2) 0 (5) (1)

INDEX TO ILLUSTRATION, PAGE 271

AIR ACES

ET ASSY AS-2795-9	USTRATED ABOVE
OP TARGET	LLUSTRATI
SR0	SI

(1) Coil, Reset

(5) Link	BY PLAIN WASHER PW-250-12	AND RETAINING RING P-6316-6	_	SECURED TO SHAFT	BY 2 SET SCREW M-1369-6	
<u>(</u>			©)		٠

1 Items 1 through 6 are duplicated at opposite end	② Reset Arm	(g) ShaftS-739-20	(9) End Plate, Left	(10) End Plate, Right P-1369	
4 70					

Z Reset Arm P-1440-9	(8) Shaft	(9) End Plate, Left P-1369-1	(10) End Plate, Right P-1369	(1) Spring Bracket P-1350-9	SECURED TO END PLATES	DV 2 CCDEW CEDD-00822-1104
----------------------	-----------	------------------------------	------------------------------	-----------------------------	-----------------------	----------------------------

,	BY 2 SCREW SFPP-00832-1104
(2)	Side Plate P-1445-9
)	SECURED TO END PLATES
(BY 2 SCREW SFPP-00832-1104
E	Bottom Plate 9-1501-9
ı	SECURED TO END PLATES
	AND SIDE PLATE

	יייר אייר חסוס טווא
	BY 6 SCREW SFPP-00832-1104
4	Latch Plate
)	SECURED TO SIDE PLATE
	BY 4 SCREW . SFPP-00832-1104
(E)	(15) Mounting Bracket (4) P-126-709
)	EACH SECURED TO SIDE PLATE
	BY 2 SCREW TTPP-00540-1104

#011-70000-1110 . WHILL-00005-1104	(15) Mounting Bracket (4) P-126-709	EACH SECURED TO SIDE PLATE	BY 2 SCREW TTPP-00540-1104	(6) Target Assy. (9) A-3773	EACH SECURED TO LINK	BY RETAINING RING . P-6316-6	AND SHOULDER STUD S-458-27	
------------------------------------	-------------------------------------	----------------------------	----------------------------	-----------------------------	----------------------	------------------------------	----------------------------	--

AIR ACES

DROP TARGET ASSY..... AS-2795-9 CONTINUED

CAPT. FANTASTIC

DROP TARGET ASSY.....AS-2795-51

-	`′
בורכי ופוכי בפוריים	ď
-	
•	-
٠	•
٠	•
٠	:
•	
	:
•	
,	
'n	
-	>
	Assy
3	Ä
•	ч.
-	+
-	arget
3	Ō
-	ē
ī	ř.
•	•
_	
2	©
כי	に
-	$\overline{}$

OLD CHICAGO

3/32 in. air gap required between each of 20 Switches

and adjacent Plates

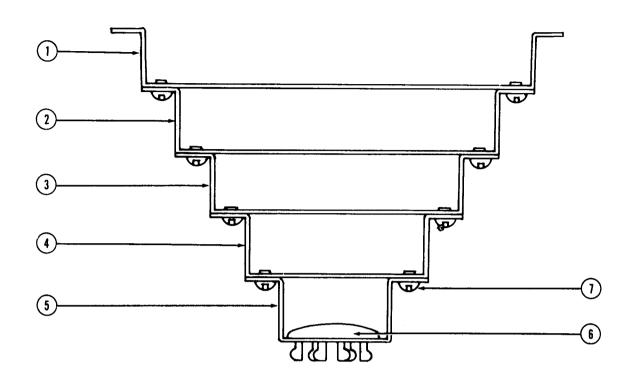
IMPORTANT NOTE

DROP TARGET ASSY AS-2795-5	Same as AS-2795-9, AIR ACES, except	quantity of some parts reduced	by reduction in quantity of Target Assys.
Same as AS-2795-9, AIR ACES, except quantity of some parts reduced by reduction in quantity of Target Assys.	quantity of some parts reduced by reduction in quantity of Target Assys.	by reduction in quantity of Target Assys.	

position of the first of the control) Coil, Reset) Reset Arm P-1440-5) Shaft) End Plate, Left P-1369-2) Spring Bracket P-1350-5) Side Plate) Bottom Plate 501-5	\ Latch Plate P-1370-5	
,(5)	D	(10)	<u>ල</u>	Ξ	(13	(E)	(4))

WHEN ORDERING PART, SPECIFY PART NO. AND NAME OF GAME

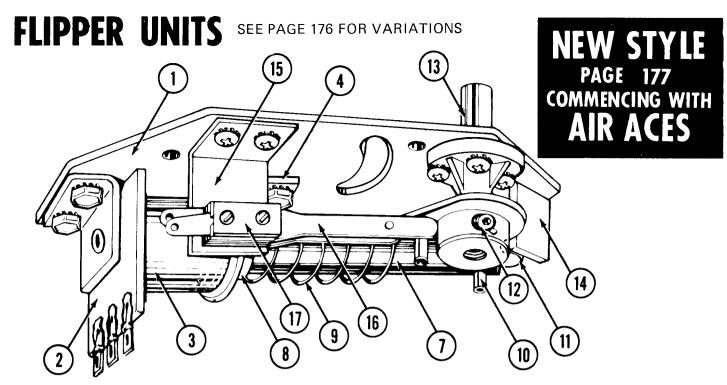
FLASHER TARGET ASSY. AS-2693-1



Ta	rget Bracket,	
1	Yellow (1000)	P-7641-13
2	Red (2000)	P-7641-12
3	Blue (3000)	P-7641-10
4	Green (4000)	P-7641-11
⑤	Red	P-7641-14
(6) Но	ole Plug, White (5000)	C-776-2
(7)Sc	rew, Sheet Metal,	
	Type Z, Zinc Plated,	
	No. 6 x 3/16 in. long	
	(20 used)	CM7 C 2 E 4 4

NOT ILLUSTRATED

USED WITH, NOT INCLUDED IN ASSY. 1) Playfield Window M-1499 12) Window Gasket M-1398

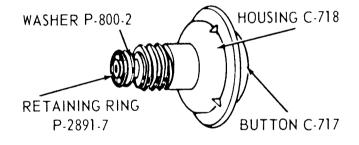


FLIPPER & PIN ASSYS.

SEE PAGE 176 FOR VARIATIONS

FLIPPER ARM ASSY. PAGE 176 SCREW, NO. 6, ½IN. LONG, SHAKEPROOF, TYPE 25, SELF-TAPPING, CADMIUM PLATED

FLIPPER BUTTON



FLIPPER BUTTON, PARTS	RELATED TO
Pal Nut	M-1314-2
Switch	
SKYROCKET, FOUR MIL	LION B.C.
Left Button	. ASW-A-1010
Right Button	. ASW-A-10-3
EXPRESSWAY, later games	
through CHAMP	
Left Button	. ASW-A-1010-1
Right Button	. ASW-A-10-22
TWIN WIN	
Left Button	ASW-1110
Right Button	ASW-1010-1
SKY KINGS, later games*	
through WIZARD	
left Button	ASW-A-1010-2
Right Button	ASW-A-10-27
Switch Plate,	
Flat, (2)	P-126-155
Spring (2)	P-137-5
HI-DEAL, later games*	
See listings, page 176	
commencing with HI-DEAL	

RUBBER RINGS

SEE PLAYFIELD CHARTS COMMENCING PAGE 185

*See chronological list of games, pages 1, 2.

commencing with HI-DEAL

----INDEX TO ILLUSTRATION, PAGE 175

(1)	Base Plate	(7)
_	Left P-3691-18	(8)
	Right P-3691-19	(9)
(2)	Core Plug Assy A-613-67	(10)
~	SECURED BY	(11)
	Lockscrew (2)LS-832-5-810	_
(3)	Coil	_
_	See Game Listings below	(12)
(4)	Coil Bracket P-108-53	
_	SECURED BY	(13)
	Lockscrew (2)LS-832-5-810	_

\bigcirc	Plunger S-496-167	
(8)	Guide Ring (not visible). C-342	
9	Spring, Compression SP-240	
(1 <u>0</u>)	Roll Pin P-1637-1	
⋧⋨	Ι Δ Δ	

12 Set Screw (2)

14)	Stop Bracket P-6256
_	SECURED BY
	Lockscrew (2)LS-832-5-810
(15)	Switch Bracket P-126-559
	SECURED BY
	Lockscrew (2) LS-632-3-511
(16)	Switch ASW-A20-1
\circ	SECURED BY
	Screw (2) MS-540-7-110

(17) Switch Plate (Spring) . . . P-137-5

FLIPPER UNITS

SKYROCKET

Flipper & Pin Assy. (2) AS-2214-19 As illustrated, page 175, with
Flipper
Flipper Arm Assy A-2747-6
Flipper Unit,
Left AS-1587-72
Right
As illustrated, page 175, with
Coil AF-26-750/31-900
Set Screw M-1369

FOUR MILLION B.C.

Flipper & Pin Assy.
Left AS-2214-7
As illustrated, page 175, with
Flipper C-609-5
Flipper Arm Assy A-2747-4
Right
Same as AS-2214-7, above, with
Flipper
Flipper Unit (Flipper Zipper)
See page 179
Switch & Bracket Assy AS-982-588
Bracket
Switch,
LISTED FROM
SWITCH PLATE END
OF STACK
Top ASW-A2-39
Bottom ASW-A11-3
Switch Plate (Spring) P-137-5
Switch Screw (2) MS-540-20-510

EXPRESSWAY

Same as in SKYROCKET

SEA RAY

Same as in SKY ROCKET, excepting
Flipper Unit,
Left
Right
As illustrated, page 175, with
Coil AF-26-650/30-1200
Set Screw (2) M-1590

MARINER

Same	as in	SEAF	₹ΑΥ,	with
Coil				AF-26-600/31-1000

FIREBALL

Same as FOUR MILLION B.C., with Switch & Bracket Assy AS-982-894 Same as AS-982-588,
Same as AS-302-300,
FOUR MILLION B.C. excepting
Switch,
Top ASW-A2-50
Middle ASW-A2-39
Bottom ASW-A11-3
Switch Screw (2) MS-540-24-510

EL TORO

Same as in SKYROCKET

LITTLE JOE SPACE TIME

Same as in SEA RAY

MONTE CARLO

Same as SKYROCKET, excepting

Same as services and a service and a service as a service
Flipper Units
Left
Right
As illustrated, page 175, with
Coil AF-25-600/28-800
Set Screw

ODDS & EVENS TIME ZONE

Same as in SEA RAY

NIP-II

Same as FOUR MILLION B.C., with
Switch & Bracket Assy AS-982-972
Same as AS-982-588,
FOUR MILLION B.C., with
Switch,
Top ASW-A2-50
Middle ASW-A1-109
Bottom
Switch Screw (2) MS-540-18-110

HI-LO ACE

Same as SEA RAY

CIRCUS

through* CHAMP

TWIN WIN

Lower Flippers
Same as in MONTE CARLO
Upper Flippers
Same as in SEA RAY

SKY KINGS

through* **FLICKER**Same as in MONTE CARLO

CONTINUED ON NEXT PAGE

*See chronological list of games, pages 1, 2.

FLIPPER UNITS

AIR ACES

Bottom Flippers

LEFT
Base Plate Assy AS-1587-87
Bracket P-6264-117
Coil AF-25600-800
Core Plug Assy A-613-67
Screw (4) SFPP-00832-1106
Solenoid bracket P-108-3
Bearing
Flipper Pin Assy AS-2214-21
Arm Assy
Flipper
Screw SYPB-00600-1108
Lever Arm Assy A-3711-1
Plunger-Link Assy A-3714
Set Screw (2) M-1369
Spring, Compression SP-200-185
Stop Bracket P-6665-409
Switch Bracket Assy AS-982-1041
Bracket P-126-408
Screw (2) MSSR-00540-1107
Switch ASW-A20-23
Switch Plate P-137-5
RIGHT
Same as LEFT, except
Lever Arm Assy A-3711
Switch-Bracket Assy AS-982-1040
Same as AS-982-1041,
LEFT, above,
with Switch position reversed
Top Flippers
LEFT
Same as Bottom Flippers,
LEFT, except
Flipper-Pin Assy AS-2214-23
Arm Assy A-2747-10
Flipper Assy A-3739
ScrewSYPB-00600-1108
RIGHT
Same as Bottom Flippers,
RIGHT, except
Flipper-Pin AssyAS-2214-22
Same as AS-2214-23,
LEFT, above, except
Flipper Assy A-3739-1

KNOCKOUT, WIZARD

Same as AIR ACES,
Bottom Flippers



HI-DEAL

BOW AND ARROW

Flipper & Shaft Assy. (2) AS-2214-24
Similar to illustration, page 175, with
Flipper
Flipper Arm Assy A-2747-11
Flipper Assy.
Left Flipper AS-1587-88
Right Flipper AS-1587-89
As illustrated, page 178,
with differences between Left, Right
called out in listing
Flipper Button Components (2 sets)
NO ASSY. NUMBER
Button
Button Housing (plastic) C-904
Mounting Plate P-1556
Switch (2) ASW-A10-41
Switch Plate (2) P-137-5
(9) Switch & Bracket Assy. (4) . AS-982-1051
Bracket P-126-471
Switch ASW-A10-40
Switch Plate P-137-5
Switch Screw (2) MSSR-00540-1108

FLIP FLOP

HOKUS POKUS

Same as HI-DEAL

OLD CHICAGO

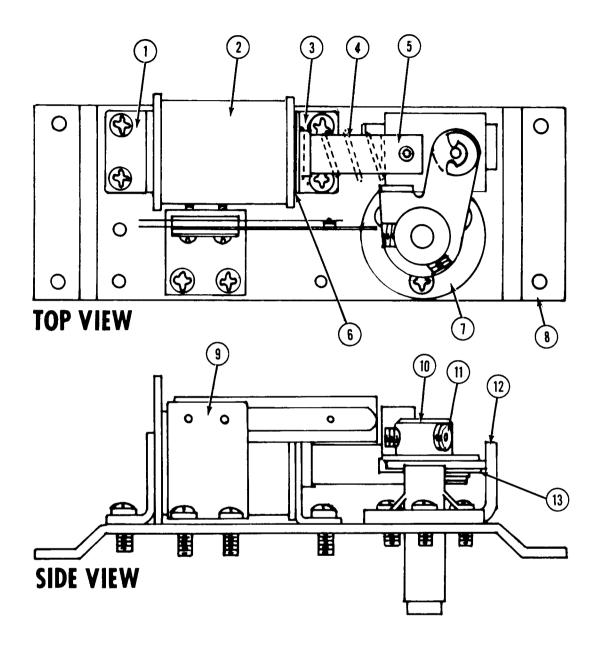
Same as HI-DEAL, without Switch & Bracket Assy.

CAPT. FANTASTIC

Same as HI-DEAL with added Flipper Units, Upper
LEFT AS-1586-98
RIGHT AS-1857-97
As illustrated, page 178, with
(9) Switch & Bracket Assy.
LEFT AS-982-1115
Same as item 9, page 178, with
added
Switch (Make) ASW-A10-45
RIGHT AS-982-1116
Same as AS-982-1115, above,
with position of Bracket reversed
(11) Lever Arm Assy.,
LEFT A-3711-3
RIGHT

*See chronological list of games, page 6.

FLIPPER UNITS (NEW)

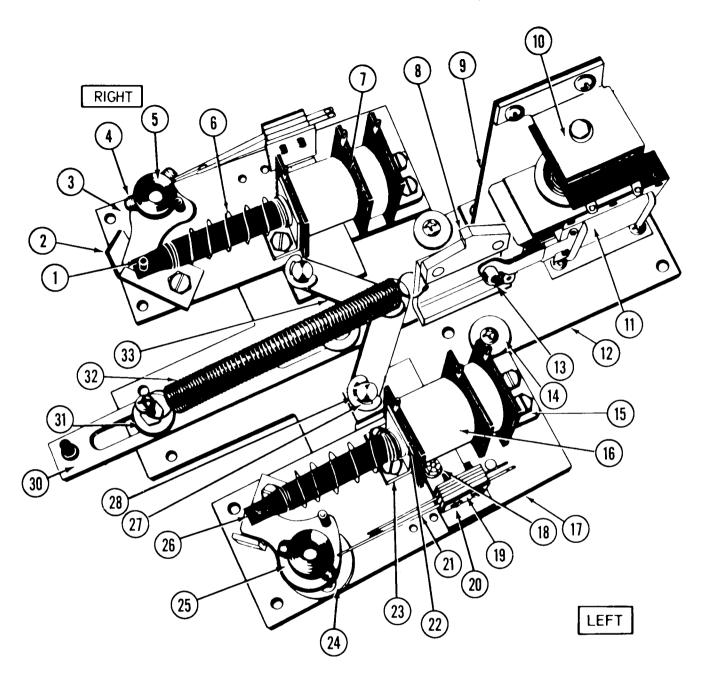


(1) Core Plug Assy A-613-67 SECURED TO MOUNTING BRACKET
SECURED TO MOUNTING BRACKET
BY 2 SCREW SFPP-00832-1106
(2) Coil AF-25500-1000
③ Coil Bracket P-108-53
4 Spring, Compression SP-200-185
(5) Plunger & Link Assy A-3714-1
(6) Spring Washer P-1158-6
(7) Bearing
SECURED TO MOUNTING BRACKET
BY 3 SCREW SFPP-00832-1106
8 Mounting Bracket P-6264-134

9)	Switch & Bracket Assy.	
_	SECURED TO MOUNTIN	NG BRACKET
	BY 2 SCREWSFPP	-00832-1106
	Left Flipper	AS-982-1043
	Bracket	P-126-718
	Switch	ASW-A20-23
	Switch Plate	P-137-5
	Switch Screw (2) MSSR	-00540-1107
	Right Flipper	AS-982-1044
	Same as AS-982-1043, ab	ove,
	except position of Brack	et reversed

10	Lever Arm Assy.
_	SECURED TO
	PLUNGER & LINK ASSY.
	BY RETAINING RING . P-6316-5
	Left Flipper A-3711-2
	Right Flipper A-3711-3
(11)	Set Screw
$\overline{}$	(2 used each Flipper) . M-1369
12	Flipper Stop P-6665-44
43	Washer P-801-590

FLIPPER-ZIPPER ASSY. PATENT NO. 2,642,290

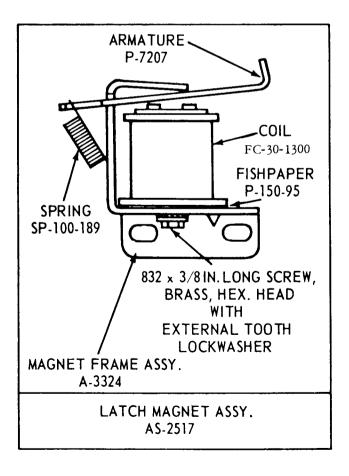


- (35) FLIPPER & PIN ASSY: See Game Listings, page 176.
- 36) FASTENERS: See page 180 at 36.
- (37) MISCELLANEOUS PARTS: See page 180 at 37.
- (38) SWITCH & BRACKET ASSY.: See Game Listings, page 176.

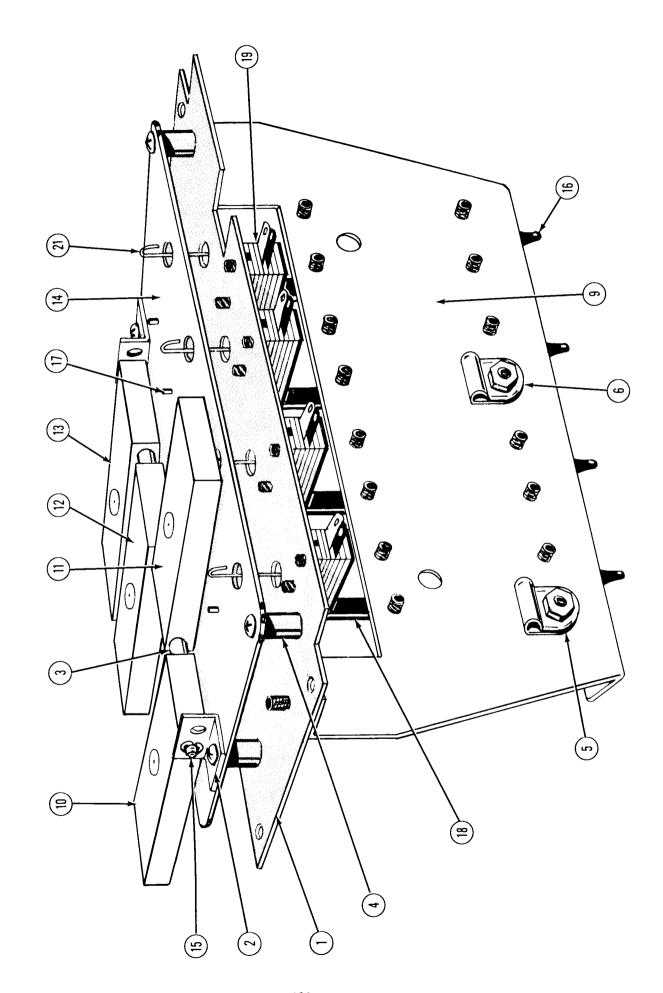
FLIPPER-ZIPPER INDEX

Circled numbers below correspond to circled numbers which indicate parts on page 179. Numbers in parentheses indicate quantity of each part used.

1 2 3	Roll Pin (2)	P-6256
4	Set Screw (4)	M-1369
<u>(5)</u>	Lever Arm Assy., Right (1)	
<u>6</u>	Spring, Compression (2)	SP-240
<u>(7)</u>	Guide Ring (not visible) (2)	C-342
(8)	Latch Bracket Assy. (1)	A-3112
9	Latch Magnet Bracket (1)	P-6665-53
<u>10</u>	Latch Magnet Assy. (1)	AS-2517
_	(See detailed sketch below.)	
11	Solenoid (1)	E-184-239
<u>12</u>	Base Plate (1)	P-6841
13	Following parts used at 13	
	Bushing (2)	S-231-712
	Cotter Pin, Steel (1)	1/16" Dia.x7/8"
	Roll Pin (1)	P-1637-10
	Tube, Zinc (2)	S-231-710
14	Washer (6)	P-801-107
<u>(15)</u>	Core Plug Assy. (2)	A-613-67



16 17	Coil (2)	
18 19 20 21	Elastic Stop Nut (2)	P-137-5
3	Switch Left	ASW-A20-12 P-1158-6 P-108-53 C-649 A-1889-8 S-496-167 P-6316-6 C-537-5 A-3088-2
3) 33 33	Bushing (2) Spring, Extension (1) Link (1)	SP-100-252
	Fasteners Order nuts, screws, washers by description with reference to (a) Moveable Flipper Unit, (b) Name of game, (c) Part fastener secures MISCELLANEOUS PARTS	name or
(37)	Not visible in drawing Fishpaper (Insulator) (2) 3-3/4 in. by 7/8 in.	P-150-85
	Shoulder Bushing (2) Length of shoulder: 1/16 in Large dia.: 1 in. Washer (Nylon)	
	5/8 in. outside dia. (2) 1 in. outside dia. (4)	



INDEX TO ILLUSTRATION, PAGE 181

		FLAPPER & PLUG ASSYS.	Target Switch Assy. (4)
	2271	Variations in part numbers	NOT SHOWN IN ILLUSTRATION
	Flip Unit Assy. AS-2707-2	refer to variations in printing,	ONE LOCATED IN FRONT OF
		not shown in illustration.	EACH FLAPPER
		Assys, are listed	EACH SECURED AS SWITCH
		from left to right	BUT WITHOUT FLAT PLATE
	Flip Unit Assy AS-2707-1	of illustration.	In AS-2707-1 A-3359-14
		In AS-2707-1	In AS-2707-2NOT USED
	Both Assys. are as illustrated	(10)	PARTS USED WITH
	with variations indicated below	(11)	TARGET SWITCH ASSYS.
		(12)	In AS-2707-1
	FASTENERS	(13)A-3771-8	Bumper Post C-119-25
	Order nuts, screws, washers	In AS-2707-2	Rubber Rings R-243
	by name or description	(10) A-3771-9	In AS-2707-2 NOT USED
	with reference to		
	(A) Name of game,	(12) A-3771-11	ILLUMINATION PARTS
	(B) Above Assy. No.	(13) A-3771-12	In AS:2707-1
	(C) Part fastener secures		Lamp (4) E-125-22
	((14) Panel Plate	Lamp Shield (4)M-1779
	(1)Base Plate	In AS-2707-1	Lamp Socket (4) E-120-33
	In AS-2707-1 P-1537	In AS-2707-2 P-1546-1	In AS-2707-2 NOT USED
	In AS-2707-2 P-1537-1		
		(15) Pin	20 Washer, PlainPw-005-12
	(2) Bearing Bracket P-1536	SECURED	ONE USED AT EACH END
1	Societies R	TO BEARING BRACKETS	OF PIN (ITEM 15)

SPRING......P-137-5 2 SCREW.....TTPP-00540-1112

(a)(b)

Coil Bracket (8) P-108-53

(80)

OF COIL MOUNTING BRACKET

ON BACK SIDE

OF COIL MOUNTING BRACKET

ON BACK SIDE NOT VISIBLE

Coil Mounting Bracket .. P-1538

6

FLAPPER & PLUG ASSYS.	Target Switch Assy. (4)
Variations in part numbers	NOT SHOWN IN ILLUSTRATION
refer to variations in printing,	ONE LOCATED IN FRONT OF
not shown in illustration.	EACH FLAPPER
Assys. are listed	EACH SECURED AS SWITCH
from left to right	BUT WITHOUT FLAT PLATE
of illustration.	In AS-2707-1 A-3359-14
In AS-2707-1	In AS-2707-2 NOT USED
(10) A-3771-5	PARTS USED WITH
(T) A-3771-6	TARGET SWITCH ASSYS.
(12)	In AS-2707-1
(13)	Bumper Post C-119-25
In AS-2707-2	Rubber Rings R-243
(10)	In AS-2707-2 NOT USED
(12)	ILLUMINATION PARTS
(13)	In AS-2707-1
) :	Lamp (4) E-125-22
(14) Panel Plate	Lamp Shield (4) M-1779
, , ,	

(2)	CC 30 CC OV (P) Your A water the A cylink (Wire Actuator Assy. (4). : AS-2000-22 Bracket	Wire M-1336-1
	Ę	Ý)	

GAME
9
NAME
AND
<u>9</u>
PART
SPECIFY
PART,
ORDERING
WHEN

Flapper & Plug Assys. .. S-231-809

3 which separate

Bushing

<u>ල</u>

from Base Plate S-231-808

4 which separate

4

Panel Plate Bushing

Clip (smaller) C-271-4

(2)

KICKBACK ASSYS. KING REX Kickback Assy. AS-2404-3 As illustrated 1 Plunger & Striker Assy. A-550-4 (2 Kicker Frame P-7378 3 Solenoid Bracket P-108-53 4 Screw (2) (Solenoid Bracket) LS-832-3-510 5 Plug Bumper R-231-11 6 Spring, Compression AP-200-171 Coil AK-25-1050 SPACE TIME TIME ZONE

NIP-IT

ROGO

Sling-Shot Kicker Assy. See page 188

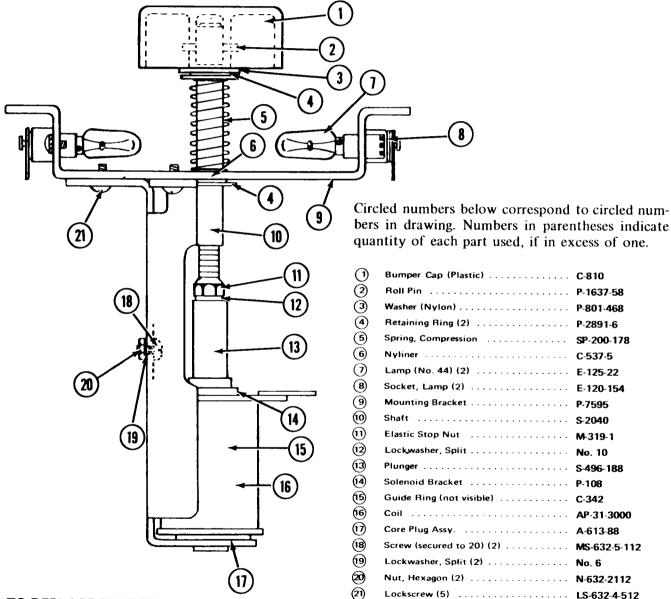
POST ASSY., DISAPPEARING AS-2553

(Play-More Post)

IMPORTANT

Assy. illustrated below was used in MARINER and earlier games*, with Play-More Post.

For Play-More Post used in LITTLE JOE and later games* see pages 185, 186.



TO REPLACE BUMPER CAP

Break off damaged Cap with pliers.

Press new Cap down over Roll Pin P-1637-58.

*See chronological list of games, pages 1, 2.

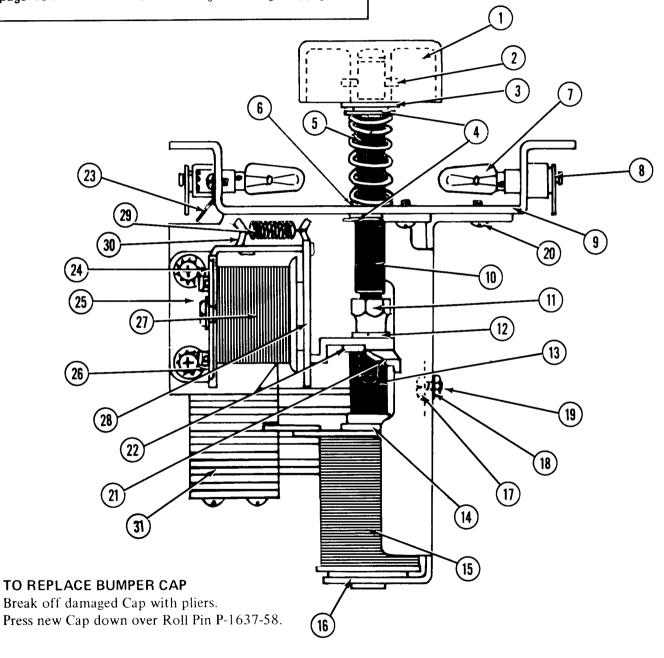
POST ASSYS., DISAPPEARING (Play-More Post)

IMPORTANT

Assy. illustrated below — with game to game variations described on page 186 — is used in LITTLE JOE and later games* with Play-More Post.

For Play-More Post used in MARINER and earlier games*
see page 184

*See chronological list of games, page 6.



--- INDEX TO ILLUSTRATION, PAGE 185

Circled numbers below correspond to circled numbers in drawing on page 185. Numbers in parentheses indicate quantity used, if in excess of one.

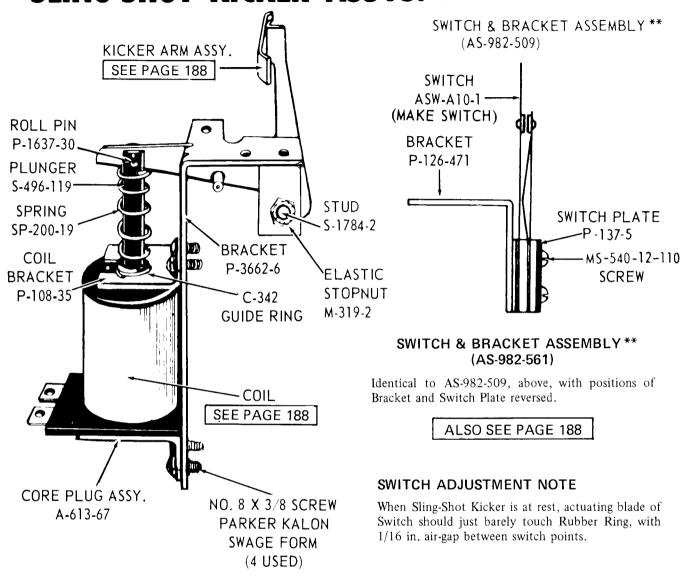
SEE VARIABLE PARTS AT RIGHT

	- 4- 4-	0.040
1	Bumper Cap (Plastic)	
2	Roll Pin	P-1637-58
3	Washer (Nylon)	P-801-468
4	Retaining Ring (2)	P-2891-6
(5)	Spring, Compression	SP-200-178
6	Nyliner	C-537-5
7	Lamp (No. 44) (2)	E-125-22
8	Socket, Lamp (2)	E-120-154
9	Mounting Bracket	P-7595
10	Shaft	S-2040
11	Elastic Stop Nut	M-319-1
12	Washer	PW-10-10
13	Plunger	S-496-194
14)	Solenoid Bracket	P-108
15)	Coil	AP-26-1200
16	Core Plug Assy	A-613-88
17	Screw (secured to 19) (2)	LS-632-5-112
18	Lockwasher, Split (2)	No. 6
19	Nut, Hexagon	N-632-2112
<u></u>	Lockscrew (7)	LS-632-4-512
21	Armature Latch	C-857
<u>3</u>	Washer	P-1972-290
<u>23</u>	Terminal	P-405-2
<u>•</u>	Latch Magnet Assy	AS-2517-8
<u>2</u> 5	Mounting Bracket	P-7782
0	SECURED TO MOUNTING BRACK	KET P-7595
	BY 2 LOCKSCREW	LS-632-4-512
26	Frame	P-7473
	SECURED TO MOUNTING BRACK	
	BY 2 LOCKSCREW	LS-632-4-512 P-801-561
27)	Coil	G-31-1800
•	SECURED TO FRAME P-7473	
	BY SCREW, BRASS,	N - 0 20 - 2/0 :
	HEXAGON HEAD AND 2 WASHER	No. 8-32 x 3/8 in. P-801-149
28)	Armature	P-7469-1
9	Spring, Extension	SP-199-28
39	Spring Retainer Bracket	P-7491
9	Epinia natama bidamati i i i i i i	

In In In In Above	PPEARING POST ASSY: LITTLE JOE
31)	Switch & Bracket Assy. IN AS-2553-4 (LITTLE JOE)AS-982-912
32	Bracket
33	Switch (listed from top to bottom) 1st
31)	IN AS-2553-5 (SPACE TIME)
33	Switch (listed from top to bottom) 1st ASW-A2-53 2nd ASW-A2-52 Switch Screw MS-540-14-110
3)	IN AS-2553-5 (MONTE CARLO) Same as in SPACE TIME, above
31)	IN AS-2553-3 (ODDS & EVENS)
33	Switch (listed from top to bottom) 1st ASW-A2-52 2nd, 3rd ASW-A2-53 4th ASW-A1-87 Switch Screw MS-540-20-110
31)	IN AS-2553-5 (TIME ZONE) Same as in SPACE TIME, above
3)	IN AS-2553-5 AMIGO Same as in SPACE TIME, above

REBOUND-SWITCH ASSYS.** SLING-SHOT KICKER ASSYS.

ALSO SEE PAGE 190



^{**}Used with Rebounds and Slingshots.

REBOUND-SWITCH ASSYS.* * SLING-SHOT KICKER ASSYS.

SKYROCKET

Rebound See Switch & Bracket Assy. below
Slingshot Kicker Coil Assy AS-2593-1
As described, page 190
Switch & Bracket Assy.
(7 used) AS-982-509
(1 used)
As shown, page 187
(2 used)
Same as AS-982-509,
above, excepting
Switch ASW-A110

FOUR MILLION B.C.

EXPRESSWAY

Rebound

See Switch & Bracket Assy. below
Slingshot Kicker Coil Assy.
(1 USED) AS-1566-22
As illustrated, page 187, with
Coil
Kicker Arm Assy A-1875-6
(2 USED) AS-2593-1
See page 190
Switch & Bracket Assy AS-982-509
As illustrated, page 187

SEA RAY MARINER

Rebound

See Switch & Bracket Assy, below
Slingshot Kicker Coil Assy.
(1 USED)
as detailed under EXPRESSWAY
(2 USED) AS-2593
See page 190
Switch & Bracket Assy.
(9 USED) AS-982-509
As illustrated, page 187
(2 USED) AS-982-561
As described, page 187

FIREBALL

Rebound See Switch & Bracket Assy, below
Slingshot Kicker Coil Assy AS-1566-24
Same as in FOUR MILLION B.C. Switch & Bracket Assy.
(8 used)
As illustrated, page 187 (5 used)AS-982-561 As described, page 187

EL TORO

Rebound
See Switch & Bracket Assy, below
Slingshot Kicker Coil Assy AS-2593
As illustrated, page 190
Switch & Bracket Assy.
(10 USED) AS-982-509
As illustrated, page 187

LITTLE JOE SPACE TIME

Same as in EL TORO with
Switch & Bracket Assy.
(12 used)
As illustrated page 187

MONTE CARLO

ODDS & EVENS

Same as in EL TORO with
Switch & Bracket Assy.
(8 used)AS-982-509
As illustrated, page 187
(1 used)
As described, page 187

TIME ZONE

Same as in LITTLE JOE

NIP-IT

HI-LO ACE

TWIN WIN

Same as HI-LO ACE, excepting
Switch & Bracket Assy.
(4 used) AS-982-509
(2 used) , AS-982-561
As shown, page 187

SKY KINGS

Same as HI-LO ACE, excepting
Switch & Bracket Assy.
(10 used) AS-982-509
As shown, page 187

AMIGO

Same as HI-LO ACE

DELTA QUEEN

Same as HI-LO ACE, excepting
Switch & Bracket Assy.
(9 used) ÀS-982-509
(2 used) AS-982-561
As shown, page 187

ROGO

Rebound

See Switch & Bracket Assy., below Slingshot Kicker Coil Assy.

> CONTINUED ON NEXT PAGE

^{**}Used with Rebounds and Slingshots.

REBOUND-SWITCH ASSYS.** SLING-SHOT KICKER ASSYS.

BON VOYAGE

through. FLICKER

Same as in HI-LO ACE

AIR ACES

Same as in SKY KINGS, plus Switch & Bracket Assy. (2)... AS-982-561 As described, page 187

KNOCKOUT

Same as HI-LO ACE, plus

Switch & Bracket Assy. (2) . AS-982-561

As described, page 187

WIZARD

Same as HI-LO ACE, except Switch & Bracket Assy.

(5 used) AS-982-509 As illustrated, page 187

HI-DEAL

Rebound

Switch & Bracket Assy. (4) . AS-982-509 As illustrated, page 187

Slingshot Kicker Coil Assy. . . AS-2593-2 See page 190

See page 190

D.C. COMPONENTS
Attached to underside of Playfield,
directly adjacent to Flippers,
purpose of D.C. components
is to convert power to operate
Slingshot Kickers and Thumper Bumpers
from Alternating Current
to Direct Current,
greatly increasing force of action.

D.C. Components are:

Bridge Rectifier

(small black box) E-602-2

Capacitor

Switch Bracket Assv.

 (2 per Kicker)
 AS-982-1051

 Bracket
 P-126-471

 Switch
 ASW-A10-40

 Switch Plate
 P-137-5

 Switch Screw (2)
 MSSR-00540-1108

BOW AND ARROW

Same as in HI-DEAL

FLIP FLOP

HOKUS POKUS

Same as in HI-DEAL, except

Rebound

Switch & Bracket Assy. (5) . AS-982-509

OLD CHICAGO

Same as in HI-DEAL, except

Rebound

Switch & Bracket Assy. (6) . AS-982-509

Slingshot Kicker NOT USED

CAPT. FANTASTIC

Same as in HI-DEAL, except Rebound

Switch & Bracket Assv. (3) . AS-982-509

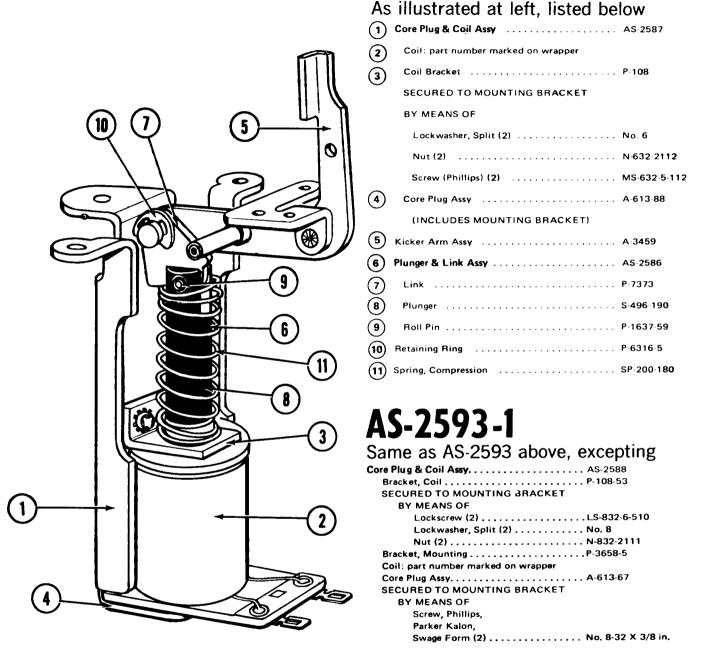
^{*}See chronological list of games, pages 1, 2.

^{**}Used with Rebounds and Slingshots.

SLING-SHOT KICKER & COIL ASSYS.

ALSO SEE PAGES 187-189

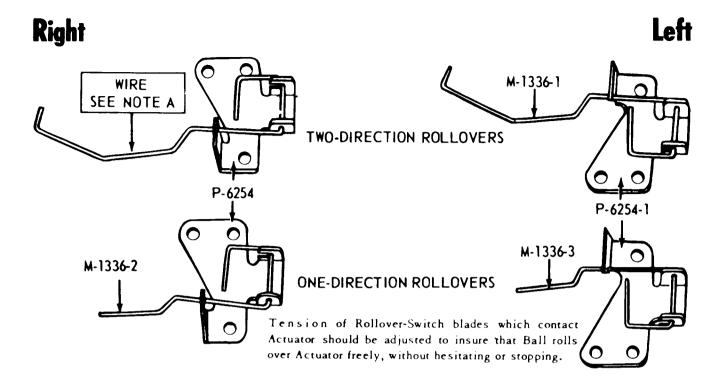




AS-2593-2

Same as AS-2593 above, excepting

ROLLOVERS

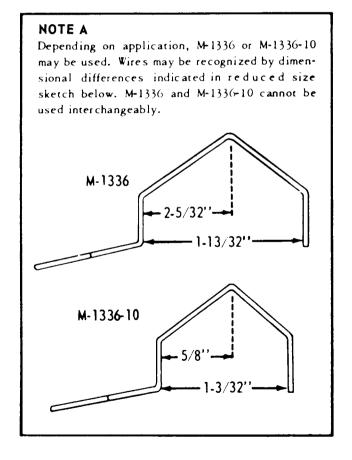


WIRES

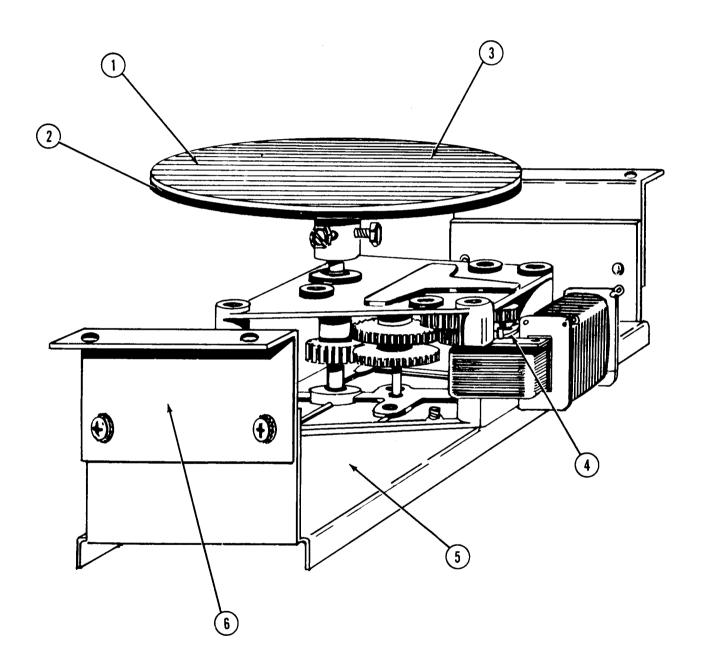
Double-check Playfield Charts, commencing page 124, for exact part numbers of Rollover Wires.

ROLLOVER BUTTONS

See Playfield Charts, Commencing page 124.



SPINNER ASSY. AS-2699 (FIREBALL)



INDEX TO ILLUSTRATION, PAGE 193

SECURED TO Motor Shaft by 2 Set Screws, Slotted. Hexagon Head M-1590 (2) Hub & Disc Assy A-3568 (3) SECURED TO Disc with rubber cement 4 Motor E-119-425 SECURED TO Motor Mounting Bracket by 4 Lockscrew LS-832-6-511 (5) Motor Mounting Bracket P-7807 6 Mounting Bracket (2 used) P-7801 SECURED TO Motor Mounting Bracket by 2 Lockscrew LS-832-4-511 and 2 Plain Washer PW-8-10

SPINNER ASSY. AS-2699-1 (TWIN WIN)

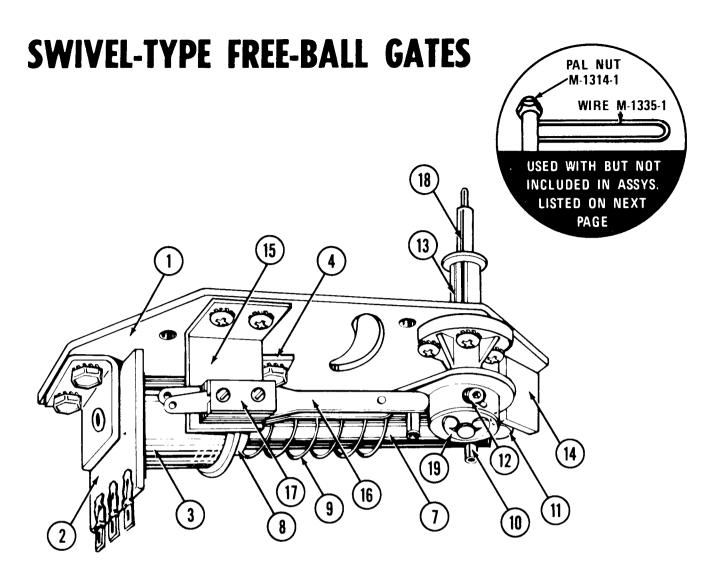
Same as AS-2699 , listed above, excepting

Mat & Disc Assy..... AS-2698-1

Same as AS-2698, above, excepting

 Rubber Mat
 R-226-14

 Plain Washers are
 PW-008-12



1	Base Plate	.P-3691-18	14)	Stop Bracket P-6256 SECURED BY Lockscrew (2 used) LS-832-5 Switch Bracket P-126-559 SECURED BY Screw (2 used) LS-632-3 Switch SEE PAG ORDER SWITCH SCREW BY NAME With reference to (a) Free Ball Gate, (b) Name of game, (c) Switch Switch Plate (Spring) P-137-5 Shaft S-907-5 Retaining Ring (2 used) P-6316-5	P-6256
2	Core Plug Assy	A-613-67			
_	Lockscrew (2 used)		(15)		P-126-559
3	Coil				LS-632-3-511
•	Coil Bracket		16		SEE PAGE 196
(1)	Plunger	S-496-167			
(B) (3)	Guide Ring (not visible) Spring, Compression				
10	Roll Pin	P-1637-1	(II)		D 107 F
(1)	Lever Arm Assy	. A-1889-8	(1)		
12	Set Screw (2 used)	M-1369	(18) (19)		
(13)	Bearing, Nylon	C-649	•		
	Screw (3 used)	LS-632-5-510			

SWIVEL-TYPE FREE-BALL GATES

SKYROCKET

Free Ball Gate Assy........AS-1587-75
As illustrated, page 195, with
Switch,
Break-Make.....ASW-A21
Make Before Break...ASW-A12-1

FOUR MILLION B.C.

SEA RAY

MARINER FIREBALL

Free Ball Gate Assy..... AS-1587-75 Same as in SKYROCKET

LITTLE JOE

NIP-IT

Free Ball Gate Assv AS-1587-74
As illustrated, page 195, with
Switch,

Break ASW-A20-8 Make ASW-A1-49

3-STEPS FREE-BALL ESCAPE ASSY.

AS-2300-2 in FOUR MILLION B.C.

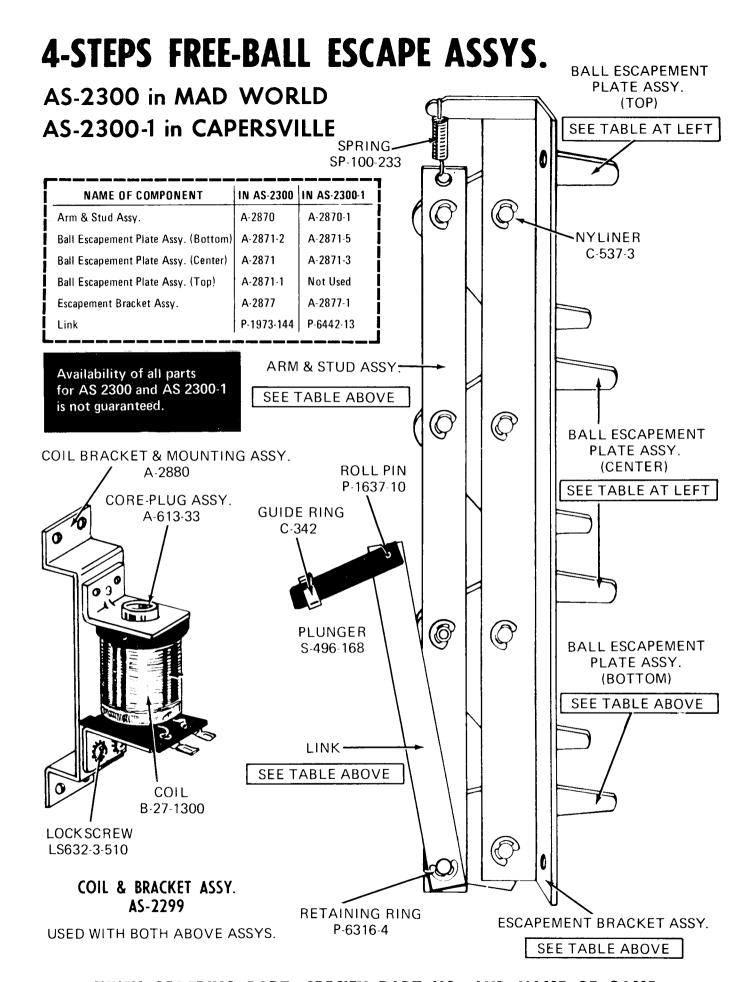
Similar to Assys, on opposite page with following parts:

Arm & Stud Assy, with Link

Arm & Stud Assy A-2870-2
Ball Escapement Plate Assy.,
Single Prong
Double Prong (2 used)
Escapement Bracket Assy A-2877-2
Guide Ring
Link
Nyliner (6 used) ,
Plunger
Retaining Ring (8 used) P-6316-4
Roll Pin P-1637-10
Spring, Extension
Washer (2 used)
At connection of

COIL & BRACKET ASSY. AS-2299

USED WITH ABOVE ASSY.



PLAYFIELD MISCELLANEOUS PARTS

Also see Playfield Charts, page 124

Bushing

Channel

See Miscellaneous Parts, below

Clip

Order by reference to

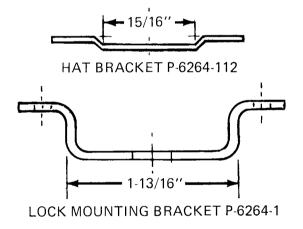
- (a) S-271-SERIES.
 - (b) Inside diameter

Fasteners:

Order nuts, screws, washers by name or description with reference to (a) name of game, (b) part fastener secures.

Guide

See Miscellaneous Parts, below



Miscellaneous Parts

Following types of parts may be ordered by name with reference to

- (a) Name of game,
- (b) Function of Part

Bracket

Bushing

Channel

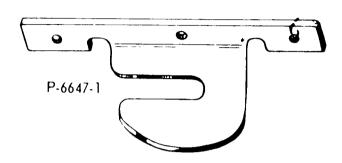
Guide

Pin

Plate

Spacer

Posts: illustrated on next page



Panel Lock (16½ in. long) P-6784-5

Pin

Plate

See Miscellaneous Parts, Column 1

Plate & Stud Assy.

Similar to reference sketch below



Playfield Panel Support See Support, Playfield Panel, page 200

> CONTINUED ON NEXT PAGE

*See List of Games, pages 1, 2

PLAYFIELD MISCELLANEOUS PARTS

Also see Playfield Charts, page 124



C-119-21 RED

C-119-25 WHITE



C-119-31 RED

C-119-35 WHITE



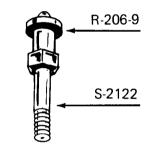
Eyelet (bra	ss) .	 	M-1	337	-13	3

Nut N-632-1111 Spring. SP-112-3 Washer P-801-86

SPRING

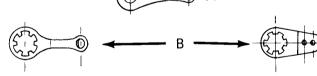
Shields, Light, Red 1/2 in. diameter

Soldering Terminal



MINI-POST ASSY. AS-2836





RAIL POST CAP C-908



RAIL POST C-907

ABOVE 2 PARTS HELD TOGETHER AND SECURED TO PANEL **BY SCREW** MSSZ-00832-1128

Spacer

See Miscellaneous Parts, page 199 Support, Playfield Panel

2 USED, FRONT END OF PANEL

WIZARD, earlier games* P-1455 HI-DEAL, later games* P-1455-1

^{*}See List of Games, pages 1, 2

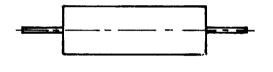
FUSES, LAMPS, LAMP SOCKETS: AND ELECTRONIC PARTS

FUSES, LAMPS, LAMP SOCKETS AND ELECTRONIC PARTS

Fuse

Bridge Rectifier E-602-2
200 volts, 30 amperes
Used with Capacitor,
under side of Playfield Panel
to convert current
to Slingshot Kickers
and Thumper Bumpers
from A.C. to D.C.
See sketch below

1 MFD, 200 volts See note under Bridge Rectifier and sketch below

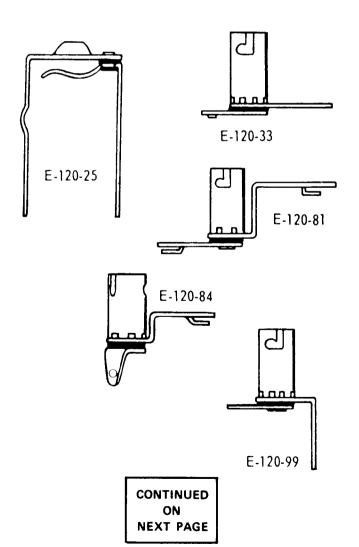


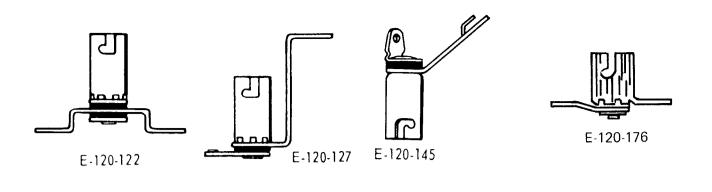
Diode E-587-16

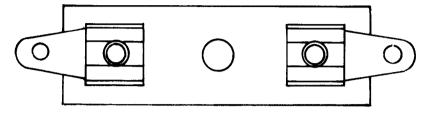
1 ampere at 1000 reverse voltage Shown straight in sketch below, normally attached in loop to terminal of Coil, Coil & Bracket Assy., Thumper Bumper CAUTION: if replaced, striped end of Diode must be in same position relative to Coil

as original Diode.

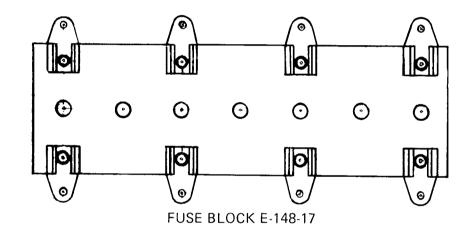




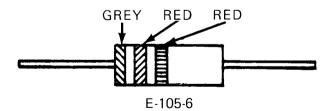


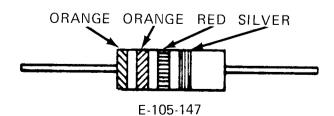


FUSE BLOCK E-148

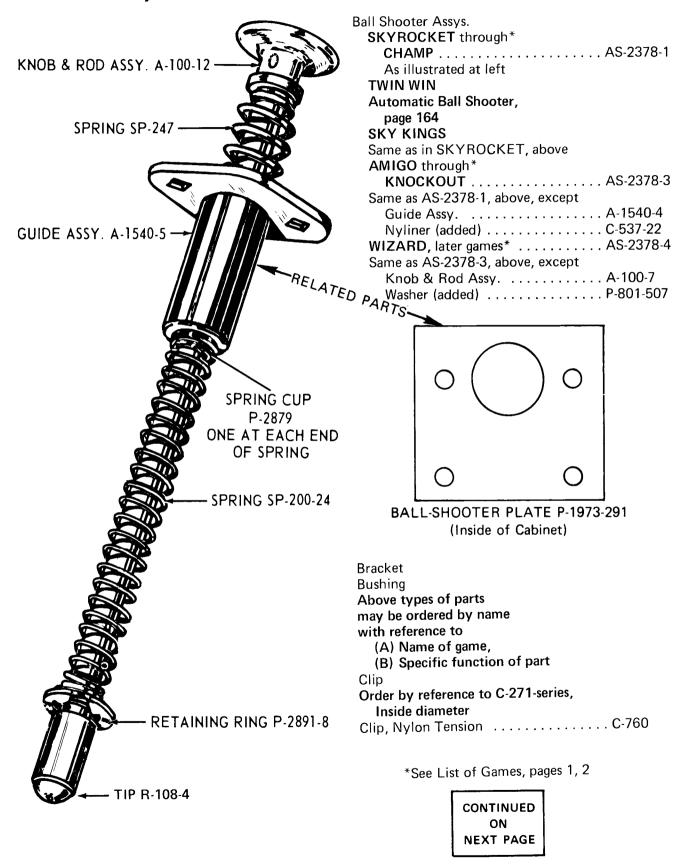


RESISTOR: SEE OVERSIZE VIEWS BELOW





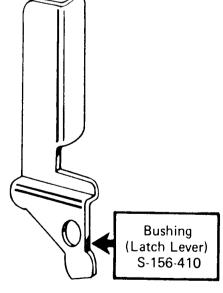
Front Cabinet, Assembled



Front Cabinet, Assembled

FASTENERS Order fasteners (nuts, screws, washers, etc.) by name or description with reference to (a) part which fastener secures, (b) name of game
Front Door Trim SKYROCKET through* MARINER Left P-5940-20 Right P-5940-19 Top or Bottom P-5940-21 FIREBALL, later games* Left P-5940-29 Right P-5940-31 Top or Bottom P-5940-30
GLASS FRAME, PARTS RELATED TO Front Rail Lock Assy. SKYROCKET through* TWIN WIN AS-2313-5 Bushing, Longer (3 used)
SKY KINGS, later games* AS-2313-7 Same as AS-2313-5, above, except Front Rail Bracket
Glass Frame Assy. SKYROCKET through* TIME ZONE AS-2442 Channel 19-3/4 in. long (2 used)
Inside A-2737-8 Outside (Top) A-3080 Side,
Left

GLASS FRAME, PARTS RELATED TO CONTINUED FROM COLUMN 1 NIP-IT
Same as AS-2442, column one, except Moulding Assy., Side, Right
HI-LO ACE through* TWIN WIN Same as in SKYROCKET, column one
SKY KINGS, later games* (NO ASSY. NO.) Channel (2 used)
Side Left (through WIZARD*) P-921-73 Right (through WIZARD*) P-921-72 Left (HI-DEAL, later games*) P-921-75 Right (HI-DEAL, later games*) P-921-74 Glass Trim, Back



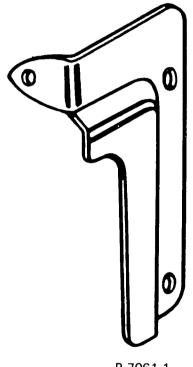
P-6363 ILLUSTRATED IN REDUCED SIZE

^{*}See List of Games, pages 1, 2

Front Cabinet, Assembled

GLASS FRAME, PARTS RELATED TO (CONTINUED FROM PAGE 209) Pivot Pin (Glass Frame Support) SKYROCKET through* TWIN WIN S-468-21 SKY KINGS, later games*
Ratchet Stud SKYROCKET through* TWIN WIN Used with Shields M-330-8 SKY KINGS, later games* Used with Side Mouldings M-330-8
Shield, Glass Frame SKYROCKET through* TWIN WIN Left

SKY KINGS, later games* NOT USED



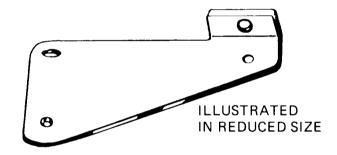
	P-7061

Support, Glass Frame

SKYROCKET through* TWIN WIN

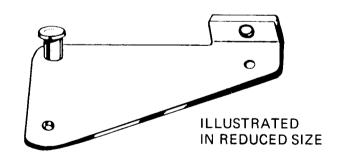
MISCELLANEOUS PARTS

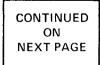
Corner Bracket SKYROCKET through* TWIN WIN P-6362-3 SKY KINGS, later games* NOT USED
Leg Bolt Armor P-3914
Lock Cam Bracket SKYROCKET through* EL TORO P-4423-2 LITTLE JOE, later games* P-4000-2
Lock Plate (Coin Box) P-3045-2 Panel Guide Lock Illustrated directly below
SKYROCKET through* TWIN WIN P-6646-2
SKY KINGS, later games*



Panel Guide Lock Assy.

SKYROCKET through* TWIN WIN





*See List of Games, pages 1, 2.

Front Cabinet, Assembled Front Door

MISCELLANEOUS PARTS	ALSO SEE PAGES 11-14
(CONTINUED FROM PAGE 210)	ALSO SEE
Pin	ANTI-TILT COMPONENTS
Plate	PAGES 116-119
Rubber Parts	CIRCUIT CONTROL COMPONENTS,
Stud	PAGES 22-109
Above types of parts	COIN HANDLING COMPONENTS,
may be ordered by description	PAGES 4-21
with reference to	FUSES, ETC., PAGES 202-206
(A) Name of game,	Clip
(B) Exact function of part	Order by reference to
Trim Front Door	(A) C-271-series,
Trim, Front Door	(B) Inside diameter
See Front Door Trim,	(b) mode diameter
page 209	Door
	SKYROCKET through* MARINER

Front Cabinet, Unassembled

Lrame (whimae linaccomplos	2001 (11014 0111))
Front Cabinet, Unassemblea	Single Chute
Ball	Double Chute
Play, 1-1/16 in M-168-26	Triple Chute
Tilt	Door Cover
SKYROCKET through* SEA RAY	Single Chute
1-1/16 in	Double Chute
MARINER, later games*	Triple Chute
15/16 in M-168-50	FIREBALL, later games*
10/10 m	Door Assy
Coin Box Compnents	Door Back Plate P-7592
SKYROCKET through* MARINER	
Coin Box	FASTENERS
Coin Box Cover	Order nuts, screws, washers
Coin Box Divider P-6074-82	by name or description
FIREBALL, later games*	with reference to
Coin Box A-2790-51	(A) Name of game,
Coin Box Cover	(B) Part fastener secures
Coin Tray	Himme Accus (Duran)
2-11/16 in. wide M-1579	Hinge Assy. (Door)
3-7/8 in. wide	SKYROCKET through* MARINER A-274-79
6-7/8 in. wide M-1579-2	MARINER, later games*
Leg	Lock and Keys M-281-22
SKYROCKET through* TWIN WIN P-4052-5	Lock Cam
SKY KINGS, later games*	2001. 0411.
or i kingo, later games 1 -1032-0	
Leg Adjuster M-163-4	
Leg Bolt	

CONTINUED ON **NEXT PAGE**

Door (word only)

*See List of Games, pages 1, 2

Front Door

(CONTINUED FROM PAGE 211)
Lock Mounting
SKYROCKET through* MARINER
Lock Plate P-3473-2
FIREBALL, later games*
Lock Spacer P-6264-86
Plate
Spacer
Above types of parts
may be ordered by name
with reference to
(A) Name of game,
(B) Exact function of part

Mounting Board

ALSO SEE
ANTI-TILT COMPONENTS,
PAGES 116-119
CIRCUIT CONTROL COMPONENTS,
PAGES 22-109
COIN HANDLING COMPONENTS
PAGES 4-21
COUNTING COMPONENTS
PAGES 110-115
FUSES, ETC., PAGES 202-206 SOUND COMPONENTS,
PAGES 120-123
FAGES 120-125
Bracket
Clamp
See MISCELLANEOUS PARTS below
Clip Order by reference to (A) C-271-series, (B) Inside diameter
Connector
See MISCELLANEOUS PARTS below
MISCELLANEOUS PARTS Following types of parts
may be ordered by reference to
(A) Name of game
(B) Exact function of part
Bracket
Clamp
Connector
Spacer
Terminal
Spacer

Terminal

See MISCELLANEOUS PARTS above

Toggle Switch E-108-28

BACK CABINET

BACK CABINET

ALSO SEE,	BACKGLASS RETAINER
CIRCUIT CONTROL COMPONENTS,	Multiple Player Games
PAGES 22 - 109	GALAHAD
COUNTING COMPONENTS,	through* FIRECRACKER
PAGES 110 - 115	BOTTOM P-6242-3
SOUND COMPONENTS,	SIDES P-6242-19
PAGES 120 - 123	TOP P-6242-4
	SKYROCKET
BACK DOOR	BOTTOMP-6242-6
Multiple Player Games	SIDES
SKYROCKET P-6230-8	TOP P-6242-7
FOUR MILLION B.C.	FOUR MILLION B.C.
through* TWIN WIN P-6230-9	through* LITTLE JOE
AMIGO, later games* P-6230-10	BOTTOMP-6242-3
Single Player Games	SIDES P-6242-19
EXPRESSWAY	TOP P-6242-4
through* HI-LO ACE P-6230-8	SPACE TIME
SKY KINGS, later games* . P-6230-11	through* TWIN WIN
	BOTTOM**
BACK DOOR RETAINING BRACKET	AMIGO, later games*
Multiple Player Games	BOTTOM**P-6242-71
•	Single Player Games
SKYROCKET P-6629-27	EXPRESSWAY
FOUR MILLION B.C. through* TWIN WIN P6629-26	through* EL TORO
-	BOTTOM
AMIGO, later games* P-6229-98	SIDES P-6242-19
Single Player Games	TOP P-6242-7
EXPRESSWAY	ODDS & EVENS,
through* HI-LO ACE P-6629-27	HI-LO ACE
SKY KINGS, later games* . P-6629-101	BOTTOM**
	SKY KINGS, later games*
BACKGLASS	BOTTOM**P-6242-72
Order by name of game	**See BACKGLASS CHANNEL,
	column 1, this page.
BACKGLASS CHANNEL	
Multiple and Single Player Games	BACKGLASS RETAINER LATCH
SIDES	SKYROCKET
SPACE TIME	through* TWIN WIN P-6243-7
through* TWIN WIN M-1624-3	SKY KINGS, later games* P-6243-9
SKY KINGS, later games* M-1624-5	On the same of the
Multiple Player Games	DACK LIB DDACKET
TOP	BACK-UP BRACKET
SPACE TIME	SKYROCKET through* SEA RAY P-6816-1
through* TWIN WIN M-1624-2	•
AMIGO, later games* M-1624-4	MARINER P-6816-2
Single Player Games	FIREBALL P-6816-1
TOP	EL TORO, later games* P-6816-2
ODDS & EVENS,	FASTENERS
HI-LO ACE M-1624-1	Order nuts, screws, washer
SKY KINGS, later games* M-1624-6	by name or description
SKT KINGS, later games WI-1024-0	with reference to
	(A) Name of game,
	(B) Part fastener secures
	INSERT RETAINING BRACKET P-6629-25
	INSERT SUPPORT BRACKET P-6665-283